HEALTH TECHNOLOGY ASSESSMENT

VOLUME 23 ISSUE 3 JANUARY 2019 ISSN 1366-5278

Extended-release naltrexone versus standard oral naltrexone versus placebo for opioid use disorder: the NEAT three-arm RCT

John Strang, Michael Kelleher, Soraya Mayet, Ed Day, Jennifer Hellier, Sarah Byford, Caroline Murphy, Blair McLennan, James Shearer, Elizabeth Ryan and John Marsden



Extended-release naltrexone versus standard oral naltrexone versus placebo for opioid use disorder: the NEAT three-arm RCT

John Strang,¹* Michael Kelleher,² Soraya Mayet,³ Ed Day,¹ Jennifer Hellier,⁴ Sarah Byford,⁵ Caroline Murphy,⁶ Blair McLennan,⁶ James Shearer,⁵ Elizabeth Ryan⁴ and John Marsden¹

¹National Addiction Centre, Institute of Psychiatry, Psychology & Neuroscience, King's College London, London, UK

²South London and Maudsley NHS Foundation Trust, Lambeth Addictions Consortium, London, UK

³Specialist Care Group (Addictions), Humber NHS Foundation Trust, Wolverhampton, UK

⁴Biostatistics and Health Informatics Department, Institute of Psychiatry, Psychology & Neuroscience, King's College London, London, UK

⁵King's Health Economics, Institute of Psychiatry, Psychology & Neuroscience, King's College London, London, UK

⁶King's Clinical Trials Unit, King's College London, London, UK

*Corresponding author

Declared competing interests of authors: John Strang reports grants and others from Martindale Pharma, grants and others from Mundipharma, and grants and others from Braeburn Pharma, outside the submitted work. In addition, John Strang has a Euro-Celtique patent issued, and a King's College London patent pending. Michael Kelleher reports grants from the National Institute for Health Research (NIHR) during the conduct of the study, others from South London and Maudsley NHS Foundation Trust, Public Health England, Braeburn Pharma and Reckitt Benckiser, personal fees from Mundipharma and non-financial support from Cephaid, outside the submitted work. Sarah Byford reports grants from NIHR Health Technology Assessment programme during the conduct of the study. John Marsden reports investigator-led, educational grant funding from Indivior (administered by Action-on-Addiction) for a study of personalised psychosocial intervention for non-response to opioid agonist treatment. He declares consultancy for the US National Institute on Drug Abuse Centre for Clinical Trials Network. In the past 3 years, he received honoraria from Merck Serono (2015; clinical oncology training), Martindale (2017; expert meeting on opioid use disorder), and Indivior (via PCM Scientific) as co-chairperson (2015, 2016) and chairperson (2017) for the conference on Improving Outcomes in Treatment of Opioid Dependence.

Published January 2019 DOI: 10.3310/hta23030

This report should be referenced as follows:

Strang J, Kelleher M, Mayet S, Day E, Hellier J, Byford S, *et al.* Extended-release naltrexone versus standard oral naltrexone versus placebo for opioid use disorder: the NEAT three-arm RCT. *Health Technol Assess* 2019;**23**(3).

Health Technology Assessment is indexed and abstracted in Index Medicus/MEDLINE, Excerpta Medica/EMBASE, Science Citation Index Expanded (SciSearch®) and Current Contents®/ Clinical Medicine.

Health Technology Assessment

ISSN 1366-5278 (Print)

ISSN 2046-4924 (Online)

Impact factor: 4.513

Health Technology Assessment is indexed in MEDLINE, CINAHL, EMBASE, The Cochrane Library and the Clarivate Analytics Science Citation Index.

This journal is a member of and subscribes to the principles of the Committee on Publication Ethics (COPE) (www.publicationethics.org/).

Editorial contact: journals.library@nihr.ac.uk

The full HTA archive is freely available to view online at www.journalslibrary.nihr.ac.uk/hta. Print-on-demand copies can be purchased from the report pages of the NIHR Journals Library website: www.journalslibrary.nihr.ac.uk

Criteria for inclusion in the Health Technology Assessment journal

Reports are published in *Health Technology Assessment* (HTA) if (1) they have resulted from work for the HTA programme, and (2) they are of a sufficiently high scientific quality as assessed by the reviewers and editors.

Reviews in *Health Technology Assessment* are termed 'systematic' when the account of the search appraisal and synthesis methods (to minimise biases and random errors) would, in theory, permit the replication of the review by others.

HTA programme

The HTA programme, part of the National Institute for Health Research (NIHR), was set up in 1993. It produces high-quality research information on the effectiveness, costs and broader impact of health technologies for those who use, manage and provide care in the NHS. 'Health technologies' are broadly defined as all interventions used to promote health, prevent and treat disease, and improve rehabilitation and long-term care.

The journal is indexed in NHS Evidence via its abstracts included in MEDLINE and its Technology Assessment Reports inform National Institute for Health and Care Excellence (NICE) guidance. HTA research is also an important source of evidence for National Screening Committee (NSC) policy decisions.

For more information about the HTA programme please visit the website: http://www.nets.nihr.ac.uk/programmes/hta

This report

The research reported in this issue of the journal was funded by the HTA programme as project number 10/46/01. The contractual start date was in September 2014. The draft report began editorial review in October 2017 and was accepted for publication in May 2018. The authors have been wholly responsible for all data collection, analysis and interpretation, and for writing up their work. The HTA editors and publisher have tried to ensure the accuracy of the authors' report and would like to thank the reviewers for their constructive comments on the draft document. However, they do not accept liability for damages or losses arising from material published in this report.

This report presents independent research funded by the National Institute for Health Research (NIHR). The views and opinions expressed by authors in this publication are those of the authors and do not necessarily reflect those of the NHS, the NIHR, NETSCC, the PHR programme or the Department of Health and Social Care. If there are verbatim quotations included in this publication the views and opinions expressed by the interviewees are those of the interviewees and do not necessarily reflect those of the authors, those of the NHS, the NIHR, NETSCC, the PHR programme or the Department of Health and Social Care.

© Queen's Printer and Controller of HMSO 2019. This work was produced by Strang *et al.* under the terms of a commissioning contract issued by the Secretary of State for Health and Social Care. This issue may be freely reproduced for the purposes of private research and study and extracts (or indeed, the full report) may be included in professional journals provided that suitable acknowledgement is made and the reproduction is not associated with any form of advertising. Applications for commercial reproduction should be addressed to: NIHR Journals Library, National Institute for Health Research, Evaluation, Trials and Studies Coordinating Centre, Alpha House, University of Southampton Science Park, Southampton SO16 7NS, UK.

Published by the NIHR Journals Library (www.journalslibrary.nihr.ac.uk), produced by Prepress Projects Ltd, Perth, Scotland (www.prepress-projects.co.uk).

NIHR Journals Library Editor-in-Chief

Professor Ken Stein Chair of HTA and EME Editorial Board and Professor of Public Health, University of Exeter Medical School, UK

NIHR Journals Library Editors

Professor Ken Stein Chair of HTA and EME Editorial Board and Professor of Public Health, University of Exeter Medical School, UK

Professor Andrée Le May Chair of NIHR Journals Library Editorial Group (HS&DR, PGfAR, PHR journals)

Professor Matthias Beck Professor of Management, Cork University Business School, Department of Management and Marketing, University College Cork, Ireland

Dr Tessa Crilly Director, Crystal Blue Consulting Ltd, UK

Dr Eugenia Cronin Senior Scientific Advisor, Wessex Institute, UK

Dr Peter Davidson Consultant Advisor, Wessex Institute, University of Southampton, UK

Ms Tara Lamont Scientific Advisor, NETSCC, UK

Dr Catriona McDaid Senior Research Fellow, York Trials Unit, Department of Health Sciences, University of York, UK

Professor William McGuire Professor of Child Health, Hull York Medical School, University of York, UK

Professor Geoffrey Meads Professor of Wellbeing Research, University of Winchester, UK

Professor John Norrie Chair in Medical Statistics, University of Edinburgh, UK

Professor John Powell Consultant Clinical Adviser, National Institute for Health and Care Excellence (NICE), UK

Professor James Raftery Professor of Health Technology Assessment, Wessex Institute, Faculty of Medicine, University of Southampton, UK

Dr Rob Riemsma Reviews Manager, Kleijnen Systematic Reviews Ltd, UK

Professor Helen Roberts Professor of Child Health Research, UCL Great Ormond Street Institute of Child Health, UK

Professor Jonathan Ross Professor of Sexual Health and HIV, University Hospital Birmingham, UK

Professor Helen Snooks Professor of Health Services Research, Institute of Life Science, College of Medicine, Swansea University, UK

Professor Jim Thornton Professor of Obstetrics and Gynaecology, Faculty of Medicine and Health Sciences, University of Nottingham, UK

Professor Martin Underwood Warwick Clinical Trials Unit, Warwick Medical School, University of Warwick, UK

Please visit the website for a list of editors: www.journalslibrary.nihr.ac.uk/about/editors

Editorial contact: journals.library@nihr.ac.uk

Abstract

Extended-release naltrexone versus standard oral naltrexone versus placebo for opioid use disorder: the NEAT three-arm RCT

John Strang,¹* Michael Kelleher,² Soraya Mayet,³ Ed Day,¹ Jennifer Hellier,⁴ Sarah Byford,⁵ Caroline Murphy,⁶ Blair McLennan,⁶ James Shearer,⁵ Elizabeth Ryan⁴ and John Marsden¹

 ¹National Addiction Centre, Institute of Psychiatry, Psychology & Neuroscience, King's College London, London, UK
 ²South London and Maudsley NHS Foundation Trust, Lambeth Addictions Consortium, London, UK
 ³Specialist Care Group (Addictions), Humber NHS Foundation Trust, Wolverhampton, UK
 ⁴Biostatistics and Health Informatics Department, Institute of Psychiatry, Psychology & Neuroscience, King's College London, London, UK
 ⁵King's Health Economics, Institute of Psychiatry, Psychology & Neuroscience, King's College London, London, UK

⁶King's Clinical Trials Unit, King's College London, London, UK

*Corresponding author john.strang@kcl.ac.uk

Background: People recovering from heroin addiction need better treatments than are currently offered. The chronic relapsing nature of drug dependence means that helping a patient to achieve abstinence is often difficult. Naltrexone blocks the effects of ingested heroin; however, evidence is conflicting regarding the best delivery method.

Objectives: The primary purpose of the trial was to evaluate the clinical effectiveness and cost-effectiveness of extended-release naltrexone versus standard oral naltrexone versus relapse prevention therapy without medication for opioid use disorder (OUD).

Design: This was a 3-year, definitive, three-centre, three-arm, parallel group, placebo-controlled, double-blind, double-dummy, randomised controlled trial.

Setting: Two specialist NHS outpatient addiction clinics: one in London and one in Birmingham.

Participants: Planned study sample – 300 adult patients with OUD who had completed detoxification.

Interventions: One iGen/Atral-Cipan Extended Release Naltrexone device (iGen/Atral-Cipan, Castanheira do Ribatejo, Portugal) (765 mg naltrexone or placebo) at day 0 of study week 1. Three weekly directly observed active or placebo oral naltrexone tablets (2 × 50 mg, Monday and Wednesday; 3 × 50 mg, Friday) at day 0 of study week 1 (for 4 weeks) and then an 8-week regimen of patient-administered dosing at the same dosing level.

Main outcome measure: The primary outcome measure was the proportion of heroin-negative urine drug screen (UDS) results at the end of the 12-week post-randomisation time point.

[©] Queen's Printer and Controller of HMSO 2019. This work was produced by Strang *et al.* under the terms of a commissioning contract issued by the Secretary of State for Health and Social Care. This issue may be freely reproduced for the purposes of private research and study and extracts (or indeed, the full report) may be included in professional journals provided that suitable acknowledgement is made and the reproduction is not associated with any form of advertising. Applications for commercial reproduction should be addressed to: NIHR Journals Library, National Institute for Health Research, Evaluation, Trials and Studies Coordinating Centre, Alpha House, University of Southampton Science Park, Southampton SO16 7NS, UK.

Results: Six patients were recruited and randomised to receive study interventions. Two patients had no positive UDS samples for heroin during the 12-week treatment period, one patient had only one positive UDS sample and the remaining patients had two, six and eight positive UDS results for heroin. All patients had at least one missed clinic visit (range 1–14).

Conclusions: Considerable problems were encountered with (1) the stipulated requirement of a validated 'detoxified' status prior to the initiation of the study naltrexone, (2) the requirement for a consent coolingoff period and (3) delays awaiting the surgical implant procedure. Major upheaval to the organisation and delivery of NHS community treatment services across England led to extremely poor levels of actual entry of patients into the trial. Research-vital clinical and procedural requirements were, therefore, more challenging to implement. The potential therapeutic value of the opioid antagonist naltrexone still needs clear investigation, including comparison of the established oral form with the new ultra-long-acting depot implant formulations (for which no licensed products exist in Europe). Despite the small number of study participants, some tentative conclusions can be reached, relevant to potential future work. The blinding of the active/placebo medications appeared to be good. Self-report was not sufficient to detect instances of heroin use. Self-report plus UDS information provided a fuller picture. Instances of lapsed heroin use were not necessarily followed by full relapse, and future work should consider the lapse-relapse relationship. The prison release setting also warrants special consideration. In future, investigators should consider seeking ethics approval for studies in which clinical procedures to accelerate the treatment process are permitted, even if outside orthodox clinical practice, if they address a clinical need at the time of challenge and clinical risk. In addition, it may be appropriate to seek exemption from the ordinary requirement of a cooling-off period after securing consent because it is often essential to initiate treatment promptly.

Trial registration: Current Controlled Trials ISRCTN95809946.

Funding: This project was funded by the National Institute for Health Research (NIHR) Health Technology Assessment programme and will be published in full in *Health Technology Assessment*; Vol. 23, No. 3. See the NIHR Journals Library website for further project information.

Contents

List of tables	xiii
List of figures	xv
List of boxes	xvii
List of abbreviations	xix
Plain English summary	ххі
Scientific summary	xxiii
Chapter 1 Introduction	1
Trial summary	1
Background and rationale	1
Chapter 2 Methods	5
Trial design	5
Research governance	5
Management of the trial	7
Design and development of the protocol	7
Amendments to the trial protocol	7
Support costs	9
Patient and public involvement	9
Site initiation	9
Investigator site file	9
Site management	9
Site monitoring visits	9
Inclusion criteria Exclusion criteria	10
Screening and recruitment	10 11
Informed consent	11
Randomisation and allocation procedure	12
Screening log	12
Treatment groups	12
Dosing regimen	13
Case management	13
Reinforcement protocol	14
Outcome measures	14
Primary outcome measure	14
Secondary outcome measures (for primary outcome paper)	14
Safety monitoring	15
Randomisation	15
Baseline	16
Intervention period	16
Follow-up	16
Data management	17

Estimated required sample size 17 Data analysis plan 18 Analysis principles 18 Data description 18 Planned analysis of secondary outcome 18 Planned analysis performed 20 Economic evaluation 21 Chapter 3 Problems 23 Acquisition of the ultra-long-acting naltrexone implant/depot injection and naltrexone 23 Difficulty of sourcing naltrexone implant as two established companies already 20 producing licensed product could not accommodate study requirements 23 Difficulties finding a manufacturer 23 Difficulties finding a manufacturer 24 Retendering led to the loss of the Darlington site 24 Retendering led to the loss of the Darlington site 24 Retendering led to the Birmingham site having to move to a smaller catchment area 24 New third-sector providers were unable to engage in research 25 Protracted contract negotiation with bot general practitioner surgery's delayed 25 Protracted contract negotiation with bot general practitioner surgery's delayed 25 Delays in the time it took to train the general practitioners also led to delayed 26	Sample size Power calculation	17 17																																																																																																			
Analysis principles 18 Data description 18 Planned analysis of secondary outcome 18 Planned analysis of secondary outcomes 18 Data analysis performed 20 Economic evaluation 21 Chapter 3 Problems 23 Acquisition of the ultra-long-acting naltrexone implant/depot injection and naltrexone 23 Difficulty of sourcing naltrexone implant as two established companies already 23 Difficulties finding a manufacturer 24 Retendering led to the loss of the Darlington site 24 Retendering led to the loss of the Darlington site 24 Retendering led to the Birmingham site having to move to a smaller catchment area 24 New third-sector providers were unable to engage in research 25 Protracted contract negotiation with both general practitioner surgery's delayed 25 recruitment start date at the Birmingham site 26 Lack of referrals led to decreased referrals to the study 26 No pre-existing referral pathway for the patient group hur	Estimated required sample size	17																																																																																																			
Data description18Planned analysis of primary outcome18Planned analysis of primary outcomes18Data analysis performed20Economic evaluation21Chapter 3 Problems23Acquisition of the ultra-long-acting naltrexone implant/depot injection and naltrexone23Difficulty of sourcing naltrexone implant as two established companies already producing licensed product could not accommodate study requirements23Difficulties with the scheduled supply of the oral naltrexone tablets23Change in environment owing to retendering of trusts to third-sector providers24Retendering led to the loss of the Darlington site24Retendering led to the Birmingham site having to move to a smaller catchment area New third-sector providers were unable to engage in research25General practitioner implant insertion training, contract negotiation and approval Protracted contract negotiation with both general practitioner surgery's delayed recruitment start date at the Birmingham site25Miscommunication with the local Birmingham Research and Development office led to the necessary approvals being late25Delays in the time it took to train the general practitioners also led to delayed recruitment start date at the Birmingham site26Lack of referrals led to decreased referrals to the study26No pre-existing referral pathway for the patient group hurt the study26No pre-existing referral pathway for the patient group hurt the study26No pre-existing referral pathway for the patient group hurt the study26Ne wated to join the	Data analysis plan	18																																																																																																			
Planned analysis of primary outcome18Planned analysis of secondary outcomes18Data analysis of secondary outcomes18Data analysis of secondary outcomes20Economic evaluation21 Chapter 3 Problems 23Acquisition of the ultra-long-acting naltrexone implant depot injection and naltrexone23Difficulty of sourcing naltrexone implant as two established companies already23Difficulties finding a manufacturer23Difficulties with the scheduled supply of the oral naltrexone tablets23Change in environment owing to retendering of trusts to third-sector providers24Retendering led to the loss of the Darlington site24Retendering led to the Birmingham site having to move to a smaller catchment area25General practitioner implant insertion training, contract negotiation and approval25Protracted contract negotiation with both general practitioner surgery's delayed25miscommunication with the local Birmingham site26Delays in the time it took to train the general practitioners also led to delayed26The coss of NB inpatient clinics led to decreased referrals to the study26No pre-exikting referrals from the prison system never eventuated27There was a substantial group of patients on opioid substitution treatment who27Protracted negotiational inability to refer patients across trusts (Birmingham to27Solinul)2627Protracted referals from the prison system never eventuated26There was a substantial group of patient	Analysis principles	18																																																																																																			
Planned analysis of secondary outcomes 18 Data analysis performed 20 Economic evaluation 21 Chapter 3 Problems 23 Acquisition of the ultra-long-acting naltrexone implant as two established companies already producing licensed product could not accommodate study requirements 23 Difficulties finding a manufacturer 23 Difficulties with the scheduled supply of the oral naltrexone tablets 23 Change in environment owing to retendering of trusts to third-sector providers 24 Retendering led to the loss of the Darlington site 24 Retendering led to the limmingham site having to move to a smaller catchment area 24 New third-sector providers were unable to engage in research 25 General practitioner implant insertion training, contract negotiation and approval 25 Miscommunication with the local Birmingham site 26 Delays in the time it took to train the general practitioners also led to delayed 25 Miscomstructstant date at the Birmingham site 26 Lack of referrals led to decreased referrals to the study 26 No pre-existing referrals prom thy for the patient group hurt the study 26 No pre-existing referrals from third-sector providers 26	Data description	18																																																																																																			
Data analysis performed20Economic evaluation21Chapter 3 Problems23Acquisition of the ultra-long-acting naltrexone implant/depot injection and naltrexone23Difficulty of sourcing naltrexone implant as two established companies already23producing licensed product could not accommodate study requirements23Difficulties with the scheduled supply of the oral naltrexone tablets23Change in environment owing to retendering of trusts to third-sector providers24Retendering led to the loss of the Darlington site24Retendering led to the loss of the Darlington site25Protacted contract negotiation with both general practitioner analysis dealing to move to a smaller catchment area24New third-sector providers were unable to engage in research25General practitioner implant insertion training, contract negotiation and approval25Protracted contract negotiation with both general practitioner surgery's delayed25Delays in the time it took to train the general practitioners also led to delayed26No pre-existing referral pathway for the patients group hurt the study26No pre-existing referral pathway for the patients across trusts (Birmingham to Solihul)26Lack of referrals from the drison system never eventuated27There was a substantial group of patients on opioid substitution treatment who wanted to join the study but could not lower their dose in time to become eligible27Protacted negotiations with the multiple levels of the Ministry of Justice, Her Majesty's Prison Service and a local prison27 <td>Planned analysis of primary outcome</td> <td>18</td>	Planned analysis of primary outcome	18																																																																																																			
Economic evaluation 21 Chapter 3 Problems 23 Acquisition of the ultra-long-acting naltrexone implant/depot injection and naltrexone oral tablet 23 Difficulty of sourcing naltrexone implant as two established companies already product could not accommodate study requirements 23 Difficulties finding a manufacturer 23 Difficulties with the scheduled supply of the oral naltrexone tablets 23 Change in environment owing to retendering of trusts to third-sector providers 24 Retendering led to the loss of the Darlington site 24 Retendering led to the Birmingham site having to move to a smaller catchment area 24 New third-sector providers were unable to engage in research 25 Protracted contract negotiation with both general practitioner surgery's delayed recruitment start date at the Birmingham Research and Development office led to the locas Birmingham site 25 Delays in the time it took to train the general practitioners also led to delayed recruitment start date at the Birmingham site 26 Lack of referals led to decreased referals to the study 26 No pre-existing referral pathway for the patient group hurt the study 26 No pre-existing referral pathway for the patient group hurt the study 26 Ack of referals led to decreased referrals across trusts (Birmingham to Solihul	Planned analysis of secondary outcomes	18																																																																																																			
Chapter 3 Problems23Acquisition of the ultra-long-acting naltrexone implant/depot injection and naltrexone oral tablet23Difficulty of sourcing naltrexone implant as two established companies already producing licensed product could not accommodate study requirements23Difficulties finding a manufacturer23Difficulties finding a manufacturer23Difficulties with the scheduled supply of the oral naltrexone tablets23Change in environment owing to retendering of trusts to third-sector providers24Retendering led to the loss of the Darlington site24Retendering led to the Birmingham site having to move to a smaller cathment area New third-sector providers were unable to engage in research25General practitioner implant insertion training, contract negotiation and approval25Protracted contract negotiation with both general practitioners surgery's delayed recruitment start date at the Birmingham site26Delays in the time it took to train the general practitioners also led to delayed recruitment start date at the Birmingham site26Lack of referrals led to decreased recruitment26The expected referrals from the prison system never eventuated26No pre-existing referral pathway for the patient group hurt the study26There was a substantial group of patients on opioid substitution treatment who wanted to join the study but could not lower their dose in time to become eligible27Protracted engotiations with the multiple levels of the Ministry of Justice, Her Majesty's Prison Service and a local prison led to lengthy delays27Ideological differe	Data analysis performed	20																																																																																																			
Acquisition of the ultra-long-acting naltrexone implant/depot injection and naltrexone 23 Difficulty of sourcing naltrexone implant as two established companies already 23 Difficulties finding a manufacturer 23 Difficulties with the scheduled supply of the oral naltrexone tablets 23 Change in environment owing to retendering of trusts to third-sector providers 24 Retendering led to the loss of the Darlington site 24 Retendering led to the Birmingham site having to move to a smaller catchment area 24 New third-sector providers were unable to engage in research 25 General practitioner implant insertion training, contract negotiation and approval 25 Protracted contract negotiation with both general practitioner surgery's delayed 25 mecontinent start date at the Birmingham site 25 Delays in the time it took to train the general practitioners also led to delayed 26 The loss of NHS inpatient clinics led to decreased referrals to the study 26 The expected referrals from the prison system never eventuated 26 There was a substantial group of patients on opioid substitution treatment who 27 Wo pre-existing referral pathway for the patient does in time to become eligible 27 Protracted negotiations with the multiple levels	Economic evaluation	21																																																																																																			
oral tablet23Difficulty of sourcing naltrexone implant as two established companies already producing licensed product could not accommodate study requirements23Difficulties finding a manufacturer23Difficulties with the scheduled supply of the oral naltrexone tablets23Change in environment owing to retendering of trusts to third-sector providers24Retendering led to the Birmingham site having to move to a smaller catchment area24New third-sector providers were unable to engage in research25General practitioner implant insertion training, contract negotiation and approval25Protracted contract negotiation with both general practitioner surgery's delayed recruitment start date at the Birmingham site25Miscommunication with the local Birmingham Research and Development office led to the necessary approvals being late26Delays in the time it took to train the general practitioners also led to delayed recruitment start date at the Birmingham site26Lack of referrals led to decreased recruitment26The loss of NHS inpatient clinics led to decreased referrals to the study26There was organisational inability to refer patients across trusts (Birmingham to Solihul)26Lack of referrals from third-sector providers26Protracted negotiation with the multiple levels of the Ministry of Justice, Her Majesty's Prison service and a local prison led to lower their dose in time to become eligible27Problems in the prison setting27Problems in the prison setting27Ideological differences concerning naltrexone use led to a comple		23																																																																																																			
Difficulty of sourcing naltrexone implant as two established companies already producing licensed product could not accommodate study requirements23Difficulties finding a manufacturer23Difficulties with the scheduled supply of the oral naltrexone tablets23Change in environment owing to retendering of trusts to third-sector providers24Retendering led to the loss of the Darlington site24Retendering led to the Birmingham site having to move to a smaller catchment area24New third-sector providers were unable to engage in research25General practitioner implant insertion training, contract negotiation and approval25Protracted contract negotiation with both general practitioner surgery's delayed recruitment start date at the Birmingham site25Delays in the time it took to train the general practitioners also led to delayed recruitment start date at the Birmingham site26Lack of referrals led to decreased recruitment26The loss of NHS inpatient clinics led to decreased referrals to the study26No pre-existing referral pathway for the patient group hurt the study26There was organisational inability to refer patients across trusts (Birmingham to Solihull)26Lack of referrals from third-sector providers26Protracted negotiations with the multiple levels of the Ministry of Justice, Her Majesty's Prison Service and a local prison led to lengthy delays27Ideological differences concerning naltexone use led to a complete stop of recruitment in a local prison setting29Explanatory statement29Description of the particip		22																																																																																																			
producing licensed product could not accommodate study requirements23Difficulties finding a manufacturer23Difficulties finding a manufacturer23Difficulties with the scheduled supply of the oral naltrexone tablets23Change in environment owing to retendering of trusts to third-sector providers24Retendering led to the loss of the Darlington site24Retendering led to the Birmingham site having to move to a smaller catchment area24New third-sector providers were unable to engage in research25General practitioner implant insertion training, contract negotiation and approval25Protracted contract negotiation with both general practitioner surgery's delayed25Miscommunication with the local Birmingham Research and Development office led25Delays in the time it took to train the general practitioners also led to delayed26Precruitment start date at the Birmingham site26Lack of referrals led to decreased referrals to the study26No pre-existing referral pathway for the patient group hurt the study26The expacted referrals from the prison system never eventuated26There was organisational inability to refer patients across trusts (Birmingham to Solihull)26Lack of referrals from third-sector providers26Protracted negotiations with the multiple levels of the Ministry of Justice, Her Majesty's Prison Service and a local prison led to lengthy delays27Ideological differences concerning naltrexone use led to a complete stop of recruitment in a local prison27Chapter 4 Results <td></td> <td>23</td>		23																																																																																																			
Difficulties kinding a manufacturer23Difficulties with the scheduled supply of the oral naltrexone tablets23Change in environment owing to retendering of trusts to third-sector providers24Retendering led to the loss of the Darlington site24Retendering led to the Birmingham site having to move to a smaller catchment area24New third-sector providers were unable to engage in research25General practitioner implant insertion training, contract negotiation and approval25Protracted contract negotiation with both general practitioner surgery's delayed25Delays in the time it took to train the general practitioners also led to delayed25Delays in the time it took to train the general practitioners also led to delayed26recruitment start date at the Birmingham site26Lack of referrals led to decreased recruitment26The loss of NHS inpatient clinics led to decreased referrals to the study26No pre-existing referral pathway for the patient group hurt the study26No pre-existing referral pathway for the patient group hurt the study26No pre-existing referral pathway for the patient group hurt the study26Ne as a substantial group of patients on opioid substitution treatment who27wanted to join the study but could not lower their dose in time to become eligible27Protracted negotiations with the multiple levels of the Ministry of Justice, Her Majestry's27Ideological differences concerning naltrexone use led to a complete stop of27Protracted negotiations with the multiple levels of the Mini		22																																																																																																			
Difficulties with the scheduled supply of the oral naltrexone tablets23Change in environment owing to retendering of trusts to third-sector providers24Retendering led to the loss of the Darlington site24Retendering led to the Birmingham site having to move to a smaller catchment area24New third-sector providers were unable to engage in research25General practitioner implant insertion training, contract negotiation and approval25Protracted contract negotiation with both general practitioner surgery's delayed25Miscommunication with the local Birmingham Research and Development office led25Delays in the time it took to train the general practitioners also led to delayed26recruitment start date at the Birmingham site26Lack of referrals led to decreased refuritant26The loss of NHS inpatient clinics led to decreased referrals to the study26No pre-existing referral pathway for the patient group hurt the study26There was organisational inability to refer patients across trusts (Birmingham to Solihull)26Lack of referrals from third-sector providers26Protarcted negotiations with the multiple levels of the Ministry of Justice, Her Majesty's Prison Service and a local prison led to lengthy delays27Ideological differences concerning naltrexone use led to a complete stop of recruitment in a local prison27Chapter 4 Results29Explanatory statement29Summary of patients in the Naltrexone Enhanced Addiction Treatment trial 2929Summary of patient behaviour during trial </td <td></td> <td></td>																																																																																																					
Change in environment owing to retendering of trusts to third-sector providers 24 Retendering led to the loss of the Darlington site 24 Retendering led to the Birmingham site having to move to a smaller catchment area 24 New third-sector providers were unable to engage in research 25 General practitioner implant insertion training, contract negotiation and approval 25 Protracted contract negotiation with both general practitioner surgery's delayed 25 Miscommunication with the local Birmingham site 25 Delays in the time it took to train the general practitioners also led to delayed 26 recruitment start date at the Birmingham site 26 Lack of referrals led to decreased recruitment 26 The loss of NHS inpatient clinics led to decreased refrands to the study 26 No pre-existing referral pathway for the patient group hurt the study 26 There was organisational inability to refer patients across trusts (Birmingham to Solihull) 26 Lack of referrals from third-sector providers 26 Protracted negotiations with the multiple levels of the Ministry of Justice, Her Majesty's Prison Service and a local prison led to lengthy delays 27 Prevexeted negotiations with the multiple levels of the Ministry of Justice, Her Majesty's Prison Service and a local prison 27																																																																																																					
Retendering led to the loss of the Darlington site24Retendering led to the Birmingham site having to move to a smaller catchment area24New third-sector providers were unable to engage in research25General practitioner implant insertion training, contract negotiation and approval25Protracted contract negotiation with both general practitioner surgery's delayed25necruitment start date at the Birmingham site25Miscommunication with the local Birmingham Research and Development office led25to the necessary approvals being late25Delays in the time it took to train the general practitioners also led to delayed26recruitment start date at the Birmingham site26Lack of referrals led to decreased recruitment26The loss of NHS inpatient clinics led to decreased referrals to the study26No pre-existing referral pathway for the patient group hurt the study26There was organisational inability to refer patients across trusts (Birmingham to Solihul)26Lack of referrals from third-sector providers26Patients27There was a substantial group of patients on opioid substitution treatment who wanted to join the study but could not lower their dose in time to become eligible27Protracted negotiations with the multiple levels of the Ministry of Justice, Her Majesty's Prison Service and a local prison led to lengthy delays27Ideological differences concerning naltrexone use led to a complete stop of recruitment in a local prison29Explanatory statement29Description of the participants																																																																																																					
Retendering led to the Birmingham site having to move to a smaller catchment area New third-sector providers were unable to engage in research24Seneral practitioner implant insertion training, contract negotiation and approval Protracted contract negotiation with both general practitioner surgery's delayed recruitment start date at the Birmingham site25Miscommunication with the local Birmingham Research and Development office led to the necessary approvals being late25Delays in the time it took to train the general practitioners also led to delayed recruitment start date at the Birmingham site26Lack of referrals led to decreased recruitment26The loss of NHS inpatient clinics led to decreased referrals to the study26No pre-existing referral pathway for the patient group hurt the study26No pre-existing referral pathway for the patient across trusts (Birmingham to Solihull)26Lack of referrals from third-sector providers26Patients27There was a substantial group of patients on opioid substitution treatment who wanted to join the study but could not lower their dose in time to become eligible27Proson Service and a local prison led to lengthy delays Ideological differences concerning naltrexone use led to a complete stop of recruitment in a local prison29Explanatory statement29Description of the participants in the Naltrexone Enhanced Addiction Treatment trial 2929Summary of patient behaviour during trial Patient 130Patient 231																																																																																																					
New third-sector providers were unable to engage in research25General practitioner implant insertion training, contract negotiation and approval Protracted contract negotiation with both general practitioner surgery's delayed recruitment start date at the Birmingham site25Miscommunication with the local Birmingham Research and Development office led to the necessary approvals being late25Delays in the time it took to train the general practitioners also led to delayed recruitment start date at the Birmingham site26Lack of referrals led to decreased recruitment26The loss of NHS inpatient clinics led to decreased referrals to the study No pre-existing referral pathway for the patient group hurt the study No pre-existing referral from the prison system never eventuated There was organisational inability to refer patients across trusts (Birmingham to Solihull)26Lack of referrals from third-sector providers26Patients27There was a substantial group of patients on opioid substitution treatment who wanted to join the study but could not lower their dose in time to become eligible27Problems in the prison setting Prostracted negotiations with the multiple levels of the Ministry of Justice, Her Majesty's Prison Service and a local prison led to lengthy delays I deological differences concerning naltrexone use led to a complete stop of recruitment in a local prison29Explanatory statement29Description of the participants in the Naltrexone Enhanced Addiction Treatment trial Treatment allocation29Summary of patient behaviour during trial Patient 130Patient 130 <tr <td="">31<td></td><td>24</td></tr> <tr><td>General practitioner implant insertion training, contract negotiation and approval Protracted contract negotiation with both general practitioner surgery's delayed recruitment start date at the Birmingham site25Miscommunication with the local Birmingham Research and Development office led to the necessary approvals being late25Delays in the time it took to train the general practitioners also led to delayed recruitment start date at the Birmingham site26Lack of referrals led to decreased recruitment26The loss of NHS inpatient clinics led to decreased referrals to the study No pre-existing referral pathway for the patient group hurt the study The expected referrals from the prison system never eventuated There was organisational inability to refer patients across trusts (Birmingham to Solihull)26Lack of referrals from third-sector providers26Patients27There was a substantial group of patients on opioid substitution treatment who wanted to join the study but could not lower their dose in time to become eligible27Protracted negotiations with the multiple levels of the Ministry of Justice, Her Majesty's Prison Service and a local prison27Chapter 4 Results29Explanatory statement29Description of the participants in the Naltrexone Enhanced Addiction Treatment trial Patient 130Patient 130Patient 231</td><td></td><td>24</td></tr> <tr><td>Protracted contract negotiation with both general practitioner surgery's delayed recruitment start date at the Birmingham site25Miscommunication with the local Birmingham Research and Development office led to the necessary approvals being late25Delays in the time it took to train the general practitioners also led to delayed recruitment start date at the Birmingham site26Lack of referrals led to decreased recruitment26The loss of NHS inpatient clinics led to decreased referrals to the study26No pre-existing referral pathway for the patient group hurt the study26The expected referrals from the prison system never eventuated26Lack of referrals from third-sector providers26Patients27There was a substantial group of patients on opioid substitution treatment who wanted to join the study but could not lower their dose in time to become eligible27Problems in the prison setting27Protracted negotiations with the multiple levels of the Ministry of Justice, Her Majesty's Prison Service and a local prison led to lengthy delays27Ideological differences concerning naltrexone use led to a complete stop of recruitment in a local prison29Summary of patients behaviour during trial30Patient 130Patient 130Patient 231</td><td>New third-sector providers were unable to engage in research</td><td>25</td></tr> <tr><td>recruitment start date at the Birmingham site25Miscommunication with the local Birmingham Research and Development office led to the necessary approvals being late25Delays in the time it took to train the general practitioners also led to delayed recruitment start date at the Birmingham site26Lack of referrals led to decreased recruitment26The loss of NHS inpatient clinics led to decreased referrals to the study26No pre-existing referral pathway for the patient group hurt the study26The expected referrals from the prison system never eventuated26Lack of referrals from third-sector providers26Patients27There was a substantial group of patients on opioid substitution treatment who wanted to join the study but could not lower their dose in time to become eligible27Problems in the prison setting27Prison Service and a local prison led to lengthy delays27Ideological differences concerning naltrexone use led to a complete stop of recruitment in a local prison29Explanatory statement29Summary of patient behaviour during trial30Patient 130Patient 231</td><td>General practitioner implant insertion training, contract negotiation and approval</td><td>25</td></tr> <tr><td>Miscommunication with the local Birmingham Research and Development office led to the necessary approvals being late25Delays in the time it took to train the general practitioners also led to delayed recruitment start date at the Birmingham site26Lack of referrals led to decreased recruitment26The loss of NHS inpatient clinics led to decreased referrals to the study26No pre-existing referral pathway for the patient group hurt the study26The expected referrals from the prison system never eventuated26Lack of referrals from third-sector providers26Patients27There was a substantial group of patients on opioid substitution treatment who wanted to join the study but could not lower their dose in time to become eligible27Problems in the prison setting27Protracted negotiations with the multiple levels of the Ministry of Justice, Her Majesty's Prison Service and a local prison led to lengthy delays27Ideological differences concerning naltrexone use led to a complete stop of recruitment in a local prison29Summary of patient behaviour during trial Patient 130Patient 231</td><td>Protracted contract negotiation with both general practitioner surgery's delayed</td><td></td></tr> <tr><td>to the necessary approvals being late25Delays in the time it took to train the general practitioners also led to delayed recruitment start date at the Birmingham site26Lack of referrals led to decreased recruitment26The loss of NHS inpatient clinics led to decreased referrals to the study26No pre-existing referral pathway for the patient group hurt the study26The expected referrals from the prison system never eventuated26There was organisational inability to refer patients across trusts (Birmingham to Solihull)26Lack of referrals from third-sector providers26Patients27There was a substantial group of patients on opioid substitution treatment who wanted to join the study but could not lower their dose in time to become eligible27Problems in the prison setting27Problems in the prison led to lengthy delays27Ideological differences concerning naltrexone use led to a complete stop of recruitment in a local prison29Description of the patients in the Naltrexone Enhanced Addiction Treatment trial Patient 120Summary of patient behaviour during trial Patient 230Patient 231</td><td>recruitment start date at the Birmingham site</td><td>25</td></tr> <tr><td>Delays in the time it took to train the general practitioners also led to delayed recruitment start date at the Birmingham site26Lack of referrals led to decreased recruitment26The loss of NHS inpatient clinics led to decreased referrals to the study26No pre-existing referral pathway for the patient group hurt the study26The expected referrals from the prison system never eventuated26There was organisational inability to refer patients across trusts (Birmingham to Solihull)26Lack of referrals from third-sector providers26Patients27There was a substantial group of patients on opioid substitution treatment who wanted to join the study but could not lower their dose in time to become eligible27Problems in the prison setting27Protracted negotiations with the multiple levels of the Ministry of Justice, Her Majesty's Prison Service and a local prison led to lengthy delays Ideological differences concerning naltrexone use led to a complete stop of recruitment in a local prison29Explanatory statement Description of the paticipants in the Naltrexone Enhanced Addiction Treatment trial 2929Summary of patient behaviour during trial Patient 130Patient 231</td><td>Miscommunication with the local Birmingham Research and Development office led</td><td></td></tr> <tr><td>recruitment start date at the Birmingham site26Lack of referrals led to decreased recruitment26The loss of NHS inpatient clinics led to decreased referrals to the study26No pre-existing referral pathway for the patient group hurt the study26The expected referrals from the prison system never eventuated26There was organisational inability to refer patients across trusts (Birmingham to Solihull)26Lack of referrals from third-sector providers26Patients27There was a substantial group of patients on opioid substitution treatment who wanted to join the study but could not lower their dose in time to become eligible27Problems in the prison setting27Problems in the prison setting27Protracted negotiations with the multiple levels of the Ministry of Justice, Her Majesty's Prison Service and a local prison led to lengthy delays Ideological differences concerning naltrexone use led to a complete stop of recruitment in a local prison29Explanatory statement Description of the participants in the Naltrexone Enhanced Addiction Treatment trial Patient 1 Patient 229</td><td>to the necessary approvals being late</td><td>25</td></tr> <tr><td>recruitment start date at the Birmingham site26Lack of referrals led to decreased recruitment26The loss of NHS inpatient clinics led to decreased referrals to the study26No pre-existing referral pathway for the patient group hurt the study26The expected referrals from the prison system never eventuated26There was organisational inability to refer patients across trusts (Birmingham to Solihull)26Lack of referrals from third-sector providers26Patients27There was a substantial group of patients on opioid substitution treatment who wanted to join the study but could not lower their dose in time to become eligible27Problems in the prison setting27Problems in the prison setting27Protracted negotiations with the multiple levels of the Ministry of Justice, Her Majesty's Prison Service and a local prison led to lengthy delays Ideological differences concerning naltrexone use led to a complete stop of recruitment in a local prison29Explanatory statement Description of the participants in the Naltrexone Enhanced Addiction Treatment trial Patient 1 Patient 229</td><td>Delays in the time it took to train the general practitioners also led to delayed</td><td></td></tr> <tr><td>Lack of referrals led to decreased recruitment26The loss of NHS inpatient clinics led to decreased referrals to the study26No pre-existing referral pathway for the patient group hurt the study26The expected referrals from the prison system never eventuated26There was organisational inability to refer patients across trusts (Birmingham to Solihull)26Lack of referrals from third-sector providers26Patients27There was a substantial group of patients on opioid substitution treatment who wanted to join the study but could not lower their dose in time to become eligible27Problems in the prison setting27Protracted negotiations with the multiple levels of the Ministry of Justice, Her Majesty's Ideological differences concerning naltrexone use led to a complete stop of recruitment in a local prison29Explanatory statement29Description of the participants in the Naltrexone Enhanced Addiction Treatment trial reatment allocation29Summary of patient behaviour during trial Patient 230Patient 130Patient 231</td><td></td><td>26</td></tr> <tr><td>No pre-existing referral pathway for the patient group hurt the study26The expected referrals from the prison system never eventuated26There was organisational inability to refer patients across trusts (Birmingham to Solihull)26Lack of referrals from third-sector providers26Patients27There was a substantial group of patients on opioid substitution treatment who wanted to join the study but could not lower their dose in time to become eligible27Problems in the prison setting27Protracted negotiations with the multiple levels of the Ministry of Justice, Her Majesty's Prison Service and a local prison led to lengthy delays27Ideological differences concerning naltrexone use led to a complete stop of recruitment in a local prison29Explanatory statement29Description of the participants in the Naltrexone Enhanced Addiction Treatment trial Pretent 129Summary of patient behaviour during trial30Patient 130Patient 231</td><td>5</td><td>26</td></tr> <tr><td>No pre-existing referral pathway for the patient group hurt the study26The expected referrals from the prison system never eventuated26There was organisational inability to refer patients across trusts (Birmingham to Solihull)26Lack of referrals from third-sector providers26Patients27There was a substantial group of patients on opioid substitution treatment who wanted to join the study but could not lower their dose in time to become eligible27Problems in the prison setting27Protracted negotiations with the multiple levels of the Ministry of Justice, Her Majesty's Prison Service and a local prison led to lengthy delays27Ideological differences concerning naltrexone use led to a complete stop of recruitment in a local prison29Explanatory statement29Description of the participants in the Naltrexone Enhanced Addiction Treatment trial Pretent 129Summary of patient behaviour during trial30Patient 130Patient 231</td><td>The loss of NHS inpatient clinics led to decreased referrals to the study</td><td>26</td></tr> <tr><td>The expected referrals from the prison system never eventuated26There was organisational inability to refer patients across trusts (Birmingham to Solihull)26Lack of referrals from third-sector providers26Patients27There was a substantial group of patients on opioid substitution treatment who wanted to join the study but could not lower their dose in time to become eligible27Problems in the prison setting27Protracted negotiations with the multiple levels of the Ministry of Justice, Her Majesty's Prison Service and a local prison led to lengthy delays27Ideological differences concerning naltrexone use led to a complete stop of recruitment in a local prison29Explanatory statement29Description of the participants in the Naltrexone Enhanced Addiction Treatment trial Pretient 130Patient 130Patient 231</td><td></td><td></td></tr> <tr><td>There was organisational inability to refer patients across trusts (Birmingham to Solihull)26 26 26Lack of referrals from third-sector providers26Patients27There was a substantial group of patients on opioid substitution treatment who wanted to join the study but could not lower their dose in time to become eligible27Problems in the prison setting27Protracted negotiations with the multiple levels of the Ministry of Justice, Her Majesty's Prison Service and a local prison led to lengthy delays Ideological differences concerning naltrexone use led to a complete stop of recruitment in a local prison29Explanatory statement Description of the participants in the Naltrexone Enhanced Addiction Treatment trial Patient 1 Patient 129Summary of patient behaviour during trial Patient 230Patient 231</td><td></td><td></td></tr> <tr><td>Solihull)26Lack of referrals from third-sector providers26Patients27There was a substantial group of patients on opioid substitution treatment who wanted to join the study but could not lower their dose in time to become eligible27Problems in the prison setting27Problems in the prison setting27Protracted negotiations with the multiple levels of the Ministry of Justice, Her Majesty's Prison Service and a local prison led to lengthy delays Ideological differences concerning naltrexone use led to a complete stop of recruitment in a local prison29Explanatory statement29Description of the participants in the Naltrexone Enhanced Addiction Treatment trial Summary of patient behaviour during trial30Patient 1 Patient 231</td><td></td><td></td></tr> <tr><td>Lack of referrals from third-sector providers26Patients27Phere was a substantial group of patients on opioid substitution treatment who wanted to join the study but could not lower their dose in time to become eligible27Problems in the prison setting27Protracted negotiations with the multiple levels of the Ministry of Justice, Her Majesty's Ideological differences concerning naltrexone use led to a complete stop of recruitment in a local prison27Chapter 4 Results29Explanatory statement29Description of the participants in the Naltrexone Enhanced Addiction Treatment trial reatment allocation29Summary of patient behaviour during trial Patient 130Patient 130Patient 231</td><td></td><td>26</td></tr> <tr><td>Patients27There was a substantial group of patients on opioid substitution treatment who wanted to join the study but could not lower their dose in time to become eligible27Problems in the prison setting27Protracted negotiations with the multiple levels of the Ministry of Justice, Her Majesty's27Prison Service and a local prison led to lengthy delays Ideological differences concerning naltrexone use led to a complete stop of recruitment in a local prison27Chapter 4 Results29Explanatory statement29Description of the participants in the Naltrexone Enhanced Addiction Treatment trial Patient 130Patient 130Patient 231</td><td></td><td></td></tr> <tr><td>There was a substantial group of patients on opioid substitution treatment who wanted to join the study but could not lower their dose in time to become eligible27Problems in the prison setting27Protracted negotiations with the multiple levels of the Ministry of Justice, Her Majesty's27Prison Service and a local prison led to lengthy delays Ideological differences concerning naltrexone use led to a complete stop of recruitment in a local prison27Chapter 4 Results29Explanatory statement29Description of the participants in the Naltrexone Enhanced Addiction Treatment trial Patient 129Summary of patient behaviour during trial Patient 230Patient 231</td><td></td><td></td></tr> <tr><td>wanted to join the study but could not lower their dose in time to become eligible27Problems in the prison setting27Protracted negotiations with the multiple levels of the Ministry of Justice, Her Majesty's27Prison Service and a local prison led to lengthy delays27Ideological differences concerning naltrexone use led to a complete stop of recruitment in a local prison27Chapter 4 Results29Explanatory statement29Description of the participants in the Naltrexone Enhanced Addiction Treatment trial29Summary of patient behaviour during trial30Patient 130Patient 231</td><td></td><td>27</td></tr> <tr><td>Problems in the prison setting27Protracted negotiations with the multiple levels of the Ministry of Justice, Her Majesty's27Prison Service and a local prison led to lengthy delays27Ideological differences concerning naltrexone use led to a complete stop of recruitment in a local prison27Chapter 4 Results29Explanatory statement29Description of the participants in the Naltrexone Enhanced Addiction Treatment trial29Summary of patient behaviour during trial30Patient 130Patient 231</td><td></td><td>27</td></tr> <tr><td>Protracted negotiations with the multiple levels of the Ministry of Justice, Her Majesty's Prison Service and a local prison led to lengthy delays Ideological differences concerning naltrexone use led to a complete stop of recruitment in a local prison27Chapter 4 Results29Explanatory statement29Description of the participants in the Naltrexone Enhanced Addiction Treatment trial Prison29Summary of patient behaviour during trial Patient 1 Patient 230Patient 231</td><td></td><td></td></tr> <tr><td>Prison Service and a local prison led to lengthy delays27Ideological differences concerning naltrexone use led to a complete stop of recruitment in a local prison27Chapter 4 Results29Explanatory statement29Description of the participants in the Naltrexone Enhanced Addiction Treatment trial Treatment allocation29Summary of patient behaviour during trial Patient 1 230Patient 231</td><td></td><td>27</td></tr> <tr><td>Ideological differences concerning naltrexone use led to a complete stop of recruitment in a local prison27Chapter 4 Results29Explanatory statement29Description of the participants in the Naltrexone Enhanced Addiction Treatment trial29Treatment allocation29Summary of patient behaviour during trial30Patient 130Patient 231</td><td></td><td>77</td></tr> <tr><td>recruitment in a local prison27Chapter 4 Results29Explanatory statement29Description of the participants in the Naltrexone Enhanced Addiction Treatment trial29Treatment allocation29Summary of patient behaviour during trial30Patient 130Patient 231</td><td></td><td>27</td></tr> <tr><td>Chapter 4 Results29Explanatory statement29Description of the participants in the Naltrexone Enhanced Addiction Treatment trial29Treatment allocation29Summary of patient behaviour during trial30Patient 130Patient 231</td><td></td><td>27</td></tr> <tr><td>Explanatory statement29Description of the participants in the Naltrexone Enhanced Addiction Treatment trial29Treatment allocation29Summary of patient behaviour during trial30Patient 130Patient 231</td><td>recruitment in a local prison</td><td>27</td></tr> <tr><td>Explanatory statement29Description of the participants in the Naltrexone Enhanced Addiction Treatment trial29Treatment allocation29Summary of patient behaviour during trial30Patient 130Patient 231</td><td>Chapter 4 Results</td><td>29</td></tr> <tr><td>Treatment allocation29Summary of patient behaviour during trial30Patient 130Patient 231</td><td>Explanatory statement</td><td>29</td></tr> <tr><td>Treatment allocation29Summary of patient behaviour during trial30Patient 130Patient 231</td><td></td><td>29</td></tr> <tr><td>Summary of patient behaviour during trial30Patient 130Patient 231</td><td></td><td></td></tr> <tr><td>Patient 1 30 Patient 2 31</td><td>Summary of patient behaviour during trial</td><td></td></tr> <tr><td>Patient 2 31</td><td></td><td></td></tr> <tr><td></td><td></td><td></td></tr> <tr><td></td><td></td><td></td></tr>		24	General practitioner implant insertion training, contract negotiation and approval Protracted contract negotiation with both general practitioner surgery's delayed recruitment start date at the Birmingham site25Miscommunication with the local Birmingham Research and Development office led to the necessary approvals being late25Delays in the time it took to train the general practitioners also led to delayed recruitment start date at the Birmingham site26Lack of referrals led to decreased recruitment26The loss of NHS inpatient clinics led to decreased referrals to the study No pre-existing referral pathway for the patient group hurt the study The expected referrals from the prison system never eventuated There was organisational inability to refer patients across trusts (Birmingham to Solihull)26Lack of referrals from third-sector providers26Patients27There was a substantial group of patients on opioid substitution treatment who wanted to join the study but could not lower their dose in time to become eligible27Protracted negotiations with the multiple levels of the Ministry of Justice, Her Majesty's Prison Service and a local prison27Chapter 4 Results29Explanatory statement29Description of the participants in the Naltrexone Enhanced Addiction Treatment trial Patient 130Patient 130Patient 231		24	Protracted contract negotiation with both general practitioner surgery's delayed recruitment start date at the Birmingham site25Miscommunication with the local Birmingham Research and Development office led to the necessary approvals being late25Delays in the time it took to train the general practitioners also led to delayed recruitment start date at the Birmingham site26Lack of referrals led to decreased recruitment26The loss of NHS inpatient clinics led to decreased referrals to the study26No pre-existing referral pathway for the patient group hurt the study26The expected referrals from the prison system never eventuated26Lack of referrals from third-sector providers26Patients27There was a substantial group of patients on opioid substitution treatment who wanted to join the study but could not lower their dose in time to become eligible27Problems in the prison setting27Protracted negotiations with the multiple levels of the Ministry of Justice, Her Majesty's Prison Service and a local prison led to lengthy delays27Ideological differences concerning naltrexone use led to a complete stop of recruitment in a local prison29Summary of patients behaviour during trial30Patient 130Patient 130Patient 231	New third-sector providers were unable to engage in research	25	recruitment start date at the Birmingham site25Miscommunication with the local Birmingham Research and Development office led to the necessary approvals being late25Delays in the time it took to train the general practitioners also led to delayed recruitment start date at the Birmingham site26Lack of referrals led to decreased recruitment26The loss of NHS inpatient clinics led to decreased referrals to the study26No pre-existing referral pathway for the patient group hurt the study26The expected referrals from the prison system never eventuated26Lack of referrals from third-sector providers26Patients27There was a substantial group of patients on opioid substitution treatment who wanted to join the study but could not lower their dose in time to become eligible27Problems in the prison setting27Prison Service and a local prison led to lengthy delays27Ideological differences concerning naltrexone use led to a complete stop of recruitment in a local prison29Explanatory statement29Summary of patient behaviour during trial30Patient 130Patient 231	General practitioner implant insertion training, contract negotiation and approval	25	Miscommunication with the local Birmingham Research and Development office led to the necessary approvals being late25Delays in the time it took to train the general practitioners also led to delayed recruitment start date at the Birmingham site26Lack of referrals led to decreased recruitment26The loss of NHS inpatient clinics led to decreased referrals to the study26No pre-existing referral pathway for the patient group hurt the study26The expected referrals from the prison system never eventuated26Lack of referrals from third-sector providers26Patients27There was a substantial group of patients on opioid substitution treatment who wanted to join the study but could not lower their dose in time to become eligible27Problems in the prison setting27Protracted negotiations with the multiple levels of the Ministry of Justice, Her Majesty's Prison Service and a local prison led to lengthy delays27Ideological differences concerning naltrexone use led to a complete stop of recruitment in a local prison29Summary of patient behaviour during trial Patient 130Patient 231	Protracted contract negotiation with both general practitioner surgery's delayed		to the necessary approvals being late25Delays in the time it took to train the general practitioners also led to delayed recruitment start date at the Birmingham site26Lack of referrals led to decreased recruitment26The loss of NHS inpatient clinics led to decreased referrals to the study26No pre-existing referral pathway for the patient group hurt the study26The expected referrals from the prison system never eventuated26There was organisational inability to refer patients across trusts (Birmingham to Solihull)26Lack of referrals from third-sector providers26Patients27There was a substantial group of patients on opioid substitution treatment who wanted to join the study but could not lower their dose in time to become eligible27Problems in the prison setting27Problems in the prison led to lengthy delays27Ideological differences concerning naltrexone use led to a complete stop of recruitment in a local prison29Description of the patients in the Naltrexone Enhanced Addiction Treatment trial Patient 120Summary of patient behaviour during trial Patient 230Patient 231	recruitment start date at the Birmingham site	25	Delays in the time it took to train the general practitioners also led to delayed recruitment start date at the Birmingham site26Lack of referrals led to decreased recruitment26The loss of NHS inpatient clinics led to decreased referrals to the study26No pre-existing referral pathway for the patient group hurt the study26The expected referrals from the prison system never eventuated26There was organisational inability to refer patients across trusts (Birmingham to Solihull)26Lack of referrals from third-sector providers26Patients27There was a substantial group of patients on opioid substitution treatment who wanted to join the study but could not lower their dose in time to become eligible27Problems in the prison setting27Protracted negotiations with the multiple levels of the Ministry of Justice, Her Majesty's Prison Service and a local prison led to lengthy delays Ideological differences concerning naltrexone use led to a complete stop of recruitment in a local prison29Explanatory statement Description of the paticipants in the Naltrexone Enhanced Addiction Treatment trial 2929Summary of patient behaviour during trial Patient 130Patient 231	Miscommunication with the local Birmingham Research and Development office led		recruitment start date at the Birmingham site26Lack of referrals led to decreased recruitment26The loss of NHS inpatient clinics led to decreased referrals to the study26No pre-existing referral pathway for the patient group hurt the study26The expected referrals from the prison system never eventuated26There was organisational inability to refer patients across trusts (Birmingham to Solihull)26Lack of referrals from third-sector providers26Patients27There was a substantial group of patients on opioid substitution treatment who wanted to join the study but could not lower their dose in time to become eligible27Problems in the prison setting27Problems in the prison setting27Protracted negotiations with the multiple levels of the Ministry of Justice, Her Majesty's Prison Service and a local prison led to lengthy delays Ideological differences concerning naltrexone use led to a complete stop of recruitment in a local prison29Explanatory statement Description of the participants in the Naltrexone Enhanced Addiction Treatment trial Patient 1 Patient 229	to the necessary approvals being late	25	recruitment start date at the Birmingham site26Lack of referrals led to decreased recruitment26The loss of NHS inpatient clinics led to decreased referrals to the study26No pre-existing referral pathway for the patient group hurt the study26The expected referrals from the prison system never eventuated26There was organisational inability to refer patients across trusts (Birmingham to Solihull)26Lack of referrals from third-sector providers26Patients27There was a substantial group of patients on opioid substitution treatment who wanted to join the study but could not lower their dose in time to become eligible27Problems in the prison setting27Problems in the prison setting27Protracted negotiations with the multiple levels of the Ministry of Justice, Her Majesty's Prison Service and a local prison led to lengthy delays Ideological differences concerning naltrexone use led to a complete stop of recruitment in a local prison29Explanatory statement Description of the participants in the Naltrexone Enhanced Addiction Treatment trial Patient 1 Patient 229	Delays in the time it took to train the general practitioners also led to delayed		Lack of referrals led to decreased recruitment26The loss of NHS inpatient clinics led to decreased referrals to the study26No pre-existing referral pathway for the patient group hurt the study26The expected referrals from the prison system never eventuated26There was organisational inability to refer patients across trusts (Birmingham to Solihull)26Lack of referrals from third-sector providers26Patients27There was a substantial group of patients on opioid substitution treatment who wanted to join the study but could not lower their dose in time to become eligible27Problems in the prison setting27Protracted negotiations with the multiple levels of the Ministry of Justice, Her Majesty's Ideological differences concerning naltrexone use led to a complete stop of recruitment in a local prison29Explanatory statement29Description of the participants in the Naltrexone Enhanced Addiction Treatment trial reatment allocation29Summary of patient behaviour during trial Patient 230Patient 130Patient 231		26	No pre-existing referral pathway for the patient group hurt the study26The expected referrals from the prison system never eventuated26There was organisational inability to refer patients across trusts (Birmingham to Solihull)26Lack of referrals from third-sector providers26Patients27There was a substantial group of patients on opioid substitution treatment who wanted to join the study but could not lower their dose in time to become eligible27Problems in the prison setting27Protracted negotiations with the multiple levels of the Ministry of Justice, Her Majesty's Prison Service and a local prison led to lengthy delays27Ideological differences concerning naltrexone use led to a complete stop of recruitment in a local prison29Explanatory statement29Description of the participants in the Naltrexone Enhanced Addiction Treatment trial Pretent 129Summary of patient behaviour during trial30Patient 130Patient 231	5	26	No pre-existing referral pathway for the patient group hurt the study26The expected referrals from the prison system never eventuated26There was organisational inability to refer patients across trusts (Birmingham to Solihull)26Lack of referrals from third-sector providers26Patients27There was a substantial group of patients on opioid substitution treatment who wanted to join the study but could not lower their dose in time to become eligible27Problems in the prison setting27Protracted negotiations with the multiple levels of the Ministry of Justice, Her Majesty's Prison Service and a local prison led to lengthy delays27Ideological differences concerning naltrexone use led to a complete stop of recruitment in a local prison29Explanatory statement29Description of the participants in the Naltrexone Enhanced Addiction Treatment trial Pretent 129Summary of patient behaviour during trial30Patient 130Patient 231	The loss of NHS inpatient clinics led to decreased referrals to the study	26	The expected referrals from the prison system never eventuated26There was organisational inability to refer patients across trusts (Birmingham to Solihull)26Lack of referrals from third-sector providers26Patients27There was a substantial group of patients on opioid substitution treatment who wanted to join the study but could not lower their dose in time to become eligible27Problems in the prison setting27Protracted negotiations with the multiple levels of the Ministry of Justice, Her Majesty's Prison Service and a local prison led to lengthy delays27Ideological differences concerning naltrexone use led to a complete stop of recruitment in a local prison29Explanatory statement29Description of the participants in the Naltrexone Enhanced Addiction Treatment trial Pretient 130Patient 130Patient 231			There was organisational inability to refer patients across trusts (Birmingham to Solihull)26 26 26Lack of referrals from third-sector providers26Patients27There was a substantial group of patients on opioid substitution treatment who wanted to join the study but could not lower their dose in time to become eligible27Problems in the prison setting27Protracted negotiations with the multiple levels of the Ministry of Justice, Her Majesty's Prison Service and a local prison led to lengthy delays Ideological differences concerning naltrexone use led to a complete stop of recruitment in a local prison29Explanatory statement Description of the participants in the Naltrexone Enhanced Addiction Treatment trial Patient 1 Patient 129Summary of patient behaviour during trial Patient 230Patient 231			Solihull)26Lack of referrals from third-sector providers26Patients27There was a substantial group of patients on opioid substitution treatment who wanted to join the study but could not lower their dose in time to become eligible27Problems in the prison setting27Problems in the prison setting27Protracted negotiations with the multiple levels of the Ministry of Justice, Her Majesty's Prison Service and a local prison led to lengthy delays Ideological differences concerning naltrexone use led to a complete stop of recruitment in a local prison29Explanatory statement29Description of the participants in the Naltrexone Enhanced Addiction Treatment trial Summary of patient behaviour during trial30Patient 1 Patient 231			Lack of referrals from third-sector providers26Patients27Phere was a substantial group of patients on opioid substitution treatment who wanted to join the study but could not lower their dose in time to become eligible27Problems in the prison setting27Protracted negotiations with the multiple levels of the Ministry of Justice, Her Majesty's Ideological differences concerning naltrexone use led to a complete stop of recruitment in a local prison27Chapter 4 Results29Explanatory statement29Description of the participants in the Naltrexone Enhanced Addiction Treatment trial reatment allocation29Summary of patient behaviour during trial Patient 130Patient 130Patient 231		26	Patients27There was a substantial group of patients on opioid substitution treatment who wanted to join the study but could not lower their dose in time to become eligible27Problems in the prison setting27Protracted negotiations with the multiple levels of the Ministry of Justice, Her Majesty's27Prison Service and a local prison led to lengthy delays Ideological differences concerning naltrexone use led to a complete stop of recruitment in a local prison27Chapter 4 Results29Explanatory statement29Description of the participants in the Naltrexone Enhanced Addiction Treatment trial Patient 130Patient 130Patient 231			There was a substantial group of patients on opioid substitution treatment who wanted to join the study but could not lower their dose in time to become eligible27Problems in the prison setting27Protracted negotiations with the multiple levels of the Ministry of Justice, Her Majesty's27Prison Service and a local prison led to lengthy delays Ideological differences concerning naltrexone use led to a complete stop of recruitment in a local prison27Chapter 4 Results29Explanatory statement29Description of the participants in the Naltrexone Enhanced Addiction Treatment trial Patient 129Summary of patient behaviour during trial Patient 230Patient 231			wanted to join the study but could not lower their dose in time to become eligible27Problems in the prison setting27Protracted negotiations with the multiple levels of the Ministry of Justice, Her Majesty's27Prison Service and a local prison led to lengthy delays27Ideological differences concerning naltrexone use led to a complete stop of recruitment in a local prison27Chapter 4 Results29Explanatory statement29Description of the participants in the Naltrexone Enhanced Addiction Treatment trial29Summary of patient behaviour during trial30Patient 130Patient 231		27	Problems in the prison setting27Protracted negotiations with the multiple levels of the Ministry of Justice, Her Majesty's27Prison Service and a local prison led to lengthy delays27Ideological differences concerning naltrexone use led to a complete stop of recruitment in a local prison27Chapter 4 Results29Explanatory statement29Description of the participants in the Naltrexone Enhanced Addiction Treatment trial29Summary of patient behaviour during trial30Patient 130Patient 231		27	Protracted negotiations with the multiple levels of the Ministry of Justice, Her Majesty's Prison Service and a local prison led to lengthy delays Ideological differences concerning naltrexone use led to a complete stop of recruitment in a local prison27Chapter 4 Results29Explanatory statement29Description of the participants in the Naltrexone Enhanced Addiction Treatment trial Prison29Summary of patient behaviour during trial Patient 1 Patient 230Patient 231			Prison Service and a local prison led to lengthy delays27Ideological differences concerning naltrexone use led to a complete stop of recruitment in a local prison27Chapter 4 Results29Explanatory statement29Description of the participants in the Naltrexone Enhanced Addiction Treatment trial Treatment allocation29Summary of patient behaviour during trial Patient 1 230Patient 231		27	Ideological differences concerning naltrexone use led to a complete stop of recruitment in a local prison27Chapter 4 Results29Explanatory statement29Description of the participants in the Naltrexone Enhanced Addiction Treatment trial29Treatment allocation29Summary of patient behaviour during trial30Patient 130Patient 231		77	recruitment in a local prison27Chapter 4 Results29Explanatory statement29Description of the participants in the Naltrexone Enhanced Addiction Treatment trial29Treatment allocation29Summary of patient behaviour during trial30Patient 130Patient 231		27	Chapter 4 Results29Explanatory statement29Description of the participants in the Naltrexone Enhanced Addiction Treatment trial29Treatment allocation29Summary of patient behaviour during trial30Patient 130Patient 231		27	Explanatory statement29Description of the participants in the Naltrexone Enhanced Addiction Treatment trial29Treatment allocation29Summary of patient behaviour during trial30Patient 130Patient 231	recruitment in a local prison	27	Explanatory statement29Description of the participants in the Naltrexone Enhanced Addiction Treatment trial29Treatment allocation29Summary of patient behaviour during trial30Patient 130Patient 231	Chapter 4 Results	29	Treatment allocation29Summary of patient behaviour during trial30Patient 130Patient 231	Explanatory statement	29	Treatment allocation29Summary of patient behaviour during trial30Patient 130Patient 231		29	Summary of patient behaviour during trial30Patient 130Patient 231			Patient 1 30 Patient 2 31	Summary of patient behaviour during trial		Patient 2 31								
	24																																																																																																				
General practitioner implant insertion training, contract negotiation and approval Protracted contract negotiation with both general practitioner surgery's delayed recruitment start date at the Birmingham site25Miscommunication with the local Birmingham Research and Development office led to the necessary approvals being late25Delays in the time it took to train the general practitioners also led to delayed recruitment start date at the Birmingham site26Lack of referrals led to decreased recruitment26The loss of NHS inpatient clinics led to decreased referrals to the study No pre-existing referral pathway for the patient group hurt the study The expected referrals from the prison system never eventuated There was organisational inability to refer patients across trusts (Birmingham to Solihull)26Lack of referrals from third-sector providers26Patients27There was a substantial group of patients on opioid substitution treatment who wanted to join the study but could not lower their dose in time to become eligible27Protracted negotiations with the multiple levels of the Ministry of Justice, Her Majesty's Prison Service and a local prison27Chapter 4 Results29Explanatory statement29Description of the participants in the Naltrexone Enhanced Addiction Treatment trial Patient 130Patient 130Patient 231		24																																																																																																			
Protracted contract negotiation with both general practitioner surgery's delayed recruitment start date at the Birmingham site25Miscommunication with the local Birmingham Research and Development office led to the necessary approvals being late25Delays in the time it took to train the general practitioners also led to delayed recruitment start date at the Birmingham site26Lack of referrals led to decreased recruitment26The loss of NHS inpatient clinics led to decreased referrals to the study26No pre-existing referral pathway for the patient group hurt the study26The expected referrals from the prison system never eventuated26Lack of referrals from third-sector providers26Patients27There was a substantial group of patients on opioid substitution treatment who wanted to join the study but could not lower their dose in time to become eligible27Problems in the prison setting27Protracted negotiations with the multiple levels of the Ministry of Justice, Her Majesty's Prison Service and a local prison led to lengthy delays27Ideological differences concerning naltrexone use led to a complete stop of recruitment in a local prison29Summary of patients behaviour during trial30Patient 130Patient 130Patient 231	New third-sector providers were unable to engage in research	25																																																																																																			
recruitment start date at the Birmingham site25Miscommunication with the local Birmingham Research and Development office led to the necessary approvals being late25Delays in the time it took to train the general practitioners also led to delayed recruitment start date at the Birmingham site26Lack of referrals led to decreased recruitment26The loss of NHS inpatient clinics led to decreased referrals to the study26No pre-existing referral pathway for the patient group hurt the study26The expected referrals from the prison system never eventuated26Lack of referrals from third-sector providers26Patients27There was a substantial group of patients on opioid substitution treatment who wanted to join the study but could not lower their dose in time to become eligible27Problems in the prison setting27Prison Service and a local prison led to lengthy delays27Ideological differences concerning naltrexone use led to a complete stop of recruitment in a local prison29Explanatory statement29Summary of patient behaviour during trial30Patient 130Patient 231	General practitioner implant insertion training, contract negotiation and approval	25																																																																																																			
Miscommunication with the local Birmingham Research and Development office led to the necessary approvals being late25Delays in the time it took to train the general practitioners also led to delayed recruitment start date at the Birmingham site26Lack of referrals led to decreased recruitment26The loss of NHS inpatient clinics led to decreased referrals to the study26No pre-existing referral pathway for the patient group hurt the study26The expected referrals from the prison system never eventuated26Lack of referrals from third-sector providers26Patients27There was a substantial group of patients on opioid substitution treatment who wanted to join the study but could not lower their dose in time to become eligible27Problems in the prison setting27Protracted negotiations with the multiple levels of the Ministry of Justice, Her Majesty's Prison Service and a local prison led to lengthy delays27Ideological differences concerning naltrexone use led to a complete stop of recruitment in a local prison29Summary of patient behaviour during trial Patient 130Patient 231	Protracted contract negotiation with both general practitioner surgery's delayed																																																																																																				
to the necessary approvals being late25Delays in the time it took to train the general practitioners also led to delayed recruitment start date at the Birmingham site26Lack of referrals led to decreased recruitment26The loss of NHS inpatient clinics led to decreased referrals to the study26No pre-existing referral pathway for the patient group hurt the study26The expected referrals from the prison system never eventuated26There was organisational inability to refer patients across trusts (Birmingham to Solihull)26Lack of referrals from third-sector providers26Patients27There was a substantial group of patients on opioid substitution treatment who wanted to join the study but could not lower their dose in time to become eligible27Problems in the prison setting27Problems in the prison led to lengthy delays27Ideological differences concerning naltrexone use led to a complete stop of recruitment in a local prison29Description of the patients in the Naltrexone Enhanced Addiction Treatment trial Patient 120Summary of patient behaviour during trial Patient 230Patient 231	recruitment start date at the Birmingham site	25																																																																																																			
Delays in the time it took to train the general practitioners also led to delayed recruitment start date at the Birmingham site26Lack of referrals led to decreased recruitment26The loss of NHS inpatient clinics led to decreased referrals to the study26No pre-existing referral pathway for the patient group hurt the study26The expected referrals from the prison system never eventuated26There was organisational inability to refer patients across trusts (Birmingham to Solihull)26Lack of referrals from third-sector providers26Patients27There was a substantial group of patients on opioid substitution treatment who wanted to join the study but could not lower their dose in time to become eligible27Problems in the prison setting27Protracted negotiations with the multiple levels of the Ministry of Justice, Her Majesty's Prison Service and a local prison led to lengthy delays Ideological differences concerning naltrexone use led to a complete stop of recruitment in a local prison29Explanatory statement Description of the paticipants in the Naltrexone Enhanced Addiction Treatment trial 2929Summary of patient behaviour during trial Patient 130Patient 231	Miscommunication with the local Birmingham Research and Development office led																																																																																																				
recruitment start date at the Birmingham site26Lack of referrals led to decreased recruitment26The loss of NHS inpatient clinics led to decreased referrals to the study26No pre-existing referral pathway for the patient group hurt the study26The expected referrals from the prison system never eventuated26There was organisational inability to refer patients across trusts (Birmingham to Solihull)26Lack of referrals from third-sector providers26Patients27There was a substantial group of patients on opioid substitution treatment who wanted to join the study but could not lower their dose in time to become eligible27Problems in the prison setting27Problems in the prison setting27Protracted negotiations with the multiple levels of the Ministry of Justice, Her Majesty's Prison Service and a local prison led to lengthy delays Ideological differences concerning naltrexone use led to a complete stop of recruitment in a local prison29Explanatory statement Description of the participants in the Naltrexone Enhanced Addiction Treatment trial Patient 1 Patient 229	to the necessary approvals being late	25																																																																																																			
recruitment start date at the Birmingham site26Lack of referrals led to decreased recruitment26The loss of NHS inpatient clinics led to decreased referrals to the study26No pre-existing referral pathway for the patient group hurt the study26The expected referrals from the prison system never eventuated26There was organisational inability to refer patients across trusts (Birmingham to Solihull)26Lack of referrals from third-sector providers26Patients27There was a substantial group of patients on opioid substitution treatment who wanted to join the study but could not lower their dose in time to become eligible27Problems in the prison setting27Problems in the prison setting27Protracted negotiations with the multiple levels of the Ministry of Justice, Her Majesty's Prison Service and a local prison led to lengthy delays Ideological differences concerning naltrexone use led to a complete stop of recruitment in a local prison29Explanatory statement Description of the participants in the Naltrexone Enhanced Addiction Treatment trial Patient 1 Patient 229	Delays in the time it took to train the general practitioners also led to delayed																																																																																																				
Lack of referrals led to decreased recruitment26The loss of NHS inpatient clinics led to decreased referrals to the study26No pre-existing referral pathway for the patient group hurt the study26The expected referrals from the prison system never eventuated26There was organisational inability to refer patients across trusts (Birmingham to Solihull)26Lack of referrals from third-sector providers26Patients27There was a substantial group of patients on opioid substitution treatment who wanted to join the study but could not lower their dose in time to become eligible27Problems in the prison setting27Protracted negotiations with the multiple levels of the Ministry of Justice, Her Majesty's Ideological differences concerning naltrexone use led to a complete stop of recruitment in a local prison29Explanatory statement29Description of the participants in the Naltrexone Enhanced Addiction Treatment trial reatment allocation29Summary of patient behaviour during trial Patient 230Patient 130Patient 231		26																																																																																																			
No pre-existing referral pathway for the patient group hurt the study26The expected referrals from the prison system never eventuated26There was organisational inability to refer patients across trusts (Birmingham to Solihull)26Lack of referrals from third-sector providers26Patients27There was a substantial group of patients on opioid substitution treatment who wanted to join the study but could not lower their dose in time to become eligible27Problems in the prison setting27Protracted negotiations with the multiple levels of the Ministry of Justice, Her Majesty's Prison Service and a local prison led to lengthy delays27Ideological differences concerning naltrexone use led to a complete stop of recruitment in a local prison29Explanatory statement29Description of the participants in the Naltrexone Enhanced Addiction Treatment trial Pretent 129Summary of patient behaviour during trial30Patient 130Patient 231	5	26																																																																																																			
No pre-existing referral pathway for the patient group hurt the study26The expected referrals from the prison system never eventuated26There was organisational inability to refer patients across trusts (Birmingham to Solihull)26Lack of referrals from third-sector providers26Patients27There was a substantial group of patients on opioid substitution treatment who wanted to join the study but could not lower their dose in time to become eligible27Problems in the prison setting27Protracted negotiations with the multiple levels of the Ministry of Justice, Her Majesty's Prison Service and a local prison led to lengthy delays27Ideological differences concerning naltrexone use led to a complete stop of recruitment in a local prison29Explanatory statement29Description of the participants in the Naltrexone Enhanced Addiction Treatment trial Pretent 129Summary of patient behaviour during trial30Patient 130Patient 231	The loss of NHS inpatient clinics led to decreased referrals to the study	26																																																																																																			
The expected referrals from the prison system never eventuated26There was organisational inability to refer patients across trusts (Birmingham to Solihull)26Lack of referrals from third-sector providers26Patients27There was a substantial group of patients on opioid substitution treatment who wanted to join the study but could not lower their dose in time to become eligible27Problems in the prison setting27Protracted negotiations with the multiple levels of the Ministry of Justice, Her Majesty's Prison Service and a local prison led to lengthy delays27Ideological differences concerning naltrexone use led to a complete stop of recruitment in a local prison29Explanatory statement29Description of the participants in the Naltrexone Enhanced Addiction Treatment trial Pretient 130Patient 130Patient 231																																																																																																					
There was organisational inability to refer patients across trusts (Birmingham to Solihull)26 26 26Lack of referrals from third-sector providers26Patients27There was a substantial group of patients on opioid substitution treatment who wanted to join the study but could not lower their dose in time to become eligible27Problems in the prison setting27Protracted negotiations with the multiple levels of the Ministry of Justice, Her Majesty's Prison Service and a local prison led to lengthy delays Ideological differences concerning naltrexone use led to a complete stop of recruitment in a local prison29Explanatory statement Description of the participants in the Naltrexone Enhanced Addiction Treatment trial Patient 1 Patient 129Summary of patient behaviour during trial Patient 230Patient 231																																																																																																					
Solihull)26Lack of referrals from third-sector providers26Patients27There was a substantial group of patients on opioid substitution treatment who wanted to join the study but could not lower their dose in time to become eligible27Problems in the prison setting27Problems in the prison setting27Protracted negotiations with the multiple levels of the Ministry of Justice, Her Majesty's Prison Service and a local prison led to lengthy delays Ideological differences concerning naltrexone use led to a complete stop of recruitment in a local prison29Explanatory statement29Description of the participants in the Naltrexone Enhanced Addiction Treatment trial Summary of patient behaviour during trial30Patient 1 Patient 231																																																																																																					
Lack of referrals from third-sector providers26Patients27Phere was a substantial group of patients on opioid substitution treatment who wanted to join the study but could not lower their dose in time to become eligible27Problems in the prison setting27Protracted negotiations with the multiple levels of the Ministry of Justice, Her Majesty's Ideological differences concerning naltrexone use led to a complete stop of recruitment in a local prison27Chapter 4 Results29Explanatory statement29Description of the participants in the Naltrexone Enhanced Addiction Treatment trial reatment allocation29Summary of patient behaviour during trial Patient 130Patient 130Patient 231		26																																																																																																			
Patients27There was a substantial group of patients on opioid substitution treatment who wanted to join the study but could not lower their dose in time to become eligible27Problems in the prison setting27Protracted negotiations with the multiple levels of the Ministry of Justice, Her Majesty's27Prison Service and a local prison led to lengthy delays Ideological differences concerning naltrexone use led to a complete stop of recruitment in a local prison27Chapter 4 Results29Explanatory statement29Description of the participants in the Naltrexone Enhanced Addiction Treatment trial Patient 130Patient 130Patient 231																																																																																																					
There was a substantial group of patients on opioid substitution treatment who wanted to join the study but could not lower their dose in time to become eligible27Problems in the prison setting27Protracted negotiations with the multiple levels of the Ministry of Justice, Her Majesty's27Prison Service and a local prison led to lengthy delays Ideological differences concerning naltrexone use led to a complete stop of recruitment in a local prison27Chapter 4 Results29Explanatory statement29Description of the participants in the Naltrexone Enhanced Addiction Treatment trial Patient 129Summary of patient behaviour during trial Patient 230Patient 231																																																																																																					
wanted to join the study but could not lower their dose in time to become eligible27Problems in the prison setting27Protracted negotiations with the multiple levels of the Ministry of Justice, Her Majesty's27Prison Service and a local prison led to lengthy delays27Ideological differences concerning naltrexone use led to a complete stop of recruitment in a local prison27Chapter 4 Results29Explanatory statement29Description of the participants in the Naltrexone Enhanced Addiction Treatment trial29Summary of patient behaviour during trial30Patient 130Patient 231		27																																																																																																			
Problems in the prison setting27Protracted negotiations with the multiple levels of the Ministry of Justice, Her Majesty's27Prison Service and a local prison led to lengthy delays27Ideological differences concerning naltrexone use led to a complete stop of recruitment in a local prison27Chapter 4 Results29Explanatory statement29Description of the participants in the Naltrexone Enhanced Addiction Treatment trial29Summary of patient behaviour during trial30Patient 130Patient 231		27																																																																																																			
Protracted negotiations with the multiple levels of the Ministry of Justice, Her Majesty's Prison Service and a local prison led to lengthy delays Ideological differences concerning naltrexone use led to a complete stop of recruitment in a local prison27Chapter 4 Results29Explanatory statement29Description of the participants in the Naltrexone Enhanced Addiction Treatment trial Prison29Summary of patient behaviour during trial Patient 1 Patient 230Patient 231																																																																																																					
Prison Service and a local prison led to lengthy delays27Ideological differences concerning naltrexone use led to a complete stop of recruitment in a local prison27Chapter 4 Results29Explanatory statement29Description of the participants in the Naltrexone Enhanced Addiction Treatment trial Treatment allocation29Summary of patient behaviour during trial Patient 1 230Patient 231		27																																																																																																			
Ideological differences concerning naltrexone use led to a complete stop of recruitment in a local prison27Chapter 4 Results29Explanatory statement29Description of the participants in the Naltrexone Enhanced Addiction Treatment trial29Treatment allocation29Summary of patient behaviour during trial30Patient 130Patient 231		77																																																																																																			
recruitment in a local prison27Chapter 4 Results29Explanatory statement29Description of the participants in the Naltrexone Enhanced Addiction Treatment trial29Treatment allocation29Summary of patient behaviour during trial30Patient 130Patient 231		27																																																																																																			
Chapter 4 Results29Explanatory statement29Description of the participants in the Naltrexone Enhanced Addiction Treatment trial29Treatment allocation29Summary of patient behaviour during trial30Patient 130Patient 231		27																																																																																																			
Explanatory statement29Description of the participants in the Naltrexone Enhanced Addiction Treatment trial29Treatment allocation29Summary of patient behaviour during trial30Patient 130Patient 231	recruitment in a local prison	27																																																																																																			
Explanatory statement29Description of the participants in the Naltrexone Enhanced Addiction Treatment trial29Treatment allocation29Summary of patient behaviour during trial30Patient 130Patient 231	Chapter 4 Results	29																																																																																																			
Treatment allocation29Summary of patient behaviour during trial30Patient 130Patient 231	Explanatory statement	29																																																																																																			
Treatment allocation29Summary of patient behaviour during trial30Patient 130Patient 231		29																																																																																																			
Summary of patient behaviour during trial30Patient 130Patient 231																																																																																																					
Patient 1 30 Patient 2 31	Summary of patient behaviour during trial																																																																																																				
Patient 2 31																																																																																																					

Patient 4 Patient 5	33 34
Patient 6	35
Self-reported heroin use for weeks 1–12	36
Combining urine screen log results with self-report for heroin and other substance use	37
Substance use in follow-up	46
First heroin lapse	47
Adherence to oral tablet	47
Withdrawal	47
Adverse events	48
Patient treatment guess	48
Clinician treatment guess	49
The CONSORT flow diagram	50
Chapter 5 Findings	51
Chapter 6 Discussion and conclusions	53
Limitations	53
Consideration of the findings	53
Implications for future research	54
Overall conclusion	54
Acknowledgements	55
References	57
Appendix 1 Medical history	59
Appendix 2 Urine screen results (based on urine screen log): heroin	61
Appendix 3 Urine screen results (based on urine screen log): other substances	65
Appendix 4 Self-report of other substance use for weeks 1–12 (based on 'substance use for last 7 days form')	67
Appendix 5 Oral dosing record	69
Appendix 6 Adverse events	71

List of tables

TABLE 1 Patient opioid use and treatment history	30
TABLE 2 Self-reported heroin use	37
TABLE 3 Patient 1 combined urine screen log results with self-report results	37
TABLE 4 Patient 2 combined urine screen log results with self-report results	39
TABLE 5 Patient 3 combined urine screen log results with self-report results	40
TABLE 6 Patient 4 combined urine screen log results with self-report results	42
TABLE 7 Patient 5 combined urine screen log results with self-report results	43
TABLE 8 Patient 6 combined urine screen log results with self-report results	45
TABLE 9 Self-reported substance use in follow-up	46
TABLE 10 Self-reported first heroin lapse	47
TABLE 11 Adverse events	48
TABLE 12 Patient treatment guess	48
TABLE 13 Clinician treatment guess	49
TABLE 14 Medical histories of the NEAT patients	59
TABLE 15 Concomitant medications of the NEAT patients	60
TABLE 16 Patient 1 urine screen results (heroin)	61
TABLE 17 Patient 2 urine screen results (heroin)	61
TABLE 18 Patient 3 urine screen results (heroin)	62
TABLE 19 Patient 4 urine screen results (heroin)	62
TABLE 20 Patient 5 urine screen results (heroin)	63
TABLE 21 Patient 6 urine screen results (heroin)	63
TABLE 22 Self-reported other substance use	67
TABLE 23 Oral dosage record (complete compliance dose is 350 mg)	69
TABLE 24 Adverse events	71

List of figures

FIGURE 1 Participants: patients	6
FIGURE 2 Template CONSORT flow diagram for NEAT trial	19
FIGURE 3 Patient 1's urine screen results for heroin, where $0 =$ negative for heroin, $1 =$ positive urine sample for heroin	30
FIGURE 4 Patient 1's urine screen results for heroin, where 0 = negative for heroin	31
FIGURE 5 Patient 2's urine screen results for heroin, where $0 =$ negative for heroin, $1 =$ positive urine sample for heroin	31
FIGURE 6 Patient 2's urine screen results for heroin, where 0 = negative for heroin	32
FIGURE 7 Patient 3's urine screen results for heroin, where $0 =$ negative for heroin, $1 =$ positive urine sample for heroin	32
FIGURE 8 Patient 3's urine screen results for heroin, where 0 = negative for heroin	33
FIGURE 9 Patient 4's urine screen results for heroin, where $0 =$ negative for heroin, $1 =$ positive urine sample for heroin	33
FIGURE 10 Patient 4's urine screen results for heroin, where 0 = negative for heroin	34
FIGURE 11 Patient 5's urine screen results for heroin, where $0 =$ negative for heroin, $1 =$ positive urine sample for heroin	34
FIGURE 12 Patient 5's urine screen results for heroin, where 0 = negative for heroin	35
FIGURE 13 Patient 6's urine screen results for heroin, where $0 =$ negative for heroin, $1 =$ positive urine sample for heroin	36
FIGURE 14 Patient 6's urine screen results for heroin, where 0 = negative for heroin	36
FIGURE 15 Patient 1's heroin use results over the 12-week treatment period (combining urine screen and self-report), where $0 = did$ not use heroin, $1 = used$ heroin	38
FIGURE 16 Patient 1's heroin use results over the 12-week treatment period (combining urine screen and self-report), where $0 = did$ not use heroin, $1 = used$ heroin	38
FIGURE 17 Patient 2's heroin use results over the 12-week treatment period (combining urine screen and self-report), where $0 = did$ not use heroin, $1 = used$ heroin	39
FIGURE 18 Patient 2's heroin use results over the 12-week treatment period (combining urine screen and self-report), where $0 = did$ not use heroin, $1 = used$ heroin	40

FIGURE 19 Patient 3's heroin use results over the 12-week treatment period (combining urine screen and self-report), where $0 = did$ not use heroin,	
1 = used heroin	41
FIGURE 20 Patient 3's heroin use results over the 12-week treatment period (combining urine screen and self-report), where $0 = did$ not use heroin, $1 = used$ heroin	41
FIGURE 21 Patient 4's heroin use results over the 12-week treatment period (combining urine screen and self-report), where $0 = did$ not use heroin, $1 = used$ heroin	42
FIGURE 22 Patient 4's heroin use results over the 12-week treatment period (combining urine screen and self-report), where $0 = did$ not use heroin, $1 = used$ heroin	43
FIGURE 23 Patient 5's heroin use results over the 12-week treatment period (combining urine screen and self-report), where $0 = did$ not use heroin, $1 = used$ heroin	44
FIGURE 24 Patient 5's heroin use results over the 12-week treatment period (combining urine screen and self-report), where $0 = did$ not use heroin, $1 = used$ heroin	45
FIGURE 25 Patient 6's heroin use results over the 12-week treatment period (combining urine screen and self-report), where $0 = did$ not use heroin, $1 = used$ heroin	46
FIGURE 26 Total weekly dose received by each patient (mg)	47
FIGURE 27 The CONSORT flow diagram for the NEAT study	50

List of boxes

BOX 1 Data collection

16

List of abbreviations

AE	adverse event	MHRA	Medicines & Healthcare products Regulatory Agency
CM	contingency management		<i>, , , , ,</i>
CONSORT	Consolidated Standards of Reporting Trials	NEAT	Naltrexone Enhanced Addiction Treatment
CRN	Clinical Research Network	NICE	National Institute for Health and Care Excellence
DNA	did not attend	NIHR	National Institute for Health
DSM-V	Diagnostic and Statistical Manual of Mental Disorders, Fifth Edition	NICIX	Research
	of Mental Disorders, Fifth Edition	NRES	National Research Ethics Service
ECG	electrocardiogram	OST	opioid substitution therapy
eCRF	electronic case report form	OUD	opioid use disorder
GAD	generalised anxiety disorder	PI	principal investigator
GP	general practitioner	PTSD	post-traumatic stress disorder
ID	identification	R&D	Research and Development
IMP	Investigational Medicinal Product	SAE	serious adverse event
ISRCTN	International Standardised Randomised Controlled Trial	SLaM	South London and Maudsely
	Number	SOP	standard operating procedure
KCL	King's College London	TMG	Trial Management Group
KCTU	King's Clinical Trials Unit	TSC	Trial Steering Committee
КНР-СТО	King's Health Partners Clinical	UDS	urine drug screen
	Trials Office	WTF	whole-time equivalent
MCCS	Minnesota Cocaine Craving Scale		

Plain English summary

The Naltrexone Enhanced Addiction Treatment study was designed to compare two different methods of administering a drug called naltrexone in patients with heroin addiction problems seeking help to prevent heroin relapse. Naltrexone is routinely available in clinical practice in a tablet form and works by blocking the pleasant effects of heroin. However, in tablet form, the effects of naltrexone do not last long and often patients forget to take their medicine. This study attempted to compare the oral form of naltrexone with a new long-acting form of naltrexone (released from an injected implant) to find out which form of the drug worked best for patients who were randomly assigned to receive it.

Scientific summary

Background

The Naltrexone Enhanced Addiction Treatment (NEAT) trial was for adults with a diagnosis of opioid use disorder [(OUD) as defined in the *Diagnostic and Statistical Manual of Mental Disorders*, Fifth Edition; the most common OUD being illicit heroin use in the UK setting) in the past year, who are detoxified (zero opioid tolerance) and are voluntarily seeking help to stay away from heroin. The primary purpose of the trial was to evaluate the clinical effectiveness and cost-effectiveness of the enhanced naltrexone relapse prevention therapy programme for the treatment of opioid use disorder following National Institute for Health and Care Excellence (NICE) guidelines [NICE. *Drug Misuse: Psychosocial Interventions*. Clinical Guideline (CG)51. London: NICE; 2007]. The NEAT trial was designed to evaluate two formulations of this medication: a 90-day implanted, long-acting form and a short-acting oral tablet form (the active comparator).

Objectives

Primary objectives

The aim of the NEAT study was to determine the clinical effectiveness and cost-effectiveness of enhanced naltrexone in the treatment of OUD, with the primary objective of answering the following questions:

- 1. Is extended-release naltrexone treatment more effective than placebo extended-release naltrexone at reducing heroin use?
- 2. Is extended-release naltrexone is more effective than oral naltrexone at reducing heroin use?
- 3. What is the relative cost-effectiveness of extended-release naltrexone and oral naltrexone treatment in terms of quality-adjusted life-years?
- 4. Is extended-release naltrexone more cost-effective than oral naltrexone in terms of quality-adjusted life-years gained?

Objectives 1 and 2 were assessed by urine drug screen (UDS)-verified abstinence from heroin. Objectives 3 and 4 were assessed using health-related quality of life measures.

Secondary objectives

The secondary objectives of NEAT were to:

- 1. compare treatment retention and medication and psychological intervention adherence rates among the extended-release naltrexone, oral naltrexone and placebo conditions
- contrast the extended-release naltrexone, oral naltrexone and placebo conditions on quality-of-life indices
- 3. contrast extended-release naltrexone, oral naltrexone and placebo conditions on:
 - heroin and cocaine craving
 - self-reported opioid, cocaine, amphetamine and benzodiazepine use (with past 48-hour abstinence verified via UDS)
 - alcohol use
 - injection health risk behaviours
 - psychological health (depression and anxiety symptoms)

[©] Queen's Printer and Controller of HMSO 2019. This work was produced by Strang *et al.* under the terms of a commissioning contract issued by the Secretary of State for Health and Social Care. This issue may be freely reproduced for the purposes of private research and study and extracts (or indeed, the full report) may be included in professional journals provided that suitable acknowledgement is made and the reproduction is not associated with any form of advertising. Applications for commercial reproduction should be addressed to: NIHR Journals Library, National Institute for Health Research, Evaluation, Trials and Studies Coordinating Centre, Alpha House, University of Southampton Science Park, Southampton SO16 7NS, UK.

- 4. document the safety of extended-release naltrexone and oral naltrexone
- 5. compare patterns of heroin relapse among the extended-release naltrexone, oral naltrexone and placebo conditions.

Methods

The NEAT trial was a definitive, two-centre, three-arm, parallel group, placebo-controlled, double-blind, double-dummy, Phase III randomised controlled trial. It evaluated and compared the effectiveness of oral naltrexone with implanted extended-release naltrexone as relapse prevention therapy for OUD. After a literature review and discussion with experts, the team selected 12 weeks as an optimum duration over which to deliver medication, the psychological intervention and the incentivised clinical attendance protocol. Primary and secondary outcomes were assessed after 12 weeks, with follow-up interviews after 16, 24 and 36 weeks.

The trial was double blind. Active and placebo oral medication were produced and encapsulated identically. Active and placebo implant devices were produced and packaged identically. Clinicians and research workers completing baseline, clinic attendance assessments and all follow-ups were blind to group allocation, as were patients and pharmacists. This design ensured that the study had a high level of both treatment integrity (delivery of the treatment as intended) and treatment differentiation (treatment conditions differed from one another in the intended manner). The trial had three groups:

- group A active extended-release naltrexone and placebo oral naltrexone
- group B placebo extended-release naltrexone and active oral naltrexone
- group C placebo extended-release naltrexone and placebo oral naltrexone

Results

Six patients were recruited and randomised into the NEAT trial. All patients were recruited from the London site by community referral. Three patients were randomised to double placebo, two patients were randomised to active extended-release naltrexone and oral naltrexone placebo, and one patient was allocated to extended-release naltrexone placebo and active oral naltrexone.

Two patients had no positive UDS samples for heroin during the 12-week treatment period, one patient had only one positive UDS sample and the remaining patients had two, six and eight positive UDS samples for heroin. All patients had at least one non-attendance at the clinic (range 1–14). Three patients self-disclosed using heroin during the 12-week treatment period and three patients reported that they did not use heroin during the treatment period. Four of the patients disclosed having a heroin lapse – three of these were during the 12-week treatment period (at 4–5 weeks from randomisation for all three) and one patient disclosed having a heroin lapse at 16 weeks after randomisation (during the follow-up period). Three patients did not take other substances during the 12-week treatment period and three patients were found to have taken other substances (cocaine, methadone, amphetamines, other opioids and benzodiazepine) during this time. Follow-up data on heroin and other substance use were incomplete at the study close.

Three of the patients reported pain at the site of the implant. One patient reported redness, swelling and pain 1 week after the date of the implant, and pus at the site of the implant 2 weeks after implantation. The second of these patients experienced intermittent burning and pain at the implant site, reported at 2 and 3–4 weeks after implantation, and the implant was reported to be unchanged at 5 weeks after implantation. The third of these patients reported swelling at the implant site 3 weeks after implantation. Three of the patients took all their study medication for the duration of the treatment period. Only one patient and one clinician were able to correctly guess the patient's treatment allocation (this happened to be for the same patient). No patients withdrew from the trial.

Limitations

It is not possible to reach firm conclusions from the observations on the small number of study participants who entered the study. This is a major limitation within this report. However, further understanding of the obstacles encountered and all elements included in the trial design will become available later from the ongoing qualitative investigation of the knowledge, attitudes and behaviour of the six study participants, or potential study participants, all clinical staff and other key individuals. The double-blind, double-dummy trial design was challenging in terms of arrangements to produce the supply of active and placebo treatments and also in terms of introducing this trial design to a treatment field that had not previously encountered it: however, once established, it was broadly understood and acceptable to many potential study participants as well as to staff. Considerable problems were encountered with the stipulated requirement of a validated 'detoxified' status prior to the initiation of the study naltrexone and the requirement for a consent cooling-off period, and also an additional delay awaiting the surgical implant procedure. Ways around these obstacles were developed, to some extent, to mitigate the problems. Difficulty in recruiting study participants on release from prison reduced the ability to apply this treatment to this potentially important patient population.

Conclusions for practice and research

The bolder trial design (double-blind, double-dummy, placebo-controlled) was challenging to prepare and to explain; however, once the implementation stage was reached, there appeared to be satisfactory acceptability to much of the patient population and clinical staff. However, major clinical and research procedural obstacles, alongside major upheaval to the organisation and delivery of treatment services across England, led to extremely poor levels of actual patient entry into the trial.

Implications for future research

It remains important to investigate the potential therapeutic value of the opiate antagonist naltrexone, and to compare the established oral form with the new ultra-long-acting depot implant formulations that have been developed, but for which no licensed products exist in Europe and on which research evidence in real-world clinical settings remains insufficient. Despite the small number of study participants recruited up to the point of the decision to close the NEAT trial, some tentative conclusions can be reached, which are relevant to potential future work. The blinding of the active/placebo medications appeared to be good. Self-report was not sufficient to detect instances of heroin use, although subsequent descriptions of lapse events yielded more data. Self-report plus urine analysis gave a fuller picture. Instances of lapsed heroin use were not necessarily followed by full relapse, and future work should consider the lapse–relapse relationship. Smoother navigation of recruitment, consent and procedures will be required if future trials of the same design are to be implemented. The prison release setting is an area that warrants special consideration for this treatment and could wisely be included in planning for a similar future trial.

Trial registration

This trial is registered as ISRCTN95809946.

Funding

This project was funded by the National Institute for Health Research Health Technology Assessment programme and will be published in full in *Health Technology Assessment*; Vol. 23, No. 3. See the NIHR Journals Library website for further project information.

[©] Queen's Printer and Controller of HMSO 2019. This work was produced by Strang *et al.* under the terms of a commissioning contract issued by the Secretary of State for Health and Social Care. This issue may be freely reproduced for the purposes of private research and study and extracts (or indeed, the full report) may be included in professional journals provided that suitable acknowledgement is made and the reproduction is not associated with any form of advertising. Applications for commercial reproduction should be addressed to: NIHR Journals Library, National Institute for Health Research, Evaluation, Trials and Studies Coordinating Centre, Alpha House, University of Southampton Science Park, Southampton SO16 7NS, UK.

Chapter 1 Introduction

Trial summary

What is the clinical effectiveness and cost-effectiveness of enhanced naltrexone in the treatment of opioid use disorder (OUD)? The Naltrexone Enhanced Addiction Treatment for Opioid Use Disorder (NEAT) trial was the first Phase III UK study to coalesce antagonist medication and behavioural interventions for the treatment of patients with heroin addiction problems.

The study was implemented in two specialist NHS outpatient addiction clinics in London and Birmingham (recruitment centres), each with formal links for research trials with a local university.

A total of 300 recently detoxified, formerly dependent heroin users were to be randomised to one of three treatments, which were to be received on site under supervision:

- 1. thrice-weekly oral active naltrexone tablets plus placebo extended-release naltrexone at the start of treatment
- 2. oral placebo naltrexone plus active extended-release naltrexone
- 3. oral placebo naltrexone plus placebo extended-release naltrexone.

Each condition was delivered over 12 weeks. All participants received standard NHS psychological interventions (weekly individual counselling) and a behavioural protocol incentivising clinic attendance to receive trial medication and complete research assessments.

The primary outcome measure was the number of heroin-negative urine drug screens (UDSs) in treatment (taken thrice weekly during the 12-week treatment phase of the trial; 36 UDSs in total). In addition to societal-focused health-related cost-effectiveness, secondary objectives related to treatment retention/ adherence, craving for heroin and cocaine, and monitoring of naltrexone and 6- β -naltrexol (the primary metabolite of naltrexone). Research worker-administered follow-up assessments were at 16, 24 and 36 weeks after the active 12-week treatment phase.

Background and rationale

The term 'opioids' refers to semisynthetic and synthetic analgesic compounds with similar properties to the group of psychoactive analgesic substances derived from the poppy plant, including opium, morphine and codeine. In England, 'street' heroin is the most harmful illegal opioid in the UK.¹ Illicit heroin makes the user feel intense euphoria. It has an aggressive dependence liability, the predominant symptom being compulsive drug use despite significant health and social harms.² Physiologically dependent users need to take heroin every day to avoid the onset of acutely unpleasant flu-like withdrawal symptoms. Users report experiencing intense feelings of wanting and needing to take heroin and find it very difficult to stop. Craving is considered a core symptom of addiction and a prime cause of relapse.³ Untreated, opioid dependence is a persistent and debilitating condition, associated with high social costs arising from drug misuse. The lives of most heroin addicts are disadvantaged in many ways and there is a strong link between heroin use and acquisitive crime. There is also an associated major public health burden owing to the acquisition and transmission of blood-borne viral infections in this population. Consequently, tackling the problem of opioid dependence is a high priority for the government and the NHS.

Most individuals presenting to specialist NHS community treatment clinics have established harmful illicit OUDs, almost all of which are related to street heroin use. However, the addition of cocaine dependence

[©] Queen's Printer and Controller of HMSO 2019. This work was produced by Strang *et al.* under the terms of a commissioning contract issued by the Secretary of State for Health and Social Care. This issue may be freely reproduced for the purposes of private research and study and extracts (or indeed, the full report) may be included in professional journals provided that suitable acknowledgement is made and the reproduction is not associated with any form of advertising. Applications for commercial reproduction should be addressed to: NIHR Journals Library, National Institute for Health Research, Evaluation, Trials and Studies Coordinating Centre, Alpha House, University of Southampton Science Park, Southampton SO16 7NS, UK.

adds considerable severity to individual cases, and this patient subgroup has a relatively poorer outcome than primary heroin users.⁴ Prior to the study's commission, there were 321,229 individuals in England with problems relating to heroin and/or crack cocaine use (corresponding to 9.4 per 1000 of the population aged 15–64 years in 2008/9⁵). In 2008/9, the combined use of heroin and cocaine was reported in 29% of patients admitted for treatment.⁶ Intravenous injection is the preferred route of administration for approximately one-third of heroin users, with associated risks of infection and overdose. There are also substantially elevated rates of mood disorders among heroin users compared with the general population,⁷ and after opioid detoxification, in addition to craving for heroin, patients often report a syndrome of anhedonia, including affective disorders (depression, dysphoria and anxiety). These symptoms may trigger recurrence in heroin use.⁸

The chronic relapsing nature of drug dependence means that helping a patient to achieve stable abstinence is often difficult. In the NHS, the frontline clinical response to heroin dependence is the prescription of a substitute (full or partial) μ -opioid agonist (oral methadone, oral buprenorphine hydrochloride or oral buprenorphine–naloxone medication) taken once daily in the context of case management and general counselling support. If the patient receives an appropriate prescribed dose of opioid agonist maintenance therapy, physiological tolerance to opioids is medically managed and there are usually no breakthrough withdrawal symptoms before the next dosing. Opioid substitution therapy (OST) medication is administered directly under clinical supervision or by the patient at home.

Properly delivered OST creates a platform for patients to receive structured psychosocial interventions. All patients are supported by a keyworker and may also receive structured psychosocial treatment if needed. A specified keyworker (a physician, psychologist or, more commonly, a nurse, social worker or trained non-medical drugs worker) takes the lead role in co-ordinating a patient's care. Through regular clinic appointments, the keyworker gives practical advice, applies psychological techniques to build motivation to reduce drug-related harms and organises access to community services as required. In around two-thirds of patients receiving substitution treatment, the prescribing physician maintains the patient on a stable daily dose for as long as is clinically indicated, and then supervises a gradual withdrawal to achieve opioid abstinence. In the remainder of cases, prescribing is of shorter duration, usually involving a gradual withdrawal of medication immediately following stabilisation.

However, not all patients derive a clinical benefit from OST. Some respond initially, then lapse to resumed heroin use during treatment; a minority deteriorate progressively during treatment. Some patients and clinicians prefer abstinence, rather than a maintenance approach from the outset, and some patients prefer to continue their personal recovery journey by withdrawing early from agonist therapy and receiving support for abstinence. Overall, reduced therapeutic engagement, ongoing or resumed street heroin and cocaine or amphetamine use, and variations in satisfaction with medication vary widely between programmes. Furthermore, some patients do not wish to receive OST. There are substantially elevated rates of mood disorders among heroin users compared with the general population,⁷ and, after opioid detoxification, in addition to craving for heroin, patients often report a syndrome of anhedonia, including affective disorders (depression, dysphoria and anxiety). These symptoms may trigger a recurrence in heroin use.⁸ Unfortunately, psychological supports have been shown not to be particularly effective at helping patients to maintain abstinence, and the NHS currently has no significant alternative treatment options.

The NEAT trial addressed this need and evaluated an μ -opioid antagonist using naltrexone as part of a relapse prevention maintenance programme for formerly opioid-dependent individuals who were seeking abstinence treatment. Naltrexone blocks the effects of any subsequently ingested heroin and prevents physical dependence. Naltrexone is used as a treatment for alcohol dependence by reducing craving for alcohol and the subjective reinforcement effects of drinking.⁹ For opioid dependence, naltrexone does not directly reduce the craving for heroin, but, in the absence of the physical effects of heroin, clinical studies of maintenance therapy indicate that the craving gradually attenuates.¹⁰ This highlights the importance of combining naltrexone with behavioural therapies to maintain abstinence.

Naltrexone is rapidly absorbed, metabolised by the liver and excreted in the urine with an elimination half-life of 4 hours (13 hours for the principal metabolite 6-β-naltrexol). Behaviourally, naltrexone blocks the euphoric effects of opioids. It has no psychoactive effect of its own and tolerance and dependence do not develop.¹¹ Clinical studies indicate that 50 mg of oral tablet naltrexone hydrochloride will block the pharmacological effects of 25 mg of intravenously administered heroin for a period of at least 24 hours. Doubling this dose provides a blockade for around 48 hours, and tripling the dose provides a pharmacological opioid blockade for approximately 72 hours. Depending on whether 1, 2 or 3 days elapse before a patient's next clinic visit to receive medication, a dose of 50 mg, 100 mg or 150 mg of oral naltrexone is prescribed. An open-ended and flexible approach to the dosing regimen and the duration of treatment is usually used in routine NHS practice with this medication. Patients may receive 50 mg of oral naltrexone each weekday, with a 100 mg dose on Saturday, or patients may receive 100 mg every other day, or 150 mg on Wednesday and 150 mg on Friday. This schedule is acceptable to patients, balances the level of attendance at the clinic required to collect research assessments, and was, therefore, used in this study.

Oral naltrexone has an excellent pharmacological profile as an opioid blocker. However, as a relapse prevention pharmacotherapy it has produced disappointing results. The main reason for this is that patients who succumb to cravings (or are otherwise motivated to use heroin) can relatively easily discontinue their medication and then return to heroin use. Consequently, retention has been shown to be poor in all but the most motivated or socially supported patients. There have been several meta-analyses. In 2006, Berglund *et al.*¹² reported on 10 studies of oral naltrexone versus control (seven placebo) and six studies of psychosocial/psychopharmacological interventions involving 1071 patients randomised to oral naltrexone maintenance therapy for OUD or a control. This review pointed to retention as the key variable in explaining the effectiveness of naltrexone. The studies with the highest retention in the experimental group had better results than the control group for differences in retention, opioid-positive UDSs, psychiatric symptoms and craving for heroin during the experimental period. Among these were those studies that incentivised clinic attendance for each dose by offering vouchers that could be exchanged for recovery-appropriate goods or services. In these trials, there was increased retention and a greater reduction in the number of opioid-positive UDSs.¹³

In 2007, Adi *et al.*¹⁴ reported on 26 studies with 940 participants. They concluded that the methodological quality of the reviewed trials was poor to moderate. The results suggested that oral naltrexone may be better than placebo in terms of retention in treatment, but overall this was not statistically significant. Among the trials including a contingency management element, the mean length of time patients stayed on naltrexone was 7.4 weeks, compared with 2.3–5.6 weeks on naltrexone treatment alone. Nevertheless, based on evidence and clinical experience, according to the National Institute for Health and Care Excellence (NICE) 'naltrexone is recommended as a treatment option in detoxified formerly opioid-dependent people who are highly motivated to remain in an abstinence programme'.¹⁵

Against the background of clinical evidence for oral naltrexone, there is a clear logic for a sustained-release formulation of naltrexone: it removes the need for the patient to remember to take the medication (usually either daily or thrice weekly). Medical products variously described by prefix as controlled, modified, slow, extended, sustained or prolonged-release (extended-release is the term used herein) are designed to reduce the frequency of dosing by modifying the rate of release and absorption of an active substance. Such products have been available for some time and have been used effectively to treat a wide range of clinical indications. First-generation products achieved modified release through intramuscular or subcutaneous injections of suspensions of insoluble drug complexes.

Chapter 2 Methods

Trial design

The NEAT trial was initiated as a 3-year, definitive, two-centre, three-arm, parallel-group, placebo-controlled, double-blind, double-dummy, Phase III randomised controlled trial. Its objective was to evaluate and compare the clinical effectiveness of oral naltrexone with implanted extended-release naltrexone as relapse prevention therapy for participants with OUD. After a literature review and discussion with experts, 12 weeks was selected as the optimum duration over which to deliver medication, the psychological intervention and the incentivised clinical attendance protocol. Primary and secondary outcomes were assessed after 12 weeks, with follow-up interviews after 16, 24 and 36 weeks.

The trial was designed as double blind. Active and placebo oral medication were produced and encapsulated identically. Active and placebo implant devices were produced and packaged identically. Clinicians and research workers completing baseline assessments, clinic attendance assessments and all follow-ups were blind to group allocation, as were patients and pharmacists. This design ensured that the study had a high level of both treatment integrity (delivery of the treatment as intended) and treatment differentiation (treatment conditions differed from one another in the intended manner). The trial had three groups (*Figure 1*):

- 1. group A active extended-release naltrexone and placebo oral naltrexone
- 2. group B placebo extended-release naltrexone and active oral extended-release naltrexone
- 3. group C placebo extended-release naltrexone and placebo oral naltrexone.

Research governance

The trial was co-sponsored by King's College London (KCL) and South London and Maudsley (SLaM) NHS Foundation Trust, with regulatory compliance oversight by the King's Health Partners Clinical Trial Office (KHP-CTO).

An ethics application was submitted to the Dulwich National Research Ethics Service (NRES) Committee London on 21 August 2014 and the NEAT trial received a favourable opinion on 22 September 2014 (reference number: 14/LO/1615). The protocol is available at www.journalslibrary.nihr.ac.uk/programmes/ hta/104601/#/.

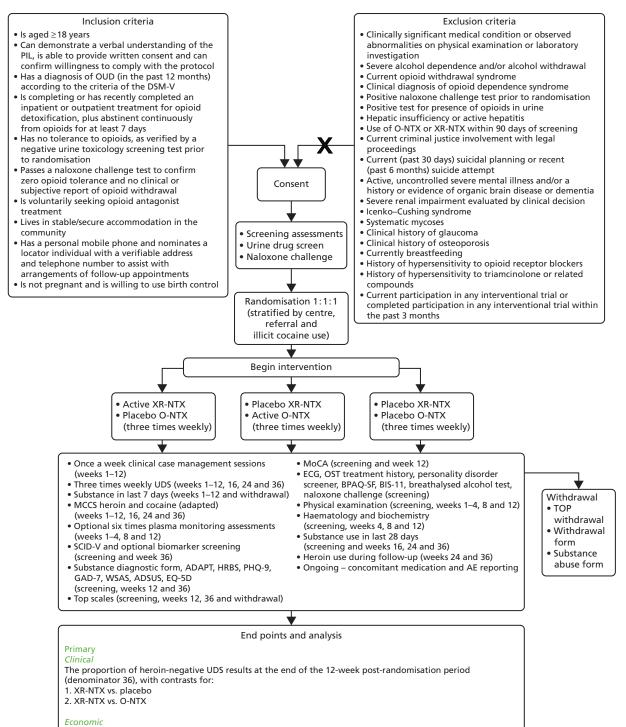
A submission was filed by the KHP-CTO with the Medicines & Healthcare products Regulatory Agency (MHRA) on 8 August 2014. The NEAT trial gained MHRA approval on 2 October 2014 and was given the reference number 28482/0014/001–0001.

To ensure transparency, the trial was registered with the International Standard Randomised Controlled Trial Number (ISRCTN) Registry on 12 January 2015 (ISRCTN95809946).

The National Institute for Health Research (NIHR) Clinical Research Network (CRN) Portfolio details high-quality clinical research studies that are eligible for support from the NIHR CRN in England. The trial was adopted on to the NIHR CRN Portfolio on 21 September 2015 and was issued the NIHR CRN Portfolio number 17950.

Global NHS permissions were obtained through the Integrated Research Application System on 10 November 2014 and local NHS permissions were obtained from each participating NHS trust. A clinical trial site agreement, based on the model agreement for non-commercial research in the health service, was signed by each participating NHS trust and the sponsor (KCL and SLaM).

[©] Queen's Printer and Controller of HMSO 2019. This work was produced by Strang *et al.* under the terms of a commissioning contract issued by the Secretary of State for Health and Social Care. This issue may be freely reproduced for the purposes of private research and study and extracts (or indeed, the full report) may be included in professional journals provided that suitable acknowledgement is made and the reproduction is not associated with any form of advertising. Applications for commercial reproduction should be addressed to: NIHR Journals Library, National Institute for Health Research, Evaluation, Trials and Studies Coordinating Centre, Alpha House, University of Southampton Science Park, Southampton SO16 7NS, UK.



Health-related quality of life estimated using the EQ-5D-5L and cost-effectiveness at 36 weeks

Secondary

Treatment retention; adherence; heroin and cocaine craving scores; self-reported opioid, cocaine, amphetamine, benzodiazepine (and their active class metabolites via urine drug screening) and alcohol use; injection health risk behaviours; psychological health (depression and anxiety symptoms); and health-related quality-of-life results over the 12 weeks from randomisation and at 1, 3 and 6 months' follow-up

FIGURE 1 Participants: patients. ADAPT, Addiction Dimensions for Assessment and Personalised Treatment; ADSUS, Alcohol & Drig adapted Adult Service Use Schedule; BIS, Barratt Impulsiveness Scale; BPAQ-SF, Buss–Perry Aggression Questionnaire-Short Form; DSM-V, *Diagnostic and Statistical Manual of Mental Disorders*, Fifth Edition; ECG, electrocardiography; EQ-5D, EuroQol-5 Dimensions; EQ-5D-5L, EuroQol-5 Dimensions, five-level version; GAD-7, Generalised Anxiety Disorder-7; HRBS, HIV Risk-taking Behaviour Scale; MCCS, Minnesota Cocaine Craving Scale; MoCA, Montreal Cognitive Assessment; O-NTX, oral naltrexone; PHQ-9, Patient Health Questionnaire-9 items; PIL, patient information leaflet; SCID-V, Structured Clinical Interview for Diagnostic and Statistical Manual of Mental Disorders, Fifth Edition; TOP, treatment outcomes profile; WSAS, Work and Social Adjustment Scale; XR-NTX, extended-release naltrexone. Following guidelines from the NIHR, a Trial Steering Committee (TSC), with a majority of independent members, was convened to oversee the trial on behalf of the funder (NIHR) and the sponsor (KCL and SLaM).

The TSC met at least annually during the trial and comprised an independent chairperson, an independent lay member (representing patient perspectives), independent clinicians (specialising in addictions), the chief investigator (JS) and the lead investigator (JM) representing the Trial Management Group (TMG).

Management of the trial

The trial manager was responsible for day-to-day management of the trial with support from the data manager and trial statistician. The TMG was responsible for overseeing day-to-day management of the trial and comprised the chief investigator (JS), the lead investigator (JM) and statisticians (JH and ER). The TMG met regularly throughout the trial to ensure adherence to the trial protocol and monitor the conduct and progress of the trial.

Design and development of the protocol

Clinicians (including doctors, nurses and key workers from the addictions field across the UK), as well as people who previously used drugs, were invited to discuss the trial protocol. This feedback was utilised by the applicants when designing and developing the protocol.

Amendments to the trial protocol

Following receipt of a favourable opinion of the trial protocol from the NRES on 22 September 2014, four substantial amendments were submitted and received favourable opinion.

In summary, these were as follows.

- 1. Amendment 1 (23 July 2015):
 - When reviewing the patient visit timeline the TMG realised that certain measures were not needed as often or at all. Electrocardiograms (ECGs) were deemed necessary only at baseline and the treatment outcomes profile and both the outcome rating scale and the session rating scale were not needed.
 - The TMG decided that comparing the patterns of heroin relapse between treatment arms among the extended-release naltrexone and the extended-release naltrexone and placebo conditions was needed, and this was added as a secondary end point.
 - It was noted in the investigator brochure that severe renal impairment was included in the list of contraindications but not in the protocol, so this was added as an exclusion criterion.
 - A new formula of placebo from the manufacturer was released so changes from the new investigational medicinal product dossier were added to the protocol. They included an amended version of the undesirable effects, which was added to the protocol and Patient Information Leaflet. The new description of the drug was added to the protocol too.
 - The telephone number of the emergency unblinding service was added to the protocol.
 - It was noted that the dosing level for the 'take away' period was incorrect and was deleted from the protocol.
 - It was no longer the case that, if a patient missed six consecutive appointments, the 14-day rule would apply, and this rule was deleted from the protocol.

[©] Queen's Printer and Controller of HMSO 2019. This work was produced by Strang *et al.* under the terms of a commissioning contract issued by the Secretary of State for Health and Social Care. This issue may be freely reproduced for the purposes of private research and study and extracts (or indeed, the full report) may be included in professional journals provided that suitable acknowledgement is made and the reproduction is not associated with any form of advertising. Applications for commercial reproduction should be addressed to: NIHR Journals Library, National Institute for Health Research, Evaluation, Trials and Studies Coordinating Centre, Alpha House, University of Southampton Science Park, Southampton SO16 7NS, UK.

- 2. Amendment 2 (13 August 2015):
 - The pharmacy indicated to us that a dosing leaflet was needed to instruct patients on the correct dosing instructions for the oral tablets taken in the trial.
- 3. Amendment 3 (8 December 2015):
 - Additional text was added to the 'Economic' section of the 'Primary Endpoints' section to reflect the clinical end points.
 - The 'Investigational Medicinal Product (IMP), Dosage and Route Of Administration' section had the words 'immediately following randomisation' deleted as there was no clinical reason for the implant to be given immediately after randomisation.
 - 'Plasma naltrexone' was added to the secondary end points as it was mentioned in the text of the 'plasma monitoring' section but not in the secondary objectives.
 - Reference to 'antipsychotics, anticonvulsants, antidepressants and anxiolytics' was removed in the 'Concomitant Medication' section as there was no evidence to support those types of drugs being prohibited medication.
 - The 48-hour minimum time period was removed from the consenting period to ensure that patients particularly those at risk of drug overdose were able to access the study more quickly.
 - The text in inclusion criterion 5 'a Morphone 2000 [opioid]' (Alere, Loughton, UK) was removed, as that type of UDS cup was no longer being used in the study.
 - The note about failing the naloxone challenge in criterion 6 of the inclusion criteria was changed from having a 1-month minimum time period during which a patient can return to a patient being able to return when it was clinically indicated. This was because there was no evidence that a 1-month minimum time period was required.
 - Exclusion criterion 2 was amended to make it clearer that patients were not to be excluded from the study if they fail the breathalyser test.
 - The text in exclusion criterion 4 'a Morphone 2000 [opioid]' was removed, as that type of UDS cup was no longer being used in the study.
 - In exclusion criterion 5, the word 'opiate' was replaced with the word 'opioid' as it was the more correct word to use in this instance.
 - Exclusion criterion 18 was amended as a result of concern about potentially vulnerable patients not having naltrexone to carry them through the screening period. Some potential patients needed naltrexone during the screening period as they would have recently been released from prison and the normal clinical practice was to give these patients naltrexone to prevent overdose. If they were not given naltrexone, the risk of overdose increases greatly.
 - Exclusion criterion 20 was amended to make the wording was more in line with clinical practice.
 - There was the addition of new exclusion criterion, number 22. This exclusion criterion was to stop patients entering this study if they were on other studies.
 - A 'Patient Identification Centres' section was added as to better reflect recruitment practices.
 - In the 'Primary Effectiveness Parameters' the analysis model was changed from an analysis of covariance model to a regression model.
- 4. Amendment 4 (11 March 2016):
 - The primary care sites [general practitioner (GP) practices] in the West Midlands trust were added as non-recruiting sites as they covered the GP practices that were administering the insertion of the naltrexone implant.
 - There was a change in the language of the exclusion criteria to allow for a holding dose of naltrexone if there was a length of time between randomisation and the start of treatment.
 - The recruitment flyer was added to help increase recruitment to the study.

Support costs

Trials with participants with addictions are challenging. Experienced staff were needed to be able to deal with the complicated issues of the population group. To this end, resource equivalent to 1.0 whole-time equivalent (WTE) band 7 research nurse, a 1.0 WTE band 8 research nurse and a 0.05 WTE clinician were budgeted into the cost of the trial.

Patient and public involvement

The original study proposal was reviewed and endorsed by a member of the public through INVOLVE-related activities. The former service user was a member of the Mental Health Research Network and became an independent member of the TSC. He provided input into the conduct of the trial, for example by reviewing literature to be given to patients and their families (e.g. patient information sheets and patient newsletters).

Site initiation

Site teams from all participating sites attended a site initiation meeting prior to the commencement of patient screening. The purpose of these meetings was to present the background and rationale for the NEAT trial and to discuss delivery of the protocol, including screening and recruiting patients, delivery of the treatment, data collection and validation, and safety monitoring. The operational challenges of conducting the trial at sites were discussed in detail, including strategies for ensuring effective communication within the unit. The principal investigator (PI) from each participating site was required to attend the meeting. If key research staff were unable to attend, or new staff came into post, additional site initiation meetings were conducted as required, either at sites or via teleconference. A standardised slide set from the site initiation meetings was circulated to facilitate internal training within a participating site.

Investigator site file

An investigator site file was provided to all participating sites. This contained all essential documents for the conduct of the trial and included the approved trial protocol; all relevant approvals (e.g. local NHS permissions); a signed copy of the clinical trial site agreement; the delegation of trial duties log; copies of the approved patient information sheets, patient consent form and personal/professional consultee agreement forms; and all standard operating procedures, for example for screening participants, for obtaining informed consent or consultee agreement, for randomising patients, for delivery of the intervention and for collecting and entering data on to the secure, dedicated, electronic case report form (eCRF). The site PI was responsible for maintaining the investigator site file. Responsible staff at sites were authorised to carry out trial duties (e.g. consenting, delivering the intervention) by the site PI on the delegation of trial duties log. This included a confirmation that the individual had been adequately training to carry out the specific duty.

Site management

Site monitoring visits

At least one routine monitoring visit was conducted by the KHP-CTO at all participating sites that recruited a patient during the trial. During the site visit, the investigator site file was checked for completeness, that is, that all essential documents were present, that the patient consent forms and personal/professional consultee agreement forms were checked to ensure that the relevant correctly completed form was present for every patient recruited into the trial and that patient case report forms were checked against the source data for accuracy and completeness. After the visit, the PI and site team were provided with a report summarising the documents that had been reviewed and the actions that were required by the site team. The site PI was responsible for addressing the actions and reporting back to the KHP-CTO. Additional visits were conducted on a risk-based approach, using recruitment rates, data quality and adherence to the protocol as central monitoring triggers.

[©] Queen's Printer and Controller of HMSO 2019. This work was produced by Strang *et al.* under the terms of a commissioning contract issued by the Secretary of State for Health and Social Care. This issue may be freely reproduced for the purposes of private research and study and extracts (or indeed, the full report) may be included in professional journals provided that suitable acknowledgement is made and the reproduction is not associated with any form of advertising. Applications for commercial reproduction should be addressed to: NIHR Journals Library, National Institute for Health Research, Evaluation, Trials and Studies Coordinating Centre, Alpha House, University of Southampton Science Park, Southampton SO16 7NS, UK.

Inclusion criteria

Inclusion criteria for the study were intended to be as close to clinical practice as possible. Each participant in the trial had to meet all the following criteria:

- be aged \geq 18 years
- be able to demonstrate a verbal understanding of the study patient information material, able to provide written consent and able to understand and confirm willingness to comply with the protocol
- have a diagnosis of OUD based on the criteria of the *Diagnostic and Statistical Manual of Mental Disorders,* Fifth Edition (DSM-V) in the past 12 months, as assessed at baseline
- be completing or have recently completed an inpatient or outpatient treatment for opioid detoxification or has been completely and continuously abstinent from all opioids for at least 7 days
- have no tolerance to opioids, as verified by a negative urine toxicology screening test prior to randomisation (using an instant result immunoassay device)
- pass a naloxone challenge test (to confirm zero opioid tolerance by demonstrating no clinical sign or subjective report of opioid withdrawal before randomisation and prior to implant procedure) (individuals failing screening were allowed to enter screening as clinically indicated)
- be voluntarily seeking opioid antagonist treatment for OUD
- live in stable/secure accommodation in the community
- have a personal (mobile/cellular) phone and are able to nominate at least one locator individual (e.g. a family member, friend or recovery mentor) with a verifiable address and a telephone number to assist with the arrangement of follow-up appointments as required
- if female, not be pregnant or breastfeeding and agree to use a birth control method [oral hormonal contraceptives, barrier (condom or diaphragm) or Nexplanon implant (Merck, Kenilworth, NJ, USA)] for the duration of the study.

Exclusion criteria

Otherwise eligible individuals who met any of the following criteria were excluded from the study:

- have a clinically significant medical condition or observed abnormalities on physical examination or laboratory investigation, including but not limited to:
 - uncontrolled hypertension
 - significant heart disease (including angina and myocardial infarction in past 12 months)
 - any ECG/cardiovascular abnormality that, in the investigator's judgement, is clinically significant
- suffer from severe alcohol dependence and/or alcohol withdrawal (by clinical assessment)
- currently undergoing opioid withdrawal syndrome
- test positive for presence of opioids in urine (i.e. indicating current opioid use) prior to randomisation (using an instant result immunoassay device)
- have a clinical diagnosis of opioid dependence syndrome (F11.2 on the DSM-5) with current physical dependence such that an antagonist medication (e.g. naloxone, naltrexone) could precipitate a withdrawal syndrome
- receive a positive naloxone challenge test at randomisation (confirming opioid use) or having an absence of a recorded result from a naloxone provocation test
- have acute hepatitis taken as clinical jaundice on examination and/or blood bilirubin level above the normal range for local reference criteria or aspartate aminotransferase or alanine aminotransferase levels (more than three times the upper limit of the normal range)
- have hepatic insufficiency (taken as more than three times the upper limit of the normal range of aspartate aminotransferase or alanine aminotransferase levels)
- have severe renal impairment evaluated by clinical decision

- have known Icenko-Cushing syndrome or require investigation if suspected Cushingoid features/symptoms
- have systemic mycoses
- have a clinical history of glaucoma
- have a clinical history of osteoporosis
- be pregnant, have a positive or unclear pregnancy test result, or intend to try to become pregnant during the study period or be sexually active without using a birth control method [oral hormonal contraceptives, barrier method (condom or diaphragm) or Nexplanon implant] for the duration of the trial
- be currently breastfeeding
- have a history of hypersensitivity to opioid receptor blockers (naloxone and naltrexone formulations) and other components of the formulation
- have a history of hypersensitivity to triamcinolone or related compounds
- be currently taking oral or depot naltrexone therapy or have been enrolled in any form of naltrexone therapy within 90 days prior to study screening, apart from treatment given by trial team between screening and the start of treatment
- be undergoing current criminal justice involvement with legal proceedings (not including current probation supervision) and, in the opinion of the clinical worker, an expectation that the participant would fail to complete the study protocol owing to reincarceration or relocation from the centre's catchment area
- be currently (past 30 day) suicidal planning or have recently (past 6 months) attempted suicide
- have an active, uncontrolled severe mental illness (e.g. psychosis, bipolar I disorder, schizoaffective disorder) and/or a history or evidence of organic brain disease or dementia that would compromise the participant's ability to comply with the study protocol
- be currently participating in any interventional trial or completed participation in any interventional trial (which in the view of the chief investigator might interfere with the NEAT trial) within the past 3 months.

Screening and recruitment

Following attendance at a site initiation meeting, screening and recruitment were commenced at participating units once the clinical trial site agreement had been signed and all necessary approvals were in place.

Potentially eligible patients were identified and approached by authorised members of staff about taking part in the trial. Information about the trial was provided to the patient, which included the purpose of the trial, the consequences of taking part or not, data security and funding of the trial. This information was also provided in a patient information sheet, along with the name and contact details of the local PI, which was given to the patient to read before making their decision to take part, or not, in the trial.

Informed consent

Potential participants were approached by a member of the clinical team. Each screening procedure was overseen by the centre PI or a medical officer reporting to the PI. Individuals failing screening were allowed to enter screening again as clinically indicated.

A study doctor or trial nurse implemented the enrolment procedure and obtained informed consent. If the taking of consent had been appropriately delegated to a non-physician, patients were offered the opportunity to speak with the study doctor, who documented that they had confirmed the patient's eligibility in the medical notes before the patient was randomised. The study information sheet was read to the potential participant and discussed to ensure that he/she fully understood the purpose and key conditions of the trial, what is required and the risks and benefits arising from taking part. Each interested participant received an informed consent document with participant information and was asked to read the information and ask questions.

[©] Queen's Printer and Controller of HMSO 2019. This work was produced by Strang *et al.* under the terms of a commissioning contract issued by the Secretary of State for Health and Social Care. This issue may be freely reproduced for the purposes of private research and study and extracts (or indeed, the full report) may be included in professional journals provided that suitable acknowledgement is made and the reproduction is not associated with any form of advertising. Applications for commercial reproduction should be addressed to: NIHR Journals Library, National Institute for Health Research, Evaluation, Trials and Studies Coordinating Centre, Alpha House, University of Southampton Science Park, Southampton SO16 7NS, UK.

If the patient wanted to participate, he or she was required to sign the informed consent document prior to the conduct of any study-specific clinical procedures. This document was witnessed and signed by the clinical worker.

In addition (and not a requirement of participation in the trial), participants were asked if they were also willing to participate in the collection of venous blood samples at intervals over the course of their treatment to enable the study of blood levels of naltrexone and its metabolites. If participants agreed to participate, a written record of their consent was additionally collected (as earlier). This was considered separately.

Randomisation and allocation procedure

Randomisation was requested by study sites online using a bespoke web-based randomisation system hosted at the King's Clinical Trials Unit (KCTU).

Once baseline assessments were complete, the individuals were randomised to one of the three treatment arms. Randomisation was at the patient level and was performed using an online randomisation system set up by the KCTU at the Institute of Psychiatry, Psychology & Neuroscience at KCL in London. Recruiting centre research staff randomised participants to one of the three arms of the study (ratio 1 : 1 : 1), stratifying by clinical centre, prison or community referral and recent cocaine use (yes or no), using randomly varying block sizes via the online randomisation system based at the KCTU.

Only study site staff authorised by the trial manager were given login details to the randomisation system. Authorised staff were allocated a username and password for the randomisation system. Once a patient was consented, all baseline data were collected and eligibility was confirmed, the staff member would log in to the randomisation system and enter the patient's details. Once randomised, the system automatically generated confirmation e-mails to key staff, with or without treatment allocation information depending on their role in the study.

Screening log

To enable full and transparent reporting for the trial, brief details of all patients who met the eligibility criteria or who met all of the inclusion criteria plus one or more of the exclusion criteria were recorded in the screening log. The reasons for eligible patients not being recruited were recorded, which included the patient declining the invitation to take part, the patient being excluded by the treating clinician and logistical reasons. No patient identifiers were recorded in the screening log.

Treatment groups

Three hundred recently detoxified, formerly dependent heroin users were to be randomised to one of three conditions to receive (on site and supervised) one of the following:

- 1. thrice-weekly oral active naltrexone tablets plus placebo extended-release naltrexone at the start of treatment; or
- 2. oral placebo plus active extended-release naltrexone; or
- 3. oral placebo naltrexone plus placebo extended-release naltrexone.

Each condition was delivered over 12 weeks. All participants received standard NHS psychological interventions (weekly individual counselling) and a behavioural protocol incentivising clinic attendance to receive trial medication and complete research assessments.

Dosing regimen

Oral medication was administered under direct supervision in the outpatient clinics on Mondays (100 mg), Wednesdays (100 mg) and Fridays (150 mg, a higher dose to last until Monday) for the first 4 weeks. Oral medication during weeks 1–4 was directly observed. Small doses were given as takeaway medication if clinic attendance was impossible (e.g. owing to court appearances or urgent hospital appointments). Contingent on good adherence during the first month, patients were able to self-administer oral medication in weeks 5–12, dispensed on a week-by-week basis and contingent on attendance at the clinic three times a week to complete research measures and return packaging and report dosing. If there were any adherence problems, the patient was supervised for 2 weeks and would return to self-administration if adherence improved.

The single iGen/Atral-Cipan device (iGen/Atral-Cipan, Castanheira do Ribatejo, Portugal) was administered on a day-patient basis by a centre doctor (a local GP or hospital physician) appropriately experienced in general practice minor surgical procedures. A clinical consultant with extensive experience in these procedures was secured to guide the training programme. The implant procedure took approximately 30 minutes in an appropriate clinical facility attached to each centre with one of the two trial nurses assisting. A single-use minor surgical pack was used for each procedure.

Each participant was scheduled to receive the following study interventions:

- 1 x iGen/Atral-Cipan (extended-release naltrexone) implant (765 mg) or matching placebo at day 0 of study week 1
- 3 x oral naltrexone tablets (2 x 50 mg, Monday and Wednesday; 3 x 50 mg, Friday) or matching placebo at day 0 of study week 1 (for 12 weeks), directly observed for the first 4 weeks and then patient reporting self-consumption for next 8 weeks when attending clinic to complete research measures (the higher dose given on Fridays was to cover the weekend period).

The oral placebo tablet had the same excipients as the active medication. The tablet core contains lactose anhydrous, lactose monohydrate, microcrystalline cellulose and magnesium stearate. Each tablet was film-coated with Opadry[®] II Yellow (Colorcon Ltd, Dartford, UK) and purified water phEUR.

Case management

• 1 × weekly standard clinical case management sessions (for 12 weeks) using mapping-based taskand goal-setting tools and a general relapse-prevention skills training and craving coping approach.

Participants received a package of best supportive care with 12 weekly sessions of practical, manual-guided, personal goal-setting and relapse-prevention oriented counselling with a clinic keyworker. Each patient also had appointments with their prescribing physician (the clinic centre PI) monthly or more frequently if required.

In NHS outpatient addiction clinics, each patient was assigned a keyworker to provide case management and to support the patient through their intervention pathway across regular clinic appointments. The keyworker gave practical advice and applied psychological techniques, building motivation to reduce drug-related harms and prevent relapse, and organised required access to community services. A practical goal-setting and relapse-prevention protocol was delivered based on node–link mapping techniques to provide an effective method of helping the patient identify personal goals and monitor tasks. Mapping is a counselling tool that has been adapted in the UK and reflects four key elements of the counselling process:

- 1. Communication using maps can provide a clear visual representation to help the communication skills of the patient.
- 2. Focus maps provide a way to cluster and summarise information to guide and focus a discussion and maintain attention. Evidence suggests that maps help counsellors and patients maintain their focus.

[©] Queen's Printer and Controller of HMSO 2019. This work was produced by Strang *et al.* under the terms of a commissioning contract issued by the Secretary of State for Health and Social Care. This issue may be freely reproduced for the purposes of private research and study and extracts (or indeed, the full report) may be included in professional journals provided that suitable acknowledgement is made and the reproduction is not associated with any form of advertising. Applications for commercial reproduction should be addressed to: NIHR Journals Library, National Institute for Health Research, Evaluation, Trials and Studies Coordinating Centre, Alpha House, University of Southampton Science Park, Southampton SO16 7NS, UK.

- 3. Producing ideas node–link maps can provide a strategy for idea generation and may also facilitate causal thinking by making patients examine what influences their behaviour or what may happen next. This process may be most useful when therapists and patients are struggling to remember details, or need a fresh approach.
- Memory memory for session information is related to the effectiveness of counselling. Node–link
 maps have been shown to enhance the recall of information in both educational and clinical settings.

Reinforcement protocol

Three weekly behavioural reinforcements to attend the clinic for oral naltrexone doses and to complete
assessments in each of the 12 weeks, with an ascending voucher-based schedule (contingent on
attendance and ingestion of medication).

Given the well-recognised problem of oral naltrexone adherence, a clinic attendance reinforcement protocol was used to maximise adherence to trial medication. This was as recommended by NICE.¹⁵ The theoretical model underpinning this approach is contingency management (CM), a form of behaviour therapy in which a tangible reinforcement, contingent on a sought behaviour, is elicited from a participant. This, in turn, increases the probability of a subsequent desired response. Research in the target populations indicated that one of the most effective protocols links each successive behaviour elicited with an increase in the level of reinforcement, thereby increasing motivation.

Effective CM interventions have the following features. First, the clinician arranges the environment so that target behaviours (e.g. drug abstinence, clinic attendance, medication compliance) are readily detected. Second, incentives are provided when the target behaviour is demonstrated. Third, incentives are withheld when the target behaviour does not occur. In addition to three randomised controlled trials of oral naltrexone compliance using CM techniques for opioid dependence, the meta-analysis by NICE indicates a medium to large effect.¹⁵

In the NEAT trial, an incentive was offered to each participant for attending the clinic. This was a trial nurse-administered, voucher-based reinforcement protocol, contingent on attendance to screening visits and then thrice-weekly during weeks 1–12 to provide urine samples and complete research measures. Participants received non-cash high-street store vouchers that could be exchanged for recovery-appropriate goods and services. Starting at a low level (£5 in value), the reinforcement value increased at a set rate for each attendance. If a participant attended for each of their 37 clinic appointments, they received vouchers worth a total of £400.

Outcome measures

Primary outcome measure

The primary outcome was the proportion of the thrice-weekly urine toxicology samples that were negative for heroin during the 12 weeks of treatment. The number of negative samples collected in the 12-week treatment period was used to calculate the proportion for each participant. The denominator, the maximum number of samples, was 36. A negative urine result was indicated by a negative result on a temperature-sensitive, instant-result immune assay urine drug test; this was a qualitative result.

Secondary outcome measures (for primary outcome paper)

- Treatment retention.
- Adherence to the oral study medication and psychological interventions, which can be ascertained via the dosing schedule and clinic visits for research measures.

- Heroin and cocaine craving scores [measured by the adapted Minnesota Cocaine Craving Scale (MCCS) and adapted MCCS for heroin] at weekly intervals from baseline to 12 weeks post randomisation, and at 12, 16, 24 and 36 weeks.
- Self-reported heroin, cocaine and benzodiazepine use (and their active class metabolites via urine drug screening). This was assessed during weeks 1–12 post randomisation using the 7-day drug and alcohol use self-report form. In the follow-up stage, data were to be collected at weeks 16, 24 and 36 for the 28 days prior to the visit using the 28-day drug and alcohol use self-report form.
- Alcohol use (measured same as above).
- Injection health risk behaviour [as measured by the HIV (human immunodeficiency virus) Risk-taking Behaviour Scale questionnaire at 12 and 36 weeks post randomisation; a total score is obtained for this measure] and psychological health (depression and anxiety symptoms) (as measured by Patient Health Questionnaire-9 items and Generalised Anxiety Disorder-7 questionnaire at baseline, 12 and 36 weeks post randomisation).
- Health-related quality of life (measured by the EuroQol-5 Dimensions, five-level version, and the Work and Social Adjustment Scale), collected at baseline and at 12 and 36 weeks post randomisation.
- Safety data and outcomes. Serious adverse events (SAEs) were to be defined in accordance with the EU Clinical Trials Directive.¹⁶

Safety monitoring

In each clinical recruitment site, patients were asked to give blood samples for liver function (hepatotoxicity) testing during screening and monthly over the course of active treatment (weeks 4, 8 and 12). Samples were analysed at the local hospital pathology service, with the following clinical biochemistry assays conducted: albumin, bilirubin, liver transaminases (aspartate aminotransferase/alanine aminotransferase/serum glutamic oxaloacetic transaminase/serum glutamic pyruvic transaminase) and transaminases.

Safety reporting followed the requirements described in The Medicines for Human Use (Clinical Trials) Regulation 2004: SI 2004/1031¹⁷ and the EU Directive 2001/20/EC.¹⁶ Each participant was given a study identification (ID) card, which described the trial and provided the following information: some cough and cold medicines containing opiates may not work as well as they should and alternatives are recommended, emergency pain relief following an accident may not be achieved using opiates, taking an extremely large dose of heroin to overcome naltrexone blockade could result in serious overdose, and there may be sensitivity to small doses of opiates after discontinuing naltrexone. The patient ID card listed telephone contact information to enable emergency unblinding. A 24-hour emergency code break was available through Emergency Scientific and Medical Services, London, UK.

It is possible that the naltrexone implant procedure led to local site infection or other complications. Prophylactic antibiotic medication was able to be used post surgery and participants were monitored and checked by the trial nurse on each clinic visit and by each centre PI (physician) each month. Site inflammation was man-managed on a case-by-case basis and potentially involved steroidal anti-inflammatory treatment. All SAEs and non-SAEs were identified.

All adverse events (AEs) were recorded in the eCRF and reported, as part of routine reporting throughout the trial, to the Data Monitoring and Ethics Committee and Research Ethics Committee. AEs that were assessed to be serious (i.e. prolonging hospitalisation or resulting in persistent or significant disability/incapacity), life-threatening or fatal – collectively termed SAEs – were reported to the KHP-CTO and reviewed by the PI. SAEs that were unspecified and considered to be possibly, probably or definitely related to the trial treatment were reported to the Research Ethics Committee within 15 calendar days of the event being reported.

Randomisation

Data were collected to enable patients to be randomised and included confirmation that the patient met all of the inclusion criteria and none of the exclusion criteria.

[©] Queen's Printer and Controller of HMSO 2019. This work was produced by Strang *et al.* under the terms of a commissioning contract issued by the Secretary of State for Health and Social Care. This issue may be freely reproduced for the purposes of private research and study and extracts (or indeed, the full report) may be included in professional journals provided that suitable acknowledgement is made and the reproduction is not associated with any form of advertising. Applications for commercial reproduction should be addressed to: NIHR Journals Library, National Institute for Health Research, Evaluation, Trials and Studies Coordinating Centre, Alpha House, University of Southampton Science Park, Southampton SO16 7NS, UK.

BOX 1 Data collection

The chief investigator acted as custodian for the trial data. The following guidelines were strictly adhered to:

- Patient data were anonymised.
 - All anonymised data were stored on a password-protected computer.
 - All trial data were stored in line with the Medicines for Human Use (Clinical Trials) Amended Regulations 2006¹⁸ and the Data Protection Act¹⁹ and archived in line with the Medicines for Human Use (Clinical Trials) Amended Regulations 2006¹⁸ as defined in the KHP-CTO Archiving standard operating procedure (SOP).
- Centre PIs ensured that all personnel were familiar and complied with these guidelines. Data management procedures for the trial were developed and overseen by the KCTU.

Baseline data were collected and entered by researchers in each study site prior to randomisation. Each participant was assigned a unique trial ID number via the InferMed MACRO (Elsevier, Amsterdam, the Netherlands) eCRF system hosted at the KCTU at the start of the assessment process. This number was written on all clinical assessment forms, datasheets and databases used to record participant data. Trial data were first entered on to paper source datasheets provided to each centre during the preparation phase. The research team endeavoured to minimise the use of paper. A hard copy of a record sheet linking patient identity, contact details and trial ID number (including medication pack number) for all participants was kept at each site. This was placed securely in a locked filing cabinet separate from datasheets. All data were kept secure and maintained in accordance with the requirements of the Data Protection Act and archived locally according to the KHP-CTO Archiving SOP and the host institution's additional procedures.

Baseline

The following data were collected at baseline to enable follow-up and to describe the patient population.

Patient demographics:

- age
- sex
- ethnicity.

Stratification factors:

- clinical centre
- prison or community referral
- cocaine use (yes or no).

Intervention period

Data were collected thrice weekly throughout the 12-week intervention period to monitor adherence to treatment allocation (active extended-release naltrexone and placebo oral naltrexone vs. placebo extended-release naltrexone and placebo oral naltrexone) and to describe and cost delivery of the intervention.

Follow-up

Participants completed their primary end point, the proportion of opioid-negative urine samples, at the end of the 12-week post-randomisation period (denominator 36). Urine samples were taken three times a week for 12 weeks.

Secondary outcome results were measured at 12 weeks from randomisation and at 16, 24 and 36 weeks' follow-up.

Data management

Data management was an ongoing process. Data entered by sites on to the eCRF were monitored and checked throughout the recruitment period to ensure that data were as complete and accurate as possible.

Two levels of data validation were incorporated into the eCRF. The first was to prevent obviously erroneous data from being entered, for example entering a date of birth that occurred after the date of randomisation. The second level involved checks for data completeness and any unusual data entered, for example a physiological variable, such as blood pressure, which was outside the predefined range. The KCTU could generate data validation reports, listing all outstanding data queries, at any time via the eCRF. The site PI was responsible for ensuring that all the data queries were resolved. Ongoing data entry and validation at sites was closely monitored by the trial manager and any concerns were raised with the site PI.

Sample size

Power calculation

Estimated treatment effect size and retention to guide the required number of participants for NEAT was based on best available trial evidence and meta-analysis. The trial was designed to compare the effectiveness of extended-release naltrexone and oral naltrexone on an intention-to-treat basis at 12 weeks post randomisation. There were two comparisons: extended-release naltrexone versus placebo and extended-release naltrexone versus oral naltrexone. Based on a 2007 *Health Technology Assessment* systematic review²⁰ and the naltrexone depot trial by Comer *et al.*,²¹ the following assumptions were made:

- 1. The mean percentage of heroin-free UDSs at 12 weeks post randomisation would be approximately 30% (0.30) in the placebo and oral naltrexone treatment arms, respectively, and 55% (0.55) in the extended-release naltrexone treatment arm. This would be measured with a denominator of 36, assuming missed screens are positive.
- 2. The standard deviations of the treatment groups would be of a similar magnitude.³ The common standard deviation was estimated to be 30.
- 3. The minimal clinically significant difference between the extended-release naltrexone and oral naltrexone/placebo groups would be a 25-point difference in percentage points observable at 12 weeks post randomisation, equating to an effect size of 0.8.
- 4. There would be an expected 40% attrition rate based on previous trial data.³
- To control for multiple comparisons in the analyses for the main report, the Bonferroni correction was applied to the significance level, reducing it by a factor 2. Thus, the significance level for primary analysis was to be considered at 2.5%.

Estimated required sample size

With an anticipated 0.8 effect size, a common standard deviation of 30, expected attrition at 40% and testing significance at 2.5%, a sample size of 300 participants randomised on a 1 : 1 : 1 basis to the three arms (100 participants in each arm) had 98% power to detect a 25-point difference in the percentage of heroin-negative urine samples for the planned comparisons of active treatment arm extended-release naltrexone versus placebo and active treatment arm extended-release naltrexone versus standard oral treatment oral naltrexone.

[©] Queen's Printer and Controller of HMSO 2019. This work was produced by Strang *et al.* under the terms of a commissioning contract issued by the Secretary of State for Health and Social Care. This issue may be freely reproduced for the purposes of private research and study and extracts (or indeed, the full report) may be included in professional journals provided that suitable acknowledgement is made and the reproduction is not associated with any form of advertising. Applications for commercial reproduction should be addressed to: NIHR Journals Library, National Institute for Health Research, Evaluation, Trials and Studies Coordinating Centre, Alpha House, University of Southampton Science Park, Southampton SO16 7NS, UK.

Data analysis plan

Analysis principles

Analyses were to be carried out by the trial statistician (ER) who, was to remain blind whenever possible until the main analyses had been completed. In the first instance, data were to be analysed under intention-to-treat assumptions (i.e. analyse all those with data in groups as randomised irrespective of treatment received). Per-protocol analyses were then to be conducted to determine the influence of non-compliers. The significance level was to be 2.5% (two-sided) for the primary outcome analysis and 5% (two-sided) for secondary outcome analyses. Group difference estimates and associated confidence intervals were to be reported.

Data description

For progress reports to the Data Monitoring and Ethics Committee and the TSC, the Consolidating Standards of Reporting Trials (CONSORT) flow diagram was constructed (*Figure 2* and see *Figure 27*).² This included the number of eligible patients, the number of patients agreeing to enter the trial, the number of patients refusing, and, by treatment arm, the number of patients not/inadequately/adequately treated or compliant/ non-compliant, the number of patients continuing through the trial, the number of patients withdrawing, the number of patients lost to follow-up and the numbers of patients excluded/analysed.

Planned analysis of primary outcome

The proportions of opioid-negative urine samples at the end of the study period (denominator 36) were to be analysed using general(ised) linear models, adjusted for treatment arm and stratification factors (centre, referral and recent cocaine use) modelled as fixed effects, with summary estimates for extended-release naltrexone versus placebo, and extended-release naltrexone versus oral naltrexone. The binomial distribution is the natural choice for analysing proportion data, but can be approximated only by a normal distribution for a large sample size. The assumptions for a linear regression may also not be met, and thus a general linear model may not be suitable. A logit transform may instead be required (using the logistic function) to model the proportion of negative urine samples. A small adjustment to the data (adding 0.5) may be required as there may be counts of 0 in the data.

It was proposed that urine samples be recorded as positive if patients did not attend (DNA) (or refused) clinic visits or refused to give urine samples. For other missing post-randomisation assessments, it was planned to implement multiple imputation based on chained equations [Stata[®] (StataCorp LP, College Station, TX, USA) command *ice*] to impute missing values for the urine samples, provided there was a reasonable assumption that the missing data mechanism was ignorable (i.e. at least 'missing at random').

Planned analysis of secondary outcomes

Treatment retention (time to withdrawal from trial treatment) for each arm was to be analysed as a time to event outcome. To begin with, the data were to be declared to be time to event using the 'stset' command in Stata. This entails specifying the failure variable and the dates when coming under and leaving observation. Cox regression (proportional hazards models) was to be used with right-censored time to event as the dependent variable and trial arm and prognostic variables (referral, cocaine use and study site) as explanatory variables. Censoring was to take place when a participant reached the end of the follow-up period. The assumptions of the Cox model were to be checked.

Adherence to treatment was to be described by the median and range of the number of clinic visits attended. A binary measure of adherence was to be constructed, in which adherence to treatment was to be classified as having taken at least half of their oral medication. Adherence rates were to be compared across the different treatment arms using a chi-squared analysis.

To assess the opioid, cocaine, amphetamine, benzodiazepine and alcohol use, the self-report and urine screening results had to be merged. Any report/evidence of drug use was taken (either on the self-report or the urine screen) as a positive result to form a binary variable. Each drug (heroin, cocaine, amphetamine and benzodiazepines and alcohol) was modelled as a separate outcome.

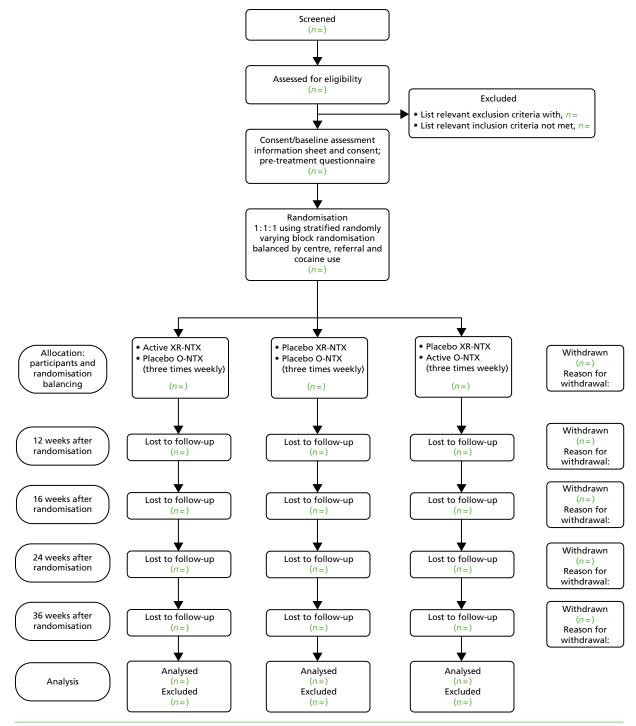


FIGURE 2 Template CONSORT flow diagram for NEAT trial. O-NTX, oral naltrexone; XR-NTX, extended-release naltrexone.

Treatment effects on all secondary outcomes that were measured repeatedly over the follow-up period (namely heroin and cocaine craving; self-reported heroin, cocaine, amphetamine, benzodiazepine and alcohol use; injection risk behaviours; and psychological health) were to be modelled using mixed-effects models, using generalisations of the linear mixed model to allow for non-normal data when necessary. These models would also be adjusted for the stratification factors. The mixed-effects models were to be fitted using maximum likelihood methods that are valid under the missing-at-random assumption. Exploratory moderator analyses were not to be considered for the primary publication.

[©] Queen's Printer and Controller of HMSO 2019. This work was produced by Strang *et al.* under the terms of a commissioning contract issued by the Secretary of State for Health and Social Care. This issue may be freely reproduced for the purposes of private research and study and extracts (or indeed, the full report) may be included in professional journals provided that suitable acknowledgement is made and the reproduction is not associated with any form of advertising. Applications for commercial reproduction should be addressed to: NIHR Journals Library, National Institute for Health Research, Evaluation, Trials and Studies Coordinating Centre, Alpha House, University of Southampton Science Park, Southampton SO16 7NS, UK.

Safety analyses were to be performed using chi-squared (Fisher's exact) tests to describe any differences between treatment arms. The potential AEs that were anticipated were to be summarised separately, such as overdose and infection of the implant site. The most frequent AEs were to be summarised by proportions in each treatment arm, along with corresponding risk differences and confidence intervals.

A generalised linear model was to be used to analyse treatment differences in specific AEs, such as opioid poisoning (heroin overdose) or hepatotoxicity. The statistical modelling would feature the outcome measure(s) as the dependent variable with stratification factors, clinically relevant variables and treatment group featuring as covariates.

Data analysis performed

Owing to the small number of patients recruited into the NEAT trial (six patients), the statistical analyses performed were exploratory/descriptive rather than inferential, and no statistical tests were performed. A CONSORT flow diagram was constructed (see *Figures 2* and *27*). This included the number of:

- patients screened
- eligible patients
- patients agreeing to enter the trial
- patients refusing to give samples by treatment arm
- patients not/inadequately/adequately treated or compliant/non-compliant
- patients continuing through the trial
- patients withdrawing
- patients lost to follow-up
- patients excluded/analysed.

Owing to the small numbers, baseline variables were described overall, rather than by treatment arm. The following baseline variables were described: age, sex, ethnicity, duration of addiction history, previous therapies and duration of treatment. The stratification variables, clinical centre and whether or not patients had used cocaine in the past 30 days were described. The following clinical measures were also described: DSM-IV criteria for major depressive disorder, post-traumatic stress disorder (PTSD), panic disorder or generalised anxiety disorder (GAD), medical history and concomitant medications.

The number of negative urine samples collected in the 12-week treatment period was used to calculate the proportion of negative urine samples for each participant, using a denominator of 36. For patients who DNA or refused clinic visits or to give urine samples, it was assumed that these samples were positive.

The lapse and relapse patterns of each patient (based on urine samples and self-report) were summarised numerically and presented graphically over the 36 urine samples taken during the study period. Owing to the small number of patients, Kaplan–Meier curves could not be used here. Self-reported heroin use was also examined over the 12-week treatment period. Adherence and lapse–relapse were summarised by trial arm.

The first heroin lapse was summarised for each patient who had a heroin lapse–relapse, in terms of the main reason that they used heroin and whether or not they used other opioids, cocaine, amphetamine-type stimulants, alcohol or benzodiazepines on that day. Heroin use post treatment was also summarised when available.

Adherence to the oral study medication was ascertained via the dosing schedule and clinic visits for research measures. A patient is classified as being 'compliant' if they take at least 50% of their oral study medication. Adherence to treatment was described by the median and range of the number of clinic visits attended. The number of therapy sessions attended by each patient was summarised.

Adverse events were summarised by intervention arm and time point, in particular implant site infections.

Patient treatment guess and the clinician's guess of the treatment for each patient (for both the implant and the tablets) were also summarised.

Economic evaluation

Given that implanted extended-release naltrexone is currently an unlicensed medication in Europe, and is more expensive than oral naltrexone, the relative cost-effectiveness of extended-release naltrexone and oral naltrexone treatments was to be assessed by including opportunity costs for stakeholders and comparing ratios of incremental opportunity costs (for all stakeholders) and incremental outcome (health-related quality of life). Costs of the study interventions and external health services and expenditure by the social and criminal justice sectors were to be combined with the primary clinical outcome measure and quality-adjusted life-years to produce incremental ratios that will determine relative cost and cost-effectiveness.

Economic outcome assessments were to be carried out after the 12-week treatment period and at the 36-week follow-up. The a priori primary economic outcome measure was to be quality-adjusted life-years using the EuroQol-5 Dimensions. The economic evaluation was to take a broad policy perspective, including costs borne by hospital and community health and social services and the criminal justice sector, plus the costs of criminal activity. Detailed information on the resources associated with the treatments, including study medications, equipment, dispensing services, urine tests, nurse time, and contact with key workers, medical, nurse and psychology staff, was to be collected from clinical records. Resources external to the clinics, including staffed/supported accommodation, hospital contacts, community health and social services, criminal justice sector resources and crimes committed, were to be collected in interviews with study participants at baseline, after the 12-week treatment period and at the 36-week follow-up.

© Queen's Printer and Controller of HMSO 2019. This work was produced by Strang *et al.* under the terms of a commissioning contract issued by the Secretary of State for Health and Social Care. This issue may be freely reproduced for the purposes of private research and study and extracts (or indeed, the full report) may be included in professional journals provided that suitable acknowledgement is made and the reproduction is not associated with any form of advertising. Applications for commercial reproduction should be addressed to: NIHR Journals Library, National Institute for Health Research, Evaluation, Trials and Studies Coordinating Centre, Alpha House, University of Southampton Science Park, Southampton SO16 7NS, UK.

Chapter 3 Problems

Acquisition of the ultra-long-acting naltrexone implant/depot injection and naltrexone oral tablet

Difficulty of sourcing naltrexone implant as two established companies already producing licensed product could not accommodate study requirements

The original contract date to start the NEAT study was 1 September 2012. Owing to protracted difficulties with sourcing IMP for the study, a contract start date variation was instituted and the contract start date was revised to 1 September 2014.

The original study was proposed using a Russian naltrexone implant called Prodetoxon (NPK ECHO, Moscow, Russia), which had the merit of being the only naltrexone implant for which any national licence had been granted. We had been assured by the company (Fidelity International, London, UK) that supplies of both the active implant and the placebo implant would be provided. However, as we moved forward with plans for actual implementation of the trial, we experienced repeated failure to provide information and a failure to deliver the products when requested. Communication difficulties came to a head and we were unable to elicit a response from the company via e-mail, telephone or by writing. As a result, the situation was reviewed with NIHR and it was agreed this was not a feasible basis on which to proceed.

The next option was to consider switching to the use of a depot injection version of naltrexone (Vivitrol), which had been licensed in the US for alcohol treatment and for which a licence for treatment of opiate addiction had also subsequently been obtained. Negotiations with the US company (Waltham, MA, USA) continued, with a view to securing donations of a supply of both the active depot injection and the placebo. However, the company was not willing to provide the requested trial supplies unless the planned trial design was changed. As discussions continued, the company made it clear that unless we were willing to change the study design, should we choose to purchase the active depot injection and manufacture a matched placebo for the trial independently, they would obstruct any efforts to purchase the necessary stock of depot injection. This was considered unacceptable and, in discussion with NIHR, the decision was made to seek an alternative product.

Less satisfactory options were explored with NIHR, such as removal of the double-blind, double-dummy design so that the study could proceed without any stock of placebo implant, but this was clearly a less satisfactory pathway and was not pursued.

Difficulties finding a manufacturer

We then set out to find a manufacturer of the specially produced naltrexone implants and placebo implants. This process was time-consuming, but we eventually found a manufacturer in the EU that met the required standards (iGen in Portugal). There was then further delay as the drug had to be manufactured rather than simply purchased off the shelf.

Difficulties with the scheduled supply of the oral naltrexone tablets

Unexpectedly, some difficulties were then experienced with the scheduled supply of the oral naltrexone tablets (which are licensed medicinal products in the UK and many other countries) when we were informed by the pharmaceutical company that it was uncertain whether or not it was going to continue to produce and supply the medication, as the quantities being prescribed were very low and hence the profit margins were not sufficient to maintain the business basis. This caused significant concern as the arrangements for placebo naltrexone tablets were based on the product from this particular manufacturer. An acceptable alternative arrangement for the supply of the oral naltrexone tablets from a different manufacturer was able to be organised quickly, and we were able to alter the arrangements for the oral placebo tablets so as to match the new supplier, but this took time and pushed back the recruitment start date.

[©] Queen's Printer and Controller of HMSO 2019. This work was produced by Strang *et al.* under the terms of a commissioning contract issued by the Secretary of State for Health and Social Care. This issue may be freely reproduced for the purposes of private research and study and extracts (or indeed, the full report) may be included in professional journals provided that suitable acknowledgement is made and the reproduction is not associated with any form of advertising. Applications for commercial reproduction should be addressed to: NIHR Journals Library, National Institute for Health Research, Evaluation, Trials and Studies Coordinating Centre, Alpha House, University of Southampton Science Park, Southampton SO16 7NS, UK.

Change in environment owing to retendering of trusts to third-sector providers

Retendering led to the loss of the Darlington site

A significant problem was the major distraction and destabilisation for all addiction treatment services in England caused by the extensive retendering and competitive tendering, and the associated contract negotiation and potential staff redundancy or staff transfer processes. Over the past few years, many community addiction services have been required to go through this retendering process, some on several occasions, whereby they are considered for possible continuity or, alternatively, for placement with another provider, such as a third-sector provider. The extent of the change is such that, as of 2015, more than half of all addiction services in England have been moved out of the NHS to a non-NHS third-sector provider organisation.

This has two profound implications for health-care research in England. First, it creates a major distraction and destabilisation of the clinical teams with whom we are endeavouring to negotiate secure commitment to participation in a challenging research trial for the next few years. This includes the possibility/reality of the original team failing to secure funding, plus the uncertainty of whether or not the new provider will have interest in continuing participation in the trial. This leads on to the second profound implication, which is that there is no/minimal history within these third-sector organisations of the expectations of participation in randomised trials, and no funding stream to support this. Moreover, in a competitive tendering environment, the expectation of additional commitment is generally considered unacceptable.

This retendering led to a major problem with the Darlington site, led by Dr Soraya Mayet. As the County Durham and Darlington NHS Foundation Trust was retendered to a third-sector provider, Dr Mayet had to move trust. She moved to the Humber NHS Foundation Trust, where she had a consultant post at her new site of Humber. This move appeared straightforward as she was still able to access referrals from local drug treatment services. However, it became clear to both Dr Mayet and us that the Humber cluster was not going to be able to recruit the expected 100 study participants over the assigned period. Dr Mayet and her research and development (R&D) office examined the local situation and they decided that they would not be able to secure even half of this number; accordingly, Dr Mayet was advised by her R&D office to withdraw from being a site for the NEAT trial. This loss of the third site was a large blow for the NEAT trial and a third site was never found to take the place of the Darlington/Humber site.

Retendering led to the Birmingham site having to move to a smaller catchment area

In August 2014 it was announced that Birmingham Drug Action Team, the largest such body in the UK, had decided to award the treatment contract to a new provider, starting in March 2015. There then followed a 6-month period in which the existing NHS provider had to organise the transfer of patients and a new provider had to start effectively from scratch in the city. This period was problematic, as many staff left their posts and were not replaced, and much of the clinical effort was devoted purely to keeping existing treatment provision running. The new treatment provider had an enormous task to take on 3500 OST prescriptions across the city while trying to recruit new staff, and struggled to find suitable buildings from which to deliver services.

In addition, the new provider was not a NHS provider, making governance arrangements for a CTIMP (Clinical Trial of an Investigational Madicinal Product) study extremely difficult. For example, there were no easily identifiable doctors to conduct the implant procedure, and no suitable and accredited premises in which to deliver it. All this meant that a large population of potential candidates were not available to the study.

Dr Ed Day moved to the neighbouring borough of Solihull, where the local NHS provider continued to run treatment services. Birmingham has a catchment area of 1 million people, whereas the catchment area of Solihull is 250,000 people, and so potential study participants were fewer. He also recruited in Wolverhampton, another neighbouring area with clinical services run by the NHS, which has a catchment

area of about 350,000 people. However, there were some delays in getting the site open, most importantly surrounding the implant procedure. Finding a doctor qualified in minor operations/surgical procedures was difficult but achieved for both sites, but the main delay came in getting them trained to conduct the implant procedure. Both GPs wanted to see the procedure performed, and this meant waiting for an implant to be fitted in London on a day that one or both could attend.

There was a demand for implants in Solihull, but the number of people exiting OST drug free was very low. The throughput was sufficiently low that co-ordinating all the elements of the research assessment, medical review and implant procedure was very difficult with low staffing levels and high case-loads.

New third-sector providers were unable to engage in research

New third-sector providers are nervous and not especially motivated about allowing or engaging in research and appear to have some fundamental misunderstandings of its role. It was hoped that the third-sector providers would identify patients, provide information about the study, advertise the opportunity to participate in the study (e.g. via posters in waiting rooms), or put potential participants in touch with the NEAT researchers. After much negotiation, the study was granted approval for the actions above by many third-sector providers but in practice we received no engagement.

Further to this, there seems to be a hurdle that cannot be overcome when dealing with third-sector providers in that they cannot provide indemnity cover for the site. This seems to be a death knell for research at sites run by third-sector providers. This is because the sponsors of a trial put together the protocol for everyone to follow. If everyone follows the protocol but there is still a SAE, then the sponsor's policy will cover the individuals regardless of whether they are NHS or private. If an individual was not to follow the protocol and caused bodily injury then it would be dealt with initially by the sponsor's insurance as a claim but then would be given back to the NHS, private sector or the individual. NHS employees have CNST (Clinical Negligence Scheme for Trusts) cover and non-NHS employees would have to have their own indemnity cover, but the third-sector providers we were dealing with did not have this cover.

General practitioner implant insertion training, contract negotiation and approval

Protracted contract negotiation with both general practitioner surgery's delayed recruitment start date at the Birmingham site

Owing to the nature of the extended-release naltrexone implant, a surgeon was required for the implant procedure. As the Birmingham site did not have a surgeon, GPs surgeries that had staff that could perform the implant procedure were found. As the GP surgeries were not part of the same trust as the Birmingham site, a subcontract between the sponsor, the site's trust and the GP was needed. This seemed simple but in practice took much longer, much longer than one would expect, and delayed the site from opening to recruitment.

Miscommunication with the local Birmingham Research and Development office led to the necessary approvals being late

Adding the GP surgeries to the R&D application led to a lengthy delay in R&D approval for the Birmingham site. There was a miscommunication with the R&D department of the Birmingham site whereby the study team was instructed to add the GPs as separate sites in the R&D application. These new GP sites needed to be added to the protocol, and, thus, a substantial amendment needed to be submitted both the head ethics board as well as the MHRA. The information given to the team was incorrect and, in fact, the GP surgeries did not need to be added as separate sites and simply could have fallen under the umbrella of both the Birmingham site and the Birmingham R&D submission. The time taken to create a separate R&D submission, to add the sites to the protocol, and to obtain the subsequent ethics and MHRA submissions was very considerable and led to the Birmingham site being very late to open.

[©] Queen's Printer and Controller of HMSO 2019. This work was produced by Strang *et al.* under the terms of a commissioning contract issued by the Secretary of State for Health and Social Care. This issue may be freely reproduced for the purposes of private research and study and extracts (or indeed, the full report) may be included in professional journals provided that suitable acknowledgement is made and the reproduction is not associated with any form of advertising. Applications for commercial reproduction should be addressed to: NIHR Journals Library, National Institute for Health Research, Evaluation, Trials and Studies Coordinating Centre, Alpha House, University of Southampton Science Park, Southampton SO16 7NS, UK.

Delays in the time it took to train the general practitioners also led to delayed recruitment start date at the Birmingham site

The training of the GPs who were to be performing the naltrexone implant procedure at the Birmingham site proved to be difficult. To perform the implant procedure, the GPs wanted to observe an implant procedure being performed. Without this observation of an implant procedure, the Birmingham site could not recruit. Low recruitment at the London site meant that the GPs had to wait a significantly long time to witness an implant procedure.

A private clinic that performs naltrexone implant procedures was approached but a bid to have the GPs attend the clinic was unsuccessful.

Lack of referrals led to decreased recruitment

The loss of NHS inpatient clinics led to decreased referrals to the study

With the change of environment in the addictions field leading to the close of NHS inpatient clinics, the NEAT trial lost its major referral pathway. This pathway was expected to bring most of the patients to the trial; we were unable to recover from its loss and this is one of the main reasons the trial failed. There was discussion at the time of the loss whether to continue with the trial or not, but it was decided by the TMG to push on.

No pre-existing referral pathway for the patient group hurt the study

The fact that in a community setting there was no referral pathway for people who wanted abstinence treatment led to fewer patients being referred to the study at the treatment centres. This was remedied in time, and at Lorraine Hewitt House (London, UK) this pathway was created during the study. But this lack of a pathway and then lack of a culture of referral led to many fewer referrals than we expected.

The expected referrals from the prison system never eventuated

After the loss of the NHS inpatient clinics it was expected that the prison system would be able to pick up the slack of these lost referrals. It was expected that any abstinent drug user in a prison local to the study sites, when released, would be sent directly to that site. The vulnerability of these patients because of their increased likelihood of overdose certainly led the study team to believe that these patients would need to attend a clinic straight after release. This referral pathway never eventuated and was another major reason why the trial failed.

There was organisational inability to refer patients across trusts (Birmingham to Solihull)

After Dr Ed Day had to move to the smaller Solihull Trust, the research team hoped that the larger, and now tendered by a third-sector provider, Birmingham Trust could refer patients to the Solihull Trust. This was not achievable because there was no way for the Solihull Trust to pay for the treatment of a Birmingham patient; thus, the third-sector provider would be out of pocket.

Lack of referrals from third-sector providers

After making good advances with the third-sector providers working in the addictions fields, the Research Oversight Group at one of the largest third-sector providers in the addictions field approved the study and the field workers for that third-sector provider could refer patients directly to the London site. This approval took many high-level talks between members of the TMG, including the chief investigator, and their upper management. After receiving this approval, it was expected that many patients would be referred to the London site, and potentially in the future the Solihull site. However, after this extensive work, no referrals were received from this third-sector provider.

We also achieved geographic expansion for referrals from colleagues in third-sector providers in other London boroughs. We had agreements in place with third-sector providers of community addictions services to refer patients to the study, but again, after extensive work with these organisations, no referrals came the way of the site.

Patients

There was a substantial group of patients on opioid substitution treatment who wanted to join the study but could not lower their dose in time to become eligible

As no referrals came from the community or prison populations, the clinics had to rely on abstinent patients in their own clinics. An analysis of the London site's screening log showed many patients who were still on methadone or buprenorphine and were not eligible for the study. A large number of these patients wanted to be abstinent, so the team had to wait for these patients to lower their doses to a point at which they could be eligible. These patients were known to the recruiting teams and were working their way down the doses needed to become abstinent. Owing to short staffing among the key workers at the site, patients did not always meet their own key workers and instead met covering key workers who were reluctant to reduce the dose of methadone and buprenorphine for a patient whom they had just met. It was difficult for these patients to reduce their dose to a point at which they were eligible for the study and no patients were recruited from this population group. If there was more time we would have captured the vast majority of this large patient group.

There was discussion within the team about using low-dose naltrexone alongside buprenorphine. It was proposed that patients are given a large dose of buprenorphine and a very low dose (i.e. 1 mg) naltrexone on the first day and no further buprenorphine, as the depot effect would last through at least the next 5 days, during which time the naltrexone dose would be steadily increased. Owing to time constraints, this treatment was not implemented, although it is food for thought for further research.

Problems in the prison setting

Protracted negotiations with the multiple levels of the Ministry of Justice, Her Majesty's Prison Service and a local prison led to lengthy delays

As prisons are not part of the NHS, the in-reach was limited. Dealing with the myriad levels of bureaucracy to get approval for the study led to time delays. It was only when the chief investigator, Professor John Strang, met with the governor of a local prison that permission was given for the study to be discussed with potential patients within the prison.

Ideological differences concerning naltrexone use led to a complete stop of recruitment in a local prison

The governor of a local prison further endorsed the trial and allowed NEAT posters to be placed around the prison. This allowed patients who were not aware of the trial to approach members of the prison staff to enquire about the trial. Further to that, permission was granted for research nurses to enter the prison to discuss the trial with prisoners. They themselves were able to personally give the prisoners a NEAT flyer, discuss the trial with them and then either book an appointment for the prisoner or even meet them at the gate to escort them to the clinic to begin the screening process. Following this news, the Lorraine Hewitt House team were to hire a nurse with the specific idea of going to the prison to meet potential patients, explain the trial to them and book appointments for them when they are released from prison. We thought this was a significant achievement for the study and we believed this would unlock many potential patients to be recruited. Unfortunately, a third-sector provider based in the prison believed that abstinence therapy was the best treatment and effectively blocked entry into the prison.

[©] Queen's Printer and Controller of HMSO 2019. This work was produced by Strang *et al.* under the terms of a commissioning contract issued by the Secretary of State for Health and Social Care. This issue may be freely reproduced for the purposes of private research and study and extracts (or indeed, the full report) may be included in professional journals provided that suitable acknowledgement is made and the reproduction is not associated with any form of advertising. Applications for commercial reproduction should be addressed to: NIHR Journals Library, National Institute for Health Research, Evaluation, Trials and Studies Coordinating Centre, Alpha House, University of Southampton Science Park, Southampton SO16 7NS, UK.

Chapter 4 Results

Explanatory statement

Following the Health Technology Assessment meeting held on 2 December 2016, in which the difficulties of recruiting participants to the trial were discussed, a decision was made that the NEAT trial should be closed with immediate effect, apart from the continuation of provision of trial treatment and data collection for study participants already recruited into the trial plus analysis and write-up. A later decision was made to conduct a qualitative investigation of the perspectives of potential and recruited study participants (patients) and other key stakeholders, including clinical staff, at the study sites, either as a separate report or as a publication of these findings, with conclusions being made available later.

A brief final report is shown below. No statistical tests were performed owing to the small number of patients recruited into the trial. A brief description of the participants and their outcomes is provided below.

Description of the participants in the Naltrexone Enhanced Addiction Treatment trial

Six patients were recruited into the NEAT trial. All patients were recruited from the London site by community referral. The first patient was recruited on 2 February 2016 and the last patient was recruited on 26 October 2016. The patients were recruited in February 2016, April 2016, August 2016 and October 2016 (three patients were recruited in October 2016). Patients received their implants and first dose of oral medication 1–5 days after they were randomised. The last date of patient follow-up was 27 February 2017 (a 16-week visit).

Four males and two females were enrolled in the study. The patient ages were 28, 30, 32, 38, 44 and 55 years. One patient was white and five patients were mixed race.

The duration of addiction history ranged from 2 to 18 years. Two patients had previously had methadone maintenance therapy, five patients had previously had buprenorphine maintenance therapy and one patient had previously used Suboxone (Reckitt Benckiser, Slough, UK; sublingual buprenorphine–naloxone combination tablet) (*Table 1*). Two patients had used cocaine in the past 30 days at the time of randomisation but were not taking cocaine in a significantly problematic or dependent manner such as to constitute criteria for exclusion. No patients had previously had naltrexone relapse prevention medication.

None of the patients met the Stuctured Clinical Interview for Diagnostic and Statistical Manual of Mental Disorders-IV criteria for major depressive episode, PTSD, panic disorder or GAD. Medical history and concomitant medications of the patients are summarised in *Appendix 1*.

Treatment allocation

Three patients (patients 1, 3 and 6) were allocated to extended-release naltrexone placebo and oral naltrexone placebo (double placebo). Two patients (patients 2 and 5) were allocated to active extended-release naltrexone and oral naltrexone placebo (oral placebo). One patient (patient 4) was allocated to extended-release naltrexone placebo (implant placebo) and active oral naltrexone.

[©] Queen's Printer and Controller of HMSO 2019. This work was produced by Strang *et al.* under the terms of a commissioning contract issued by the Secretary of State for Health and Social Care. This issue may be freely reproduced for the purposes of private research and study and extracts (or indeed, the full report) may be included in professional journals provided that suitable acknowledgement is made and the reproduction is not associated with any form of advertising. Applications for commercial reproduction should be addressed to: NIHR Journals Library, National Institute for Health Research, Evaluation, Trials and Studies Coordinating Centre, Alpha House, University of Southampton Science Park, Southampton SO16 7NS, UK.

	Treatment histo	ory				
Patient	Duration of addiction history (years)	Duration of treatment with methadone (years)	Methadone maintenance in past 12 months	Duration of treatment with buprenorphine (years) ^a	Buprenorphine maintenance in past 12 months	Other maintenance treatment for opiate dependence
1	9	7	Yes	7	No	Suboxone for 7 years – not used in past 12 months
2	9	-	_	0	Yes	
3	18	11	Yes	5	Yes	
4	2	-	-	0	Yes	
5	2	-	-	_	-	
6	9	-	-	1	Yes	

TABLE 1 Patient opioid use and treatment history

-, data not available.

a The patients provided the age at which they started each form of treatment, which may have been the same as their current age, and it is unknown how many months they had been on the treatment.

Summary of patient behaviour during trial

Patient 1

1

0

Patient 1 was on the double placebo and had 28 out of 36 negative UDSs (for heroin), no positive UDSs (for heroin) and eight DNAs (*Figures 3* and *4*; see also *Figures 15* and *16*). This gives a proportion of 0.78. This patient did not disclose using heroin in the 12-week treatment period (or any other substance). This patient did not have any positive urine samples for any other substances during the 12-week treatment period. However, this patient disclosed using heroin for 6 days in weeks 12–16, 28 days in weeks 17–20, 23 days in weeks 20–24 and 28 days in weeks 25–32 (as well as other substances in the follow-up period). They did not disclose using heroin in weeks 32–36. Patient 1 reported having their first lapse during week 16 and used heroin 'to feel less sad or bored'. They also took cocaine at this time (after heroin).

Patient 1 took all their study medication up to the end of week 8, missed two doses in week 9 and did not take their tablets in weeks 10–12.

1 2 3 4 5 6 7 8 9 10 11 12 13 14 15 16 17 18 19 20 21 22 23 24 25 26 27 28 29 30 31 32 33 34 35 36 Visit

FIGURE 3 Patient 1's urine screen results for heroin, where 0 = negative for heroin, 1 = positive urine sample for heroin. DNAs are shown as blanks.

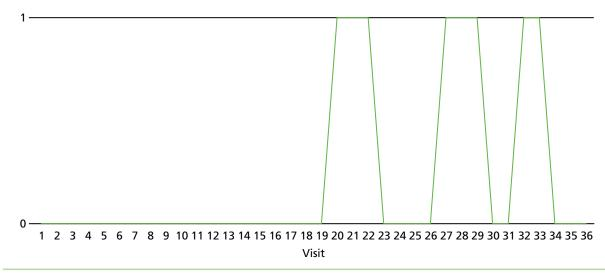


FIGURE 4 Patient 1's urine screen results for heroin, where 0 = negative for heroin. DNAs are shown as positive urine samples.

At week 16, patient 1 had a positive urine sample for benzodiazepine. At week 24 patient 1 had a positive urine sample for heroin, cocaine and methadone. At week 36 patient 1 had a positive urine sample for methadone.

Patient 1 overdosed on heroin 17 weeks after randomisation. This patient also experienced redness, swelling and pain at the implant site, reported 1 week after the date of implant. Patient 1 also had pus reported at the implant site 2 weeks after implantation.

Neither the patient nor the clinician correctly guessed the study participant's treatment allocation.

Patient 2

Patient 2 was on the active implant and oral placebo and had 34 out of 36 negative urine (for heroin), no positive urine (for heroin) and two DNAs (*Figures 5* and 6; see also *Figures 17* and *18*). This gives a proportion of 0.94 for the negative urine. This patient did not disclose using heroin in the 12-week period (or any other substance) and did not fill out a 'first heroin lapse' form. This patient did not have any positive urine samples for any other substances. This patient did not disclose using heroin in the follow-up period and did not have any positive urine samples in the follow-up period. Patient 2 took of all their study medication for all 12 weeks.

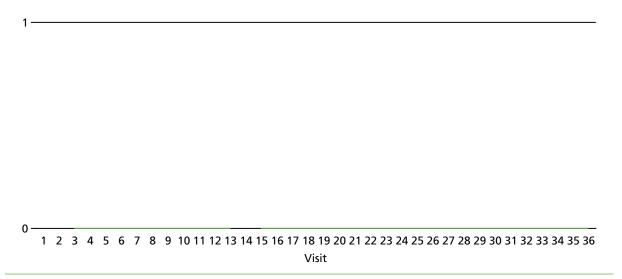


FIGURE 5 Patient 2's urine screen results for heroin, where 0 = negative for heroin, 1 = positive urine sample for heroin. DNAs are shown as blanks.

© Queen's Printer and Controller of HMSO 2019. This work was produced by Strang *et al.* under the terms of a commissioning contract issued by the Secretary of State for Health and Social Care. This issue may be freely reproduced for the purposes of private research and study and extracts (or indeed, the full report) may be included in professional journals provided that suitable acknowledgement is made and the reproduction is not associated with any form of advertising. Applications for commercial reproduction should be addressed to: NIHR Journals Library, National Institute for Health Research, Evaluation, Trials and Studies Coordinating Centre, Alpha House, University of Southampton Science Park, Southampton SO16 7NS, UK.

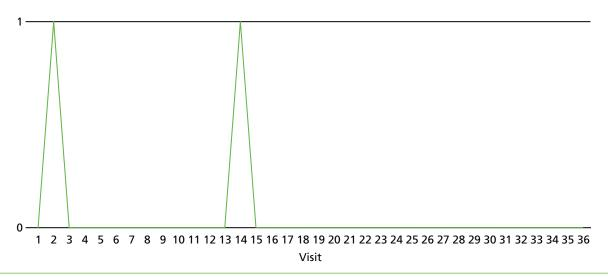


FIGURE 6 Patient 2's urine screen results for heroin, where 0 = negative for heroin. DNAs are shown as positive urine samples.

Patient 2 experienced intermittent burning and pain at the site of the implant, reported at 2 weeks, as well as at 26 days after the date of implant. The implant was reported to be unchanged at 5 weeks after implant date.

Neither the patient nor the clinician correctly guessed the patient's treatment allocation.

Patient 3

Patient 3 was on the double placebo and had 14 out of 36 negative urine samples (for heroin), 8 out of 36 positive urine samples for heroin and 14 DNAs (*Figures 7* and *8*; see also *Figures 19* and *20*). This gives a proportion of 0.39 negative urine samples. Patient 3 reported their first heroin lapse to have occurred during week 4 (30 days after randomisation) but did not have any positive urine samples or self-report of substance use. They stated that they used heroin at this time 'because they had already used something else' and reported consuming alcohol that day.

In week 5, patient 3 tested positive for heroin in the first two visits but did not self-report heroin use, and had a positive cocaine sample (they did not disclose cocaine use). They did disclose that they had used amphetamines later in the week (after the positive samples had occurred). In week 8 the patient did not attend the first two visits and had a positive urine sample for heroin (and cocaine) at the third visit, and

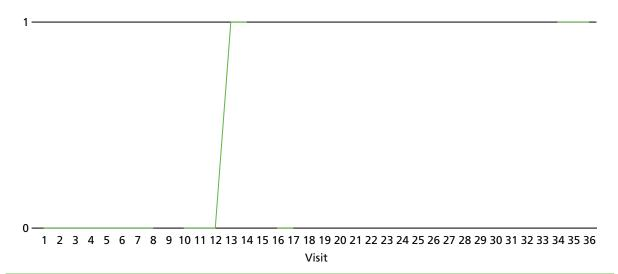


FIGURE 7 Patient 3's urine screen results for heroin, where 0 = negative for heroin, 1 = positive urine sample for heroin. DNAs are shown as blanks.

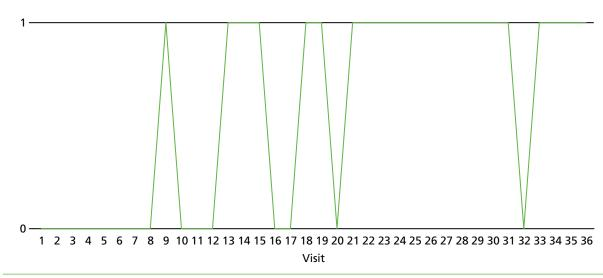


FIGURE 8 Patient 3's urine screen results for heroin, where 0 = negative for heroin. DNAs are shown as positive urine samples.

disclosed using heroin, other opioids and cocaine on days 4–7 of that week. In week 9 the patient did not attend twice for the visits, had one positive urine sample for heroin and cocaine, and self-reported using heroin every day that week and using cocaine on day 7. In week 12 all three visits had positive urine samples for heroin and the patient self-reported using heroin every day. The second and third visits had positive methadone urine samples and the patient self-reported using other opioids on days 5 and 6. Patient 3 used heroin, cocaine, crack cocaine, cannabis, benzodiazepine, methadone and alcohol in the follow-up period (only data up to week 24 available). Patient 3 took all their medication in weeks 1–4, missed two doses in week 5, missed four doses in week 6 and did not take any study medication for the remainder of the trial.

Both the patient and the clinician correctly guessed the patient's treatment allocation.

Patient 4

Patient 4 was on placebo implant and active oral medication. They had 31 out of 36 negative urine samples (for heroin), one positive urine sample (for heroin, in week 7) and four DNAs (*Figures 9* and *10*; see also *Figures 21* and *22*). This gave a proportion of 0.86 negative urine samples. This patient did not disclose using heroin in the 12-week period (or any other substance) and did not fill out a 'first heroin lapse' form. At screening, patient 4 had a positive urine screen for buprenorphine (sample 1). The remainder of their urine samples at screening were negative.

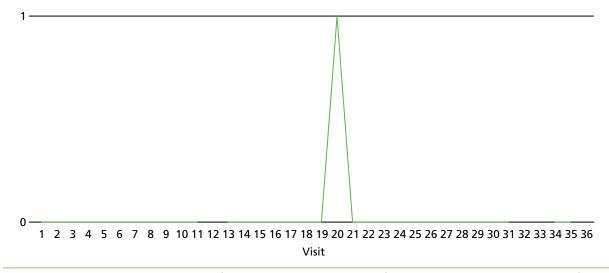
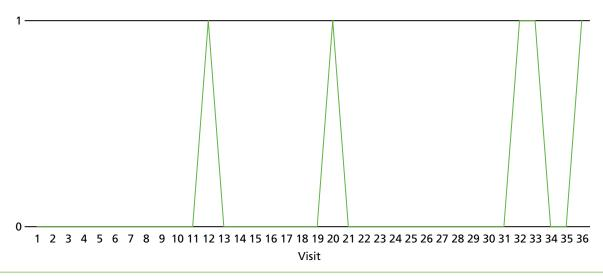
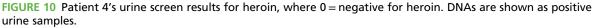


FIGURE 9 Patient 4's urine screen results for heroin, where 0 = negative for heroin, 1 = positive urine sample for heroin. DNAs are shown as blanks.

© Queen's Printer and Controller of HMSO 2019. This work was produced by Strang *et al.* under the terms of a commissioning contract issued by the Secretary of State for Health and Social Care. This issue may be freely reproduced for the purposes of private research and study and extracts (or indeed, the full report) may be included in professional journals provided that suitable acknowledgement is made and the reproduction is not associated with any form of advertising. Applications for commercial reproduction should be addressed to: NIHR Journals Library, National Institute for Health Research, Evaluation, Trials and Studies Coordinating Centre, Alpha House, University of Southampton Science Park, Southampton SO16 7NS, UK.





This patient did not have any other positive urine samples for any other substances. This patient did not disclose using heroin in the follow-up period and did not have any positive urine samples in the follow-up period (data only up to week 16 were available). Patient 4 took all of their study medication for all 12 weeks.

Neither the patient nor the clinician correctly guessed the patient's treatment allocation.

Patient 5

Patient 5 was on active implant and placebo oral medication. This patient had 20 out of 36 negative urine samples for heroin, two positive urine samples for heroin and 14 DNAs (*Figures 11* and *12*; see also *Figures 23* and *24*). This gave a proportion of 0.56 negative urine samples. At screening, patient 5 had a positive urine screen for heroin and cocaine.

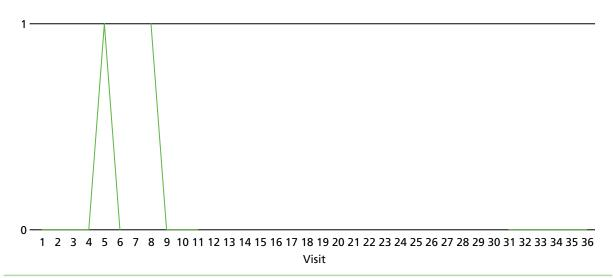
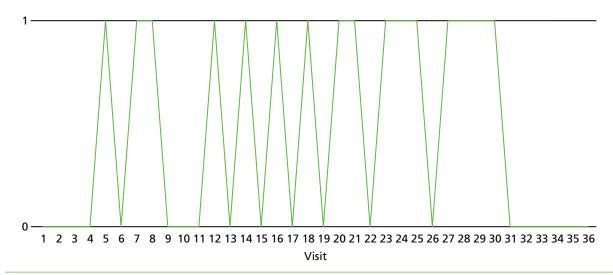
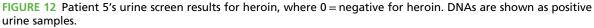


FIGURE 11 Patient 5's urine screen results for heroin, where 0 = negative for heroin, 1 = positive urine sample for heroin. DNAs are shown as blanks.





Patient 5 did not self-report using heroin during the 12-week treatment period (according to the self-report form for substance use in past 7 days), but did fill out a first heroin lapse form, which indicated a first lapse at the start of week 5. The reason the patient gave for this first lapse was 'to manage the effects of other drugs', and they used cocaine and alcohol before taking heroin on that occasion.

This patient did disclose using cocaine, amphetamines, other opioids and benzodiazepine during the 12-week treatment period. Patient 5 had 15 positive urine samples for cocaine (not including DNAs) and one positive sample for amphetamines. Patient 5 had a positive urine sample for cocaine at the 16-week follow-up visit, and disclosed using alcohol, crack, cocaine, amphetamines, other opioids and diazepam at the 16-week follow-up visit (no additional follow-up data were available). Patient 5 took all the required doses of study medication in the first 2 weeks, missed three doses in week 3, missed two doses in week 4, took all doses in week 5, missed two doses in week 6, took all doses in weeks 7–9, did not take any doses in week 10 and took complete medication in weeks 11 and 12.

Patient 5 reported swelling at the implant site 3 weeks after the date of implant.

Neither the patient nor the clinician correctly guessed the patient's treatment allocation.

Patient 6

Patient 6 was on double placebo, had 29 out of 36 negative urine samples for heroin, 6 out of 36 positive urine samples and one DNA (*Figures 13* and *14*; see also *Figure 24*). This gave a proportion of 0.81 negative urine samples. Patient 6 had a positive urine for heroin and cocaine at the first visit in week 1 but did not self-report substance use at this time. Their first heroin lapse form indicated that they first lapsed at the beginning of week 5. They did not have any positive urine samples in week 5, but self-reported using heroin on day 2 of this week. The reason they provided for this first lapse was to determine their treatment allocation. They did not take any other substances on that occasion.

In week 9 patient 6 had two positive urine samples for heroin – they did not report using heroin at the first visit but reported using heroin on day 6, which coincided with the second positive sample of that week. In week 10 the patient self-reported using heroin on days 3 and 7, but had a positive urine sample only at the third visit. Patient 6 continued using heroin until the end of the treatment period.

[©] Queen's Printer and Controller of HMSO 2019. This work was produced by Strang *et al.* under the terms of a commissioning contract issued by the Secretary of State for Health and Social Care. This issue may be freely reproduced for the purposes of private research and study and extracts (or indeed, the full report) may be included in professional journals provided that suitable acknowledgement is made and the reproduction is not associated with any form of advertising. Applications for commercial reproduction should be addressed to: NIHR Journals Library, National Institute for Health Research, Evaluation, Trials and Studies Coordinating Centre, Alpha House, University of Southampton Science Park, Southampton SO16 7NS, UK.

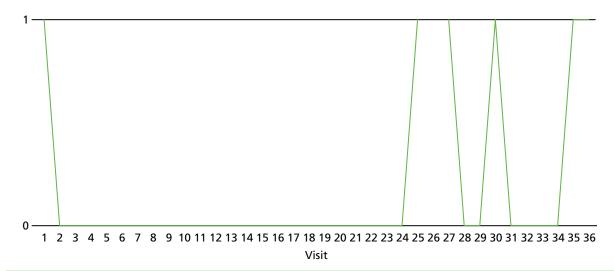


FIGURE 13 Patient 6's urine screen results for heroin, where 0 = negative for heroin, 1 = positive urine sample for heroin. DNAs are shown as blanks.

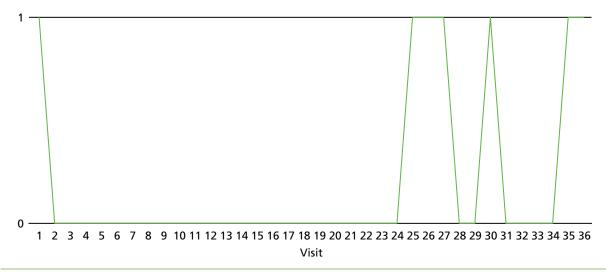


FIGURE 14 Patient 6's urine screen results for heroin, where 0 = negative for heroin. DNAs are shown as positive urine samples.

Patient 6 had 19 positive urine samples for cocaine during the 12-week treatment period. Patient 6 reported using crack, cannabis and alcohol in the follow-up period (week 16 and 24 data; week 36 data were not available) and had a positive urine sample for cocaine at week 16 (no data were available for weeks 24 and 36). Patient 6 took all their study medication for all 12 weeks.

Neither the patient nor the clinician correctly guessed the patient's treatment allocation.

Tables displaying the urine screen results for heroin at each visit are given in *Appendix 2*. Urine screen results for substances other than heroin are given in *Appendix 3*.

Self-reported heroin use for weeks 1–12

Self-report of other substance use is displayed in Appendix 3.

	Patient					
Days		2		4	5	
1: days used	None	None	None	None	None	None
2: days used	None	None	None	None	None	None
3: days used	None	None	None	None	None	None
4: days used	None	None	None	None	Missing	None
5: days used	None	None	Day 2	None	None	Day 2
6: days used	None	None	Missing	None	None	None
7: days used	None	None	Missing	None	None	None
8: days used	None	None	Days 4–7	None	Missing	None
9: days used	None	None	Days 1–7	None	None	Day 6
10: days used	None	None	Missing	None	None	Days 3, 7
11: days used	None	None	Missing	None	None	None
12: days used	None	None	Days 1–7	None	None	Days 3, 7

TABLE 2 Self-reported heroin use

Notes

Week 16: patient 1 used heroin on day 1; patient 3 used heroin every day.

Week 24: patient 1 used heroin on days 1 and 6; patient 3 used heroin on day 2.

Combining urine screen log results with self-report for heroin and other substance use

TABLE 3 Patient 1 combined urine screen log results with self-report res
--

	Sample number			
Week	1	2	3	
1	Negative heroin urine	Negative heroin urine	Negative heroin urine	
2	Negative heroin urine	Negative heroin urine	Negative heroin urine	
3	Negative heroin urine	Negative heroin urine	Negative heroin urine	
4	Negative heroin urine	Negative heroin urine	Negative heroin urine	
5	Negative heroin urine	Negative heroin urine	Negative heroin urine	
6	Negative heroin urine	Negative heroin urine	Negative heroin urine	
7	Negative heroin urine	DNA: no self-reported heroin use or other substance use	DNA: no self-reported heroin use or other substance use	
8	DNA: no self-reported heroin use or other substance use	Negative heroin urine	Negative heroin urine	
9	Negative heroin urine	Negative heroin urine	DNA: no self-reported heroin use or other substance use	
10	DNA: no self-reported heroin use or other substance use	DNA: no self-reported heroin use or other substance use	Negative heroin urine	
11	Negative heroin urine	DNA: no self-reported heroin use or other substance use	DNA: no self-reported heroin use or other substance use	
12	Negative heroin urine	Negative heroin urine	Negative heroin urine	

Patient 1 used heroin in the follow-up period, as well as crack, cannabis, methadone and alcohol.

© Queen's Printer and Controller of HMSO 2019. This work was produced by Strang *et al.* under the terms of a commissioning contract issued by the Secretary of State for Health and Social Care. This issue may be freely reproduced for the purposes of private research and study and extracts (or indeed, the full report) may be included in professional journals provided that suitable acknowledgement is made and the reproduction is not associated with any form of advertising. Applications for commercial reproduction should be addressed to: NIHR Journals Library, National Institute for Health Research, Evaluation, Trials and Studies Coordinating Centre, Alpha House, University of Southampton Science Park, Southampton SO16 7NS, UK.

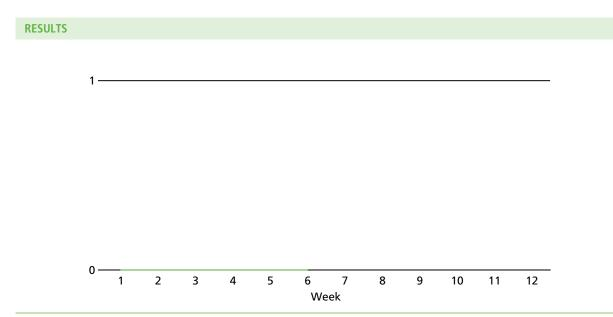


FIGURE 15 Patient 1's heroin use results over the 12-week treatment period (combining urine screen and self-report), where 0 = did not use heroin, 1 = used heroin. DNAs in any of each of the week's three visits (provided patient did not already have evidence of using heroin) are shown as blanks.

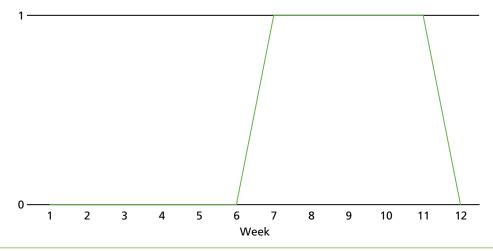
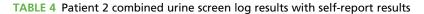


FIGURE 16 Patient 1's heroin use results over the 12-week treatment period (combining urine screen and self-report), where 0 = did not use heroin, 1 = used heroin. DNAs in any of each of the week's three visits are shown as positive for using heroin.

	Sample number				
Week		2			
1	Negative heroin urine	DNA: no self-reported heroin or other substance use	Negative heroin urine		
2	Negative heroin urine	Negative heroin urine	Negative heroin urine		
3	Negative heroin urine	Negative heroin urine	Negative heroin urine		
4	Negative heroin urine	Negative heroin urine	Negative heroin urine		
5	Negative heroin urine	DNA: no self-reported heroin or other substance use	Negative urine		
6	Negative heroin urine	Negative heroin urine	Negative heroin urine		
7	Negative heroin urine	Negative heroin urine	Negative heroin urine		
8	Negative heroin urine	Negative heroin urine	Negative heroin urine		
9	Negative heroin urine	Negative heroin urine	Negative heroin urine		
10	Negative heroin urine	Negative heroin urine	Negative heroin urine		
11	Negative heroin urine	Negative heroin urine	Negative heroin urine		
12	Negative heroin urine	Negative heroin urine	Negative heroin urine		



Note

1

Patient 2 used alcohol and cannabis in the follow-up period but did not have evidence of using heroin.

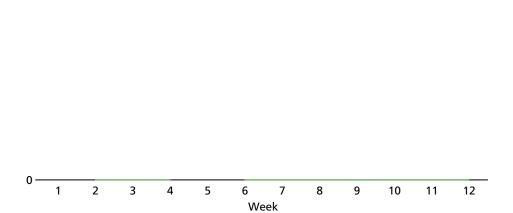


FIGURE 17 Patient 2's heroin use results over the 12-week treatment period (combining urine screen and self-report), where 0 = did not use heroin, 1 = used heroin. DNAs in any of each of the week's three visits (provided patient did not already have evidence of using heroin) are shown as blanks.

© Queen's Printer and Controller of HMSO 2019. This work was produced by Strang *et al.* under the terms of a commissioning contract issued by the Secretary of State for Health and Social Care. This issue may be freely reproduced for the purposes of private research and study and extracts (or indeed, the full report) may be included in professional journals provided that suitable acknowledgement is made and the reproduction is not associated with any form of advertising. Applications for commercial reproduction should be addressed to: NIHR Journals Library, National Institute for Health Research, Evaluation, Trials and Studies Coordinating Centre, Alpha House, University of Southampton Science Park, Southampton SO16 7NS, UK.

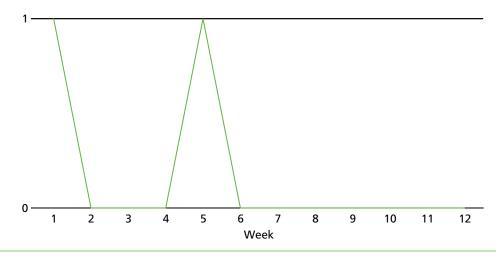


FIGURE 18 Patient 2's heroin use results over the 12-week treatment period (combining urine screen and self-report), where 0 = did not use heroin, 1 = used heroin. DNAs in any of each of the week's three visits are shown as positive for using heroin.

	Sample number		
Week	1	2	3
1	Negative heroin urine	Negative heroin urine	Negative heroin urine
2	Negative heroin urine	Negative heroin urine	Negative heroin urine
3	Negative heroin urine	Negative heroin urine	DNA No self-reported heroin use
4	Negative heroin urine	Negative heroin urine	Negative heroin urine
5	 Positive urine heroin No self-reported heroin use Positive urine sample for cocaine 	Positive urine heroinNo self-reported heroin use	DNA: self-reported amphetamine use on day 6
6	Negative heroin urine	Negative heroin urine	DNA: missing data on substance use
7	DNA: missing data on substance use	Negative heroin urine	DNA: missing data on substance use
8	 DNA Self-reported heroin use on days 4–7 Self-reported other opioid use day 4–7 Self-reported cocaine use days 4–7 	 DNA Self-reported heroin use on days 4–7 Self-reported other opioids day 4–7 Self-reported cocaine days 4–7 	 Positive urine heroin Self-reported heroin use on days 4–7 Self-reported other opioid use day 4–7 Self-reported cocaine use days 4–7 Positive urine sample for cocaine
9	DNA: self-reported heroin use every day	 Positive urine heroin Self-reported heroin use every day Positive urine sample for cocaine 	DNA: self-reported heroin use every day; self-reported cocaine use day 7
10	DNA: missing data on substance use	DNA: missing data on substance use	DNA: missing data on substance use

TABLE 5 Patient 3 combined urine screen log results with self-report results

	Sample number			
Week		2		
11	DNA: missing data on substance use	Negative heroin urine	DNA: missing data on substance use	
12	 Positive urine heroin Self-reported heroin use every day 	 Positive urine heroin Self-reported heroin use every day; positive methadone urine sample 	 Positive Self-reported heroin use every day Self-reported other opioid use days 5 and 6 Positive methadone urine sample 	
Note		day; positive methadone	 Self-repo days 5 ar Positive r 	

TABLE 5 Patient 3 combined urine screen log results with self-report results (continued)

Patient 3 used heroin, cocaine, crack, cannabis, benzodiazepine, methadone and alcohol in the follow-up period.

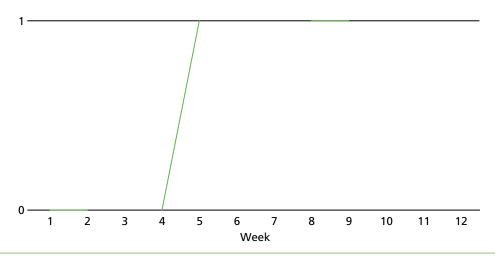


FIGURE 19 Patient 3's heroin use results over the 12-week treatment period (combining urine screen and self-report), where 0 = did not use heroin, 1 = used heroin. DNAs in any of each of the week's three visits (provided patient did not already have evidence of using heroin) are shown as blanks.

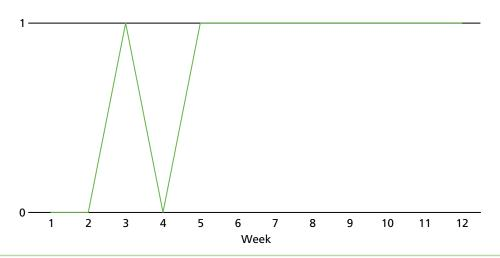


FIGURE 20 Patient 3's heroin use results over the 12-week treatment period (combining urine screen and self-report), where 0 = did not use heroin, 1 = used heroin. DNAs in any of each of the week's three visits are shown as positive for using heroin.

© Queen's Printer and Controller of HMSO 2019. This work was produced by Strang *et al.* under the terms of a commissioning contract issued by the Secretary of State for Health and Social Care. This issue may be freely reproduced for the purposes of private research and study and extracts (or indeed, the full report) may be included in professional journals provided that suitable acknowledgement is made and the reproduction is not associated with any form of advertising. Applications for commercial reproduction should be addressed to: NIHR Journals Library, National Institute for Health Research, Evaluation, Trials and Studies Coordinating Centre, Alpha House, University of Southampton Science Park, Southampton SO16 7NS, UK.

	Sample number			
Week		2		
1	Negative heroin urine	Negative heroin urine	Negative heroin urine	
2	Negative heroin urine	Negative heroin urine	Negative heroin urine	
3	Negative heroin urine	Negative heroin urine	Negative heroin urine	
4	Negative heroin urine	Negative heroin urine	DNA: no self-reported heroin use	
5	Negative heroin urine	Negative heroin urine	Negative heroin urine	
6	Negative heroin urine	Negative heroin urine	Negative heroin urine	
7	Negative heroin urine	Positive urine heroinNo self-reported heroin use	Negative heroin urine	
8	Negative heroin urine	Negative heroin urine	Negative heroin urine	
9	Negative heroin urine	Negative heroin urine	Negative heroin urine	
10	Negative heroin urine	Negative heroin urine	Negative heroin urine	
11	Negative heroin urine	DNA: no self-reported heroin use	DNA: no self-reported heroin use	
12	Negative heroin urine	Negative heroin urine	DNA: no self-reported heroin use	

TABLE 6 Patient 4 combined urine screen log results with self-report results

Note

Patient 4 reported using alcohol in the follow-up period.

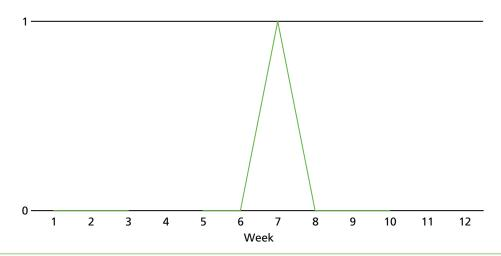


FIGURE 21 Patient 4's heroin use results over the 12-week treatment period (combining urine screen and self-report), where 0 = did not use heroin, 1 = used heroin. DNAs in any of each of the week's three visits (provided patient did not already have evidence of using heroin) are shown as blanks.

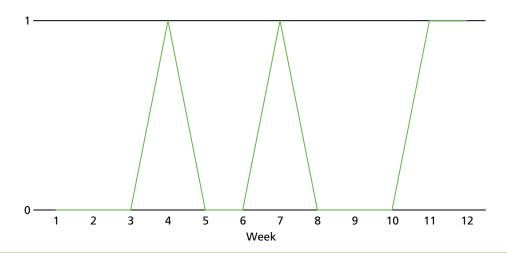


FIGURE 22 Patient 4's heroin use results over the 12-week treatment period (combining urine screen and self-report), where 0 = did not use heroin, 1 = used heroin. DNAs in any of each of the week's three visits are shown as positive for using heroin.

	Sample number		
Week		2	3
1	Negative heroin urine	Negative heroin urine	 Negative heroin urine Self-reported cocaine use day 6 Positive urine sample for cocaine
2	 Negative heroin urine Self-reported cocaine use days 2 and 4 Positive urine sample for cocaine 	 Positive heroin urine No self-reported of heroin use Self-reported cocaine use day 2 and 4 Positive urine sample for cocaine 	 Negative heroin urine Self-reported amphetamine use day 7 Positive urine sample for cocaine
3	DNA: no self-report of heroin use	 Positive heroin urine No self-reported of heroin use Self-reported other opioids used day 3 Self-reported cocaine use days 4 and 5 Positive urine sample for cocaine 	 Negative heroin urine Self-reported cocaine use days 4 and 5 Positive urine sample for cocaine
4	 Negative heroin urine Positive urine sample for cocaine (no self-report of cocaine use) 	 Negative heroin urine Positive urine sample for cocaine (no self-report of cocaine use) 	DNA: missing data on substance use
5	 Negative heroin urine Positive urine sample for cocaine (no self-report of cocaine use) 	 DNA: no self-report of heroin use Self-reported cocaine use days 4 and 5 Self-reported amphetamine use day 5 	 Negative heroin urine Positive urine sample for cocaine Positive urine for amphetamines
6	 DNA No self-report of heroin use Self-reported amphetamine use day 3 	 Negative heroin urine Self-reported cocaine use days 4 and 6 Self-reported amphetamine use day 3 Positive urine sample for cocaine 	 DNA: no self-report of heroin use Self-reported cocaine use days 4 and 6

© Queen's Printer and Controller of HMSO 2019. This work was produced by Strang *et al.* under the terms of a commissioning contract issued by the Secretary of State for Health and Social Care. This issue may be freely reproduced for the purposes of private research and study and extracts (or indeed, the full report) may be included in professional journals provided that suitable acknowledgement is made and the reproduction is not associated with any form of advertising. Applications for commercial reproduction should be addressed to: NIHR Journals Library, National Institute for Health Research, Evaluation, Trials and Studies Coordinating Centre, Alpha House, University of Southampton Science Park, Southampton SO16 7NS, UK.

	Sample number		
Week	1	2	3
7	 Negative heroin urine Positive urine sample for cocaine 	 DNA: no self-report of heroin use Self-reported cocaine use day 4 Self-reported benzodiazepine use day 5 	 DNA: no self-report of heroin use Self-reported cocaine use day 4 Self-reported benzodiazepine use day 5
8	Negative heroin urinePositive urine sample for cocaine	DNA: missing data on substance use	DNA: missing data on substance use
9	DNA: no self-report of heroin use	Negative heroin urinePositive urine sample for cocaine	 DNA: no self-report of heroin use Self-reported cocaine use day 6
10	DNA: no self-report of heroin use	 DNA: no self-report of heroin use Self-reported cocaine use days 5 and 7 	 DNA: no self-report of heroin use Self-reported cocaine use days 5 and 7
11	 Negative heroin urine Positive urine sample for cocaine 	Negative heroin urine	Negative heroin urine
12	Negative heroin urine	Negative heroin urine	Negative heroin urine

TABLE 7 Patient 5 combined urine screen log results with self-report results (continued)

At screening, Patient 5 had a positive urine screen for heroin and cocaine. Patient 5 used cocaine, crack, amphetamines, other opioids, diazepam and alcohol in follow-up period. Patient 5 never self-reported using heroin, despite having two positive samples. They did self-report to using other opioids in one instance (as well as cocaine), and had self-reported (and tested positive for) cocaine in another instance.

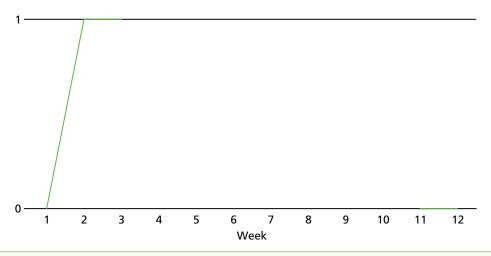


FIGURE 23 Patient 5's heroin use results over the 12-week treatment period (combining urine screen and self-report), where 0 = did not use heroin, 1 = used heroin. DNAs in any of each of the week's three visits (provided patient did not already have evidence of using heroin) are shown as blanks.

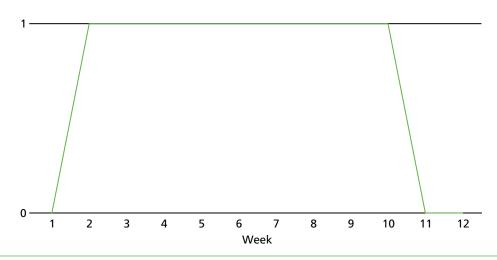


FIGURE 24 Patient 5's heroin use results over the 12-week treatment period (combining urine screen and self-report), where 0 = did not use heroin, 1 = used heroin. DNAs in any of each of the week's three visits are shown as positive for using heroin.

TABLE 8 Patient 6 combined urine screen log results with self-report results

	Sample number		
Week		2	3
1	Positive urine for heroinNo self-reported heroin usePositive urine cocaine	 Negative urine heroin Self-reported cocaine use day 4 Positive urine cocaine 	Negative urine heroinPositive urine cocaine
2	Negative urine heroinSelf-reported cocaine use day 3	Negative urine heroinSelf-reported cocaine use day 3Positive urine cocaine	Negative urine heroin
3	Negative urine heroinSelf-reported cocaine use day 3Positive urine cocaine	Negative urine heroinSelf-reported cocaine use day 3	Negative urine heroin
4	 Negative urine heroin Self-reported cocaine use day 3 Positive urine cocaine 	Negative urine heroinSelf-reported cocaine use day 3Positive urine cocaine	Negative urine heroin
5	Negative urine heroinSelf-reported heroin use day 2	Negative urine heroinSelf-reported heroin use day 2	Negative urine heroin
6	 Negative urine heroin Self-reported cocaine use day 3 Positive urine cocaine 	 Negative urine heroin Self-reported cocaine use day 3 Positive urine cocaine 	Negative urine heroin
7	Negative urine heroin	Negative urine heroin	Negative urine heroin
8	Negative urine heroinSelf-reported cocaine use day 3	Negative urine heroinSelf-reported cocaine use day 3Positive urine cocaine	Negative urine heroin
9	 Positive urine for heroin No self-reported heroin use (until day 6) Positive urine cocaine 	DNA	 Positive urine for heroin Self-reported heroin use day 6 Self-reported cocaine use day 6 Positive urine cocaine
10	 Negative urine heroin Self-reported heroin use day 3 Self-reported cocaine use day 3 Positive urine cocaine 	 Negative urine heroin Self-reported heroin use day 3 Self-reported cocaine use day 3 Positive urine cocaine 	 Positive urine heroin Self-reported heroin use day 7 Self-reported cocaine use day 7 Positive urine cocaine
11	Negative urine heroin	Negative urine heroin	Negative urine heroinPositive urine cocaine

© Queen's Printer and Controller of HMSO 2019. This work was produced by Strang *et al.* under the terms of a commissioning contract issued by the Secretary of State for Health and Social Care. This issue may be freely reproduced for the purposes of private research and study and extracts (or indeed, the full report) may be included in professional journals provided that suitable acknowledgement is made and the reproduction is not associated with any form of advertising. Applications for commercial reproduction should be addressed to: NIHR Journals Library, National Institute for Health Research, Evaluation, Trials and Studies Coordinating Centre, Alpha House, University of Southampton Science Park, Southampton SO16 7NS, UK.

continued

Week		2	
12	 Negative heroin urine Self-reported heroin use day 3 Self-reported cocaine use day 3 Positive urine cocaine 	 Positive urine heroin Self-reported heroin use day 3 Self-reported cocaine use day 3 Positive urine cocaine 	 Positive urine heroin Self-reported heroin use day 7 Self-reported cocaine use day 7 Positive urine cocaine

TABLE 8 Patient 6 combined urine screen log results with self-report results (continued)

Patient 6 had a positive sample for cocaine at week 16; there were no data available for weeks 24 and 36.

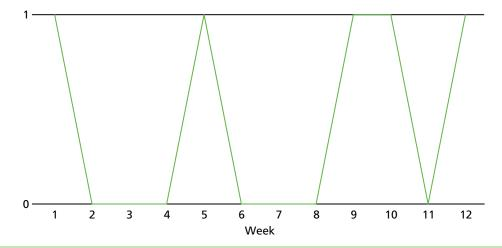


FIGURE 25 Patient 6's heroin use results over the 12-week treatment period (combining urine screen and self-report), where 0 = did not use heroin, 1 = used heroin. DNAs in any of the week's three visits are shown as positive for using heroin.

Substance use in follow-up

At each follow-up point, the questionnaire asked about substance use in the past 4 weeks.

	Follow-up (number of days used in 28 day period)				
Patient	Week 16	Week 24	Week 36		
1 (received double placebo)	Heroin: 6 days; crack: 6 days; cannabis: 10 days	Alcohol: 5 days; heroin: 23 days; crack: 24 days; cannabis: 1 day; methadone: 28 days	Alcohol: 4 days		
2 (received active implant, placebo oral)	Alcohol: 7 days; cannabis: 19 days	Alcohol: 6 days; cannabis: 7 days	Alcohol: 28 days; cannabis: 28 days		
3 (received double placebo)	Heroin: 28 days; crack: 12 days; cannabis: 28 days; methadone: 10 days	Alcohol: 2 days; cannabis: 7 days	Missing		
4 (received placebo implant, active oral)	Alcohol: 2 days	Missing	Missing		
5 (received active implant, placebo oral)	Alcohol: 20 days; crack: 3 days; cocaine: 2 days; amphetamines: 1 day; other opioids: 2 days; diazepam: 1 day	Missing	Missing		
6 (received double placebo)	Crack: 3 days; cannabis: 16 days	Alcohol: 1 day; crack: 4 days; cannabis: 20 days	Missing		

TABLE 9 Self-reported substance use in follow-up

First heroin lapse

 TABLE 10 Self-reported first heroin lapse

Study participant	Reason	Other substance use that day	Before or after heroin	Days since randomisation that first lapse occurred			
1	To feel less sad or bored	Cocaine	After heroin	113			
2	NA						
3	Because I had already used something else	Alcohol	Before heroin	30			
4	NA						
5	To manage the effects of other drugs	Cocaine and alcohol	Before heroin	35			
6	I wanted to see what treatment I was receiving	No	NA	35			
NA, not appli	NA, not applicable.						

Adherence to oral tablet

Full details of the oral dosing record are provided in Appendix 1.

Three of the participants took all of their oral study medication over the 12 weeks. All participants took all of their study medication for the first 2 weeks. One participant dropped to 250 mg at week 9 (takeaway dose) and did not take any of their study medication for weeks 10–12 (takeaway week 10 and DNA in weeks 11 and 12). One participant dropped to 250 mg at week 5, then 150 mg at week 6 and then did not take any study medication from week 7 onwards (takeaway week 7 and DNA in remaining weeks). One participant dropped to 250 mg at week 4, took all doses in week 5, dropped to 250 mg week 6, took all doses in weeks 7–9, missed week 10 and took all doses in weeks 11 and 12 (*Figure 26*).

Withdrawal

No patients withdrew from the trial.

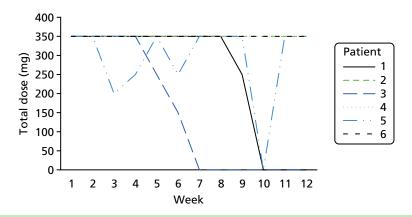


FIGURE 26 Total weekly dose received by each patient (mg).

[©] Queen's Printer and Controller of HMSO 2019. This work was produced by Strang *et al.* under the terms of a commissioning contract issued by the Secretary of State for Health and Social Care. This issue may be freely reproduced for the purposes of private research and study and extracts (or indeed, the full report) may be included in professional journals provided that suitable acknowledgement is made and the reproduction is not associated with any form of advertising. Applications for commercial reproduction should be addressed to: NIHR Journals Library, National Institute for Health Research, Evaluation, Trials and Studies Coordinating Centre, Alpha House, University of Southampton Science Park, Southampton SO16 7NS, UK.

Adverse events

All AEs are reported in *Appendix 1*. Here, only implant-related AEs are reported.

TABLE 11 Adverse events

Patient	AE	Ongoing	Intensity	Related to oral study drug?	Related to implant?	Is this a SAE?
1 (double placebo)	Redness and swelling at implant site	No	Mild	No	Definitely	No
	Pain at implant site	No	Mild	No	Definitely	No
	Pus at implant site	No	Mild	No	Definitely	No
	Pruritus	No	Mild	Possibly	Possibly	No
	Acute deterioration in renal function	No	Moderate	Possibly	Possibly	No
2 (active implant, oral placebo)	Intermittent burning at site of implant	No	Mild	No	Possibly	No
	Implant remains unchanged	Yes	Moderate	No	Probably	No
	Intermittent burning/ pain around implant site	No	Mild	No	Possibly	No
5 (active implant, oral placebo)	Swelling at implant site	Yes	Mild	No	Possibly	No

Patient treatment guess

TABLE 12 Patient treatment guess

	Guess		
Patient	Implant	Tablet	Actual treatment Correct
1	Definitely placebo naltrexone	Definitely active naltrexone	 Extended-release naltrexone Placebo and oral naltrexone Placebo No (wrong tablet guess)
2	Definitely placebo naltrexone	Definitely placebo naltrexone	 Extended-release naltrexone and oral naltrexone Placebo No (wrong implant guess)
3	Definitely placebo naltrexone	Definitely placebo naltrexone	Extended-release naltrexone YesPlacebo and oral naltrexonePlacebo
4	Probably active naltrexone	Probably active naltrexone	 Extended-release naltrexone Placebo and oral naltrexone No (wrong implant)
5	Probably active naltrexone	Probably active naltrexone	 Extended-release naltrexone and No (wrong oral naltrexone tablet) Placebo
6	Probably active naltrexone	Probably active naltrexone	 Extended-release naltrexone No (both Placebo and oral naltrexone wrong) Placebo

Only one patient correctly guessed their treatment.

Clinician treatment guess

TABLE 13 Clinician treatment guess

	Guess			
Patient	Implant	Tablet	Actual treatment	Correct
1	Probably active naltrexone	Probably active naltrexone	Extended-release naltrexonePlacebo and oral naltrexonePlacebo	No (both wrong)
2	l cannot say	l cannot say	Extended-release naltrexone and oral naltrexonePlacebo	NA
3	Definitely placebo naltrexone	Definitely placebo naltrexone	Extended-release naltrexonePlacebo and oral naltrexonePlacebo	Yes
4	Probably active naltrexone	Probably active naltrexone	Extended-release naltrexonePlacebo and oral naltrexone	No (implant wrong)
5	Probably active naltrexone	Probably active naltrexone	Extended-release naltrexone and oral naltrexonePlacebo	No (tablet wrong)
6	Probably active naltrexone	Probably active naltrexone	Extended-release naltrexonePlacebo and oral naltrexonePlacebo	No (both wrong)

The clinician(s) correctly guessed only one patient's allocation.

The CONSORT flow diagram

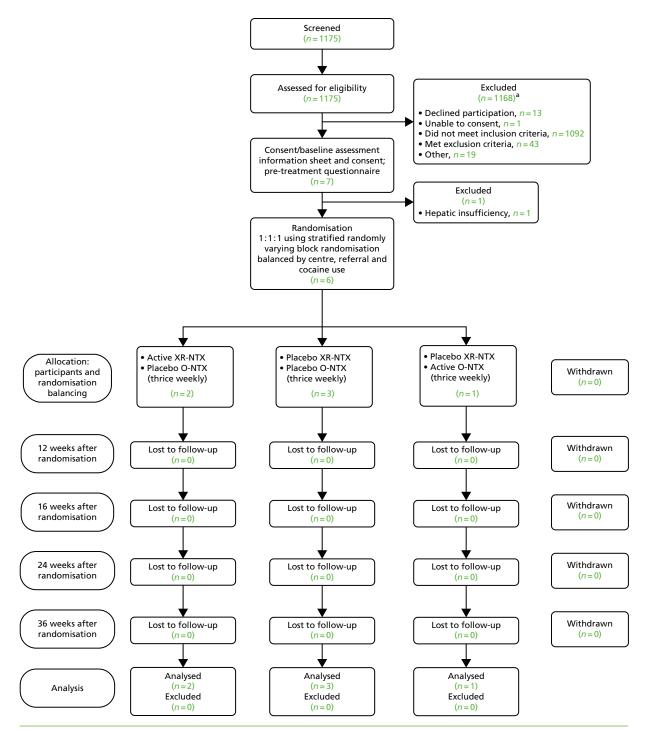


FIGURE 27 The CONSORT flow diagram for the NEAT study. a, Breakdown of exclusions (prior to consent): not abstinent from all opioids for 7 days/not completing treatment for opioid detoxification (n = 1081); not seeking opioid antagonist treatment for opioid use disorder (n = 10); opiate dependence syndrome (n = 33); currently taking naltrexone therapy (n = 3); severe alcohol dependence/withdrawal (n = 4); current/recent suicidal ideation/ plan/attempt (n = 2); does not live in stable/secure accommodation in the community (n = 1); current criminal justice involvement (n = 1); declined participation (n = 13); unable to consent (n = 1); other (n = 19). O-NTX, oral naltrexone; XR-TX, extended-release naltrexone.

Chapter 5 Findings

The NEAT trial was terminated at an early stage because of the major problems that were encountered with recruitment of study participants. Despite the early termination, it is possible to make observations that may help understanding of research and clinical processes and procedures and may also guide research and clinical colleagues in possible future investigations of this patient population and of this specific treatment. Some of the observations and conclusions that are considered of relevance, and potentially valuable as guidance for future planned research, are now listed.

Major upheaval of the commissioning, organisation and delivery of clinical services for this patient population occurred over the period during which the trial was planned and delivered. Regular cycles of retendering and recommissioning of services led to insecurity among both staff and treatment-providing agencies, as well as a need to identify ways of reducing operational costs so as to succeed in competitive tendering exercises (for which cost often appeared to be the dominant consideration). In such a context, considerations of any variation to standard clinical practice were often regarded as unwelcome and/or distractions and/or unrealistic. As a result, it was possible to consider clinical sites only if there was already a lead clinician with a commitment to the academic research endeavour. Even with such support from academically sympathetic senior clinical colleagues, the retendering process often led to major disruptions to the clinical services in which they worked. As illustrative examples, the senior coinvestigator in Darlington found that service was due to be closed and consequently moved to a new service in Humber, only then to discover the following year that this service too was reassigned to a different provider (this time a non-NHS service provider) that did not have the appropriate understanding or willingness to give financial and strategic commitment to participation in a research study of this sort.

Several research and clinical process loops became substantial obstacles. These included the requirement that the patient had been successfully detoxified prior to consideration of naltrexone administration. In the procedures, this became a necessary 'detoxified' status, which required verification and the establishment of several days of drug-free status. However, this then caused a considerable clinical problem because it might be regarded as the point of greatest vulnerability for relapse, over which period the naltrexone (or placebo) was not being provided. In our opinion, it may be necessary to develop research and clinical procedures that permit the prompt initiation onto naltrexone as soon as the patient has reached this status. Indeed, if the opportunity existed, we would look to investigate some of the more recently proposed methods of incremental low-dose naltrexone induction during the later stages of detoxification, so as to improve clinical procedures and also to enable prompt recruitment into a naltrexone trial.

The typical cooling-off period after consent that had been secured was also a potentially problematic area, because this might be the very period during which naltrexone treatment might be considered most appropriate. We were able to secure agreement that the normal cooling-off period could be shortened, and also that, if clinically considered important, an interim prescribed dose of oral naltrexone (outside the active trial period) could be provided if absolutely necessary in the period running up to the start of study medication.

The need for a separate clinician to do the actual surgical implantation contributed additional delays to the process of reaching the first day of active medication. In one of the sites (Lambeth), we were able to keep this delay to a minimum because we built on the existing Gwent joint working relationship with clinicians familiar with the procedure of surgical implantation of implants/contraceptive rods. However, with the other sites (i.e. Birmingham/Solihull), this was an ongoing problem that was not resolved by the time the decision was made to close the trial, with local interested GPs requiring special training in the implant procedure (which itself involved bringing them down to London to the Lambeth site on a day when the surgical implant was due to be inserted – this was particularly problematic as it would be at short notice, which then did not suit the diaries of the Birmingham GPs). If the study were to be conducted again, we would develop better methods for this element of the clinical procedures (perhaps developing the clinical

[©] Queen's Printer and Controller of HMSO 2019. This work was produced by Strang *et al.* under the terms of a commissioning contract issued by the Secretary of State for Health and Social Care. This issue may be freely reproduced for the purposes of private research and study and extracts (or indeed, the full report) may be included in professional journals provided that suitable acknowledgement is made and the reproduction is not associated with any form of advertising. Applications for commercial reproduction should be addressed to: NIHR Journals Library, National Institute for Health Research, Evaluation, Trials and Studies Coordinating Centre, Alpha House, University of Southampton Science Park, Southampton SO16 7NS, UK.

skills within the addiction clinical team, or, alternatively, having much smoother clinical training processes for the sessional medical staff who might deliver the procedure).

An important finding was that, for a sufficiently large proportion of the patients, the robust trial design (double-blind, double-dummy, placebo-controlled) was broadly acceptable once the reason and process had been properly explained. Patients expressed anxieties about the uncertainty of whether they were on active or placebo, but a sufficient number of patients considered it acceptable to consider entry to the trial. The problems with recruitment were more markedly concentrated around the clinical process of completion of detoxification and the initiation of the antagonist, etc., not around the acceptability or otherwise of the trial design. A similar level of acceptability was observed with clinical staff also. These aspects will be explored more fully in the qualitative interviews that are being conducted (after the completion of the clinical aspects of the trial) and that will be reported separately.

The specially produced implant products (both active and placebo naltrexone) were produced for us by a company in Portugal and seemed broadly acceptable, at least for the purposes of the trial, although the opportunity did not exist to collect blood samples to be sure of pharmacokinetics and the adequacy of plasma levels through the study period. The reader will see that a number of patients reported pain and discomfort at the implant site, but that these were mostly considered mild and did not require any corrective clinical intervention. There were reports of a degree of infection at the insert site but this was not considered to be to an extent that required antibiotic treatment. This observation is of interest, even with only a very small number of study participants, because common practice in independent private practice of the unlicensed forms of depot naltrexone has typically been accompanied by use of types of implant to which triamcinalone has been added, or alternatively prophylactic provision of oral steroids and antibiotics. This practice was considered at the planning stage of the trial but it was decided that, for trial purposes, we did not wish steroids to be included in the implant (triamcinalone is often included in the actual implants themselves with other non-licensed naltrexone implant products) and we did not wish to initiate antibiotic treatment prophylactically. Our wish was to be able to observe the extent to which this added medication was, or was not, required.

An important further finding was that the double-blind procedure appeared to work very well. We had wondered if, with the drug effect as powerful as an opiate antagonist, the blinding might be poor, with patients quickly detecting whether or not they were on active placebo after instances of lapse to heroin/ opiate use. Observations from the six study participants is that, across both clinicians as well as the patients themselves, there was a remarkable failure to identify correctly random allocation, and this included not only erroneous allocation guess when active implant or active oral naltrexone was being given, but also a failure to identify the double-placebo random allocation for two of the three patients in this condition. The process of double-blinding thus appears to be feasible and effective.

Chapter 6 Discussion and conclusions

n this final chapter, we give consideration first to the implications of the findings reported here (as reported in *Chapter 4* and summarised in *Chapter 5*) and, second, to the implications for possible future research study of this area. However, before commencing these considerations, it is appropriate to remind ourselves of the limitations of the findings reported.

Limitations

Firm conclusions cannot be reached from the observations on the small number of study participants who entered the study, but it is still possible to reach conclusions on some elements of the work planned and undertaken. Thus, although this does need to be acknowledged as a major limitation within this report, we are nevertheless able to reach tentative conclusions about some aspects and gain an understanding of the obstacles encountered. We are also currently conducting qualitative interviews with study participants recruited, patients who considered participation, clinical staff involved in the trial and key informants in the overall trial conduct, and so it will also be possible to report on the lived experience of participation. This qualitative study comprises an investigation of the knowledge, attitudes and behaviour of the six study participants, or potential study participants, all involved clinical staff and other key individuals. These interviews will explore participants' perspectives of the trial design and trial validity.

The double-blind, double-dummy trial design was recognised from the outset as new to the particular clinical field (the addictions treatment field) because it involved introducing this trial design to a treatment field that had not previously encountered it. It was also challenging in terms of the necessary pre-trial arrangements to produce the supply of active and placebo treatments. However, once established, it was broadly understood and acceptable to many potential study participants as well as to staff.

One area of particular challenge warrants more detailed description. Considerable problems were encountered with the stipulated requirement of a validated 'detoxified' status prior to the initiation of the study naltrexone, and also with the requirement for a 'cooling-off' period for the consent that had been provided by the participant for participation in the trial. A further area of challenge concerned the additional delay awaiting these surgical implant procedure. Ways around these obstacles were developed during the preparation and early stages of conduct of the trial, at least to some extent, which were able to mitigate the problem.

The possibility of direct recruitment of study participants on release from prison (because they represent a population with a particular likelihood of having achieved a state of general abstinence which, in view of their imminent release, might at least be considered fragile) was also explored. However, the operational aspects of securing organisational commitment to participation, alongside the lack of previous significant experience in trial participation, led to problems that could not be resolved in the time available to add within-prison participation to the NEAT trial processes. For future work, we recommend consideration of this potentially important patient population.

Consideration of the findings

From the findings described above, we select the following as warranting particular consideration.

We note the success of the double-blind procedure, with the finding of a remarkable failure on the part of participating patients, and also on the part of clinical staff, to identify correctly the random allocation. It was particularly noteworthy that this observation was applicable not only for the active implant and active oral, but also for the two study participants in the double-placebo condition.

[©] Queen's Printer and Controller of HMSO 2019. This work was produced by Strang *et al.* under the terms of a commissioning contract issued by the Secretary of State for Health and Social Care. This issue may be freely reproduced for the purposes of private research and study and extracts (or indeed, the full report) may be included in professional journals provided that suitable acknowledgement is made and the reproduction is not associated with any form of advertising. Applications for commercial reproduction should be addressed to: NIHR Journals Library, National Institute for Health Research, Evaluation, Trials and Studies Coordinating Centre, Alpha House, University of Southampton Science Park, Southampton SO16 7NS, UK.

It is noted that at least one patient for whom trial participation, and the provision of an antagonist blocking medication with unknown status as either active or placebo, appears to have triggered the first instance of heroin use in order to test the blockade and thereby learn whether they were in the placebo or active condition. This unintended consequence needs to be borne in mind when considering trial designs and their potential advantages and disadvantages.

We also note that, even though an opiate antagonist medication was being taken, there was self-report and urine analysis evidence of a considerable extent of other drug use (e.g. amphetamine, alcohol). Furthermore, there seemed to be evidence from self-report that these instances of use of other drugs often directly preceded instances of use of heroin/opiates.

It is also interesting to look at the clinical course of the six study participants on the basis of whether they received the active implant, active oral or placebo. There is evidence of observed benefit and good continuing recovery with patient 2 (active implant), whose the good progress continued into the follow-up period, and also of the continuing recovery with patient 4 (active oral), whose the good progress similarly continued into the follow-up period. In contrast, for two of the three patients who received double-placebo there was evidence of considerable drug use, including use of heroin.

Implications for future research

A potentially important observation is the difference between lapse and relapse – we suggest that this needs to be explored more carefully. For several study participants, instances of 'lapse' (i.e. instances of heroin use) occurred but were not necessarily followed by immediate clinical 'relapse'. This is potentially a particularly interesting area when we consider the likely beneficial effect of naltrexone. Let us give this some consideration. Instances of 'lapse' might occur as harbingers of major relapse, or they may alternatively be isolated instances that have little bearing on longer-term outcomes – the difference is clearly important. Indeed, at least one of the study participants who participated in the NEAT trial specifically attributed their first episode of use to a wish to test their double-blind assignment and their presumed opiate blockade.

Following on from this consideration, it also needs to be borne in mind that it could reasonably be presumed that it is precisely this lapse-to-relapse likelihood that is the area in which naltrexone might be expected to deliver benefit (i.e. that naltrexone might reduce the likelihood that an instance of lapse might occur). If this is correct, then it has profound implications for the selection of study design and choice of outcome measures that should be deployed in future trials.

Overall conclusion

Lessons need to be learnt from the difficulties encountered by the NEAT trial team so as to ensure that these do not occur again (whether for the NEAT team members or for another group of investigators). Some of the problems encountered relate to the choice of trial elements and their conduct, whereas others relate to the severely disrupted and disturbed nature of the addictions treatment field at this time, particularly in the light of the introduction of aggressive competitive tendering processes, with their focus not only on value for money but also on baseline cost specifically, and also the move of commissioning out of health care into local authorities. We consider that, given wider variations in practice and operational uncertainties in the addictions treatment field, it is particularly important that attention is paid to reduce the potential for practitioner and observer bias. We also conclude that, on the basis of our modest experiences in the NEAT trial, a mixture of self-report, urine analysis and subsequent independent description of lapse episodes has blended value in the understanding of extent of resumption of heroin/opioid and other drug use. It is noted that it has been possible to produce placebo medications can effectively be used in such a trial. There remains a need to assess the value of the new ultra-long-acting formulation of naltrexone (depot naltrexone or naltrexone implant) in a properly constructed randomised trial informed by a external pilot.

Acknowledgements

We wish to thank the NIHR Health Technology Assessment programme for funding this trial. We also wish to thank all of the patients and staff from all of the sites that participated in the trial.

A thank you also to all of the staff at the KCTU, as well as Martin Heasman and Glynis Ivin from the pharmacy department at the SLaM NHS Foundation Trust, Rob Van Der Waal and Alison Peachey at the SLaM NHS Foundation Trust, Shabana Akhtar at the Birmingham and Solihull Mental Health NHS Trust and Oliver Gupta at Modepharma.

Contributions of authors

Professor Sir John Strang (Professor of Addiction Psychiatry) conceived and designed the trial, contributed to the acquisition, analysis and interpretation of the data, and drafted and critically reviewed the manuscript.

Dr Michael Kelleher (Consultant Psychiatrist) contributed to the design of the trial, the acquisition, analysis and interpretation of the data, and drafted and critically reviewed the manuscript.

Dr Soraya Mayet (Consultant Psychiatrist) contributed to the design of the trial, the analysis and interpretation of the data, and drafted and critically reviewed the manuscript.

Dr Ed Day (Senior Clinical Lecturer in Addiction Psychiatry) contributed to the design of the trial, the acquisition, analysis and interpretation of the data, and drafted and critically reviewed the manuscript.

Ms Jennifer Hellier (Biostatistician) contributed to the design of the trial, the analysis and interpretation of the data, and drafted and critically reviewed the manuscript.

Professor Sarah Byford (Professor of Health Economics) contributed to the design of the trial, the analysis and interpretation of the data, and drafted and critically reviewed the manuscript.

Ms Caroline Murphy (Director, KCTU) contributed to the design of the trial, the analysis and interpretation of the data, and drafted and critically reviewed the manuscript.

Mr Blair McLennan (Trial Manager) managed the trial, contributed to the acquisition, analysis and interpretation of the data, and drafted and critically reviewed the manuscript.

Dr James Shearer (Lecturer in Health Economics) contributed to the design of the trial, the analysis and interpretation of the data, and drafted and critically reviewed the manuscript.

Dr Elizabeth Ryan (Biostatistician) contributed to the analysis and interpretation of the data, and drafted and critically reviewed the manuscript.

Professor John Marsden (Professor of Addiction Psychology) conceived and designed the trial, contributed to the analysis and interpretation of the data, and drafted and critically reviewed the manuscript.

Data-sharing statement

All data requests should be submitted to the corresponding author for consideration. Access to available anonymised data may be granted following review.

[©] Queen's Printer and Controller of HMSO 2019. This work was produced by Strang *et al.* under the terms of a commissioning contract issued by the Secretary of State for Health and Social Care. This issue may be freely reproduced for the purposes of private research and study and extracts (or indeed, the full report) may be included in professional journals provided that suitable acknowledgement is made and the reproduction is not associated with any form of advertising. Applications for commercial reproduction should be addressed to: NIHR Journals Library, National Institute for Health Research, Evaluation, Trials and Studies Coordinating Centre, Alpha House, University of Southampton Science Park, Southampton SO16 7NS, UK.

Patient data

This work uses data provided by patients and collected by the NHS as part of their care and support. Using patient data is vital to improve health and care for everyone. There is huge potential to make better use of information from people's patient records, to understand more about disease, develop new treatments, monitor safety, and plan NHS services. Patient data should be kept safe and secure, to protect everyone's privacy, and it's important that there are safeguards to make sure that it is stored and used responsibly. Everyone should be able to find out about how patient data are used. #datasaveslives You can find out more about the background to this citation here: https://understandingpatientdata.org.uk/data-citation.

References

- Nutt DJ, King LA, Phillips LD, Independent Scientific Committee on Drugs. Drug harms in the UK: a multicriteria decision analysis. *Lancet* 2010;**376**:1558–65. https://doi.org/10.1016/S0140-6736 (10)61462-6
- 2. American Psychiatric Association. *Diagnostic and Statistical Manual of Mental Disorders*. Fourth Edition. Washington, DC: American Psychiatric Association; 1994.
- Tiffany ST. New perspectives on the measurement, manipulation and meaning of drug craving. *Hum Psychopharmacol: Clin Exp* 1997;**12**:103–13. https://doi.org/10.1002/(SICI)1099-1077 (199706)12:2+<S103::AID-HUP907>3.0.CO;2-8
- Marsden J, Eastwood B, Bradbury C, Dale-Perera A, Farrell M, Hammond P, et al. Effectiveness of community treatments for heroin and crack cocaine addiction in England: a prospective, in-treatment cohort study. *Lancet* 2009;**374**:1262–70. https://doi.org/10.1016/S0140-6736(09)61420-3
- 5. Hay G, Gannon M, Casey J, Millar T. *National and Regional Estimates of the Prevalence of Opiate and/or Crack Cocaine Use 2008–09: A Summary of Key Findings*. Glasgow: National Treatment Agency for Substance Use; 2010.
- 6. National Treatment Agency for Substance Abuse. National Treatment Agency Annual Accounts 2010/2011: Presented to Parliament Pursuant to Schedule 15 of the National Health Service Act 2006. London: The Stationery Office; 2011.
- Brooner RK, King VL, Kidorf M, Schmidt CW, Bigelow GE. Psychiatric and substance use comorbidity among treatment-seeking opioid abusers. *Arch Gen Psychiatry* 1997;54:71–80. https://doi.org/ 10.1001/archpsyc.1997.01830130077015
- McLellan AT, Luborsky L, Woody GE, O'Brien CP, Druley KA. Predicting response to alcohol and drug abuse treatments. Role of psychiatric severity. *Arch Gen Psychiatry* 1983;40:620–5. https://doi.org/ 10.1001/archpsyc.1983.04390010030004
- Anton RF, O'Malley SS, Ciraulo DA, Cisler RA, Couper D, Donovan DM, et al. Combined pharmacotherapies and behavioral interventions for alcohol dependence: the COMBINE study: a randomized controlled trial. JAMA 2006;295:2003–17. https://doi.org/10.1001/jama.295.17.2003
- Sideroff SI, Charuvastra VC, Jarvik ME. Craving in heroin addicts maintained on the opiate antagonist naltrexone. Am J Drug Alcohol Abuse 1978;5:415–23. https://doi.org/10.3109/00952997809007017
- Rawson RA, McCann MJ, Hasson AJ, Ling W. Addiction pharmacotherapy 2000: new options, new challenges. J Psychoactive Drugs 2000;32:371–8. https://doi.org/10.1080/02791072. 2000.10400238
- 12. Axel B. Addiction 1996;101:491-503.
- Preston KL, Silverman K, Umbricht A, DeJesus A, Montoya ID, Schuster C. Improvement in naltrexone treatment compliance with contingency management. *Drug Alcohol Depend* 1999;54:127–35. https://doi.org/10.1016/S0376-8716(98)00152-5
- 14. Adi Y, Juarez-Garcia A, Wang D, Jowett S, Frew E, Day E, *et al.* Oral naltrexone as a treatment for relapse prevention in formerly opioid-dependent drug users: a systematic review and economic evaluation. *Health Technol Assess* 2007;**11**(6). https://doi.org/10.3310/hta11060
- 15. NICE. Drug Misuse: Psychosocial Interventions. Clinical Guideline (CG)51. London: NICE; 2007.

[©] Queen's Printer and Controller of HMSO 2019. This work was produced by Strang *et al.* under the terms of a commissioning contract issued by the Secretary of State for Health and Social Care. This issue may be freely reproduced for the purposes of private research and study and extracts (or indeed, the full report) may be included in professional journals provided that suitable acknowledgement is made and the reproduction is not associated with any form of advertising. Applications for commercial reproduction should be addressed to: NIHR Journals Library, National Institute for Health Research, Evaluation, Trials and Studies Coordinating Centre, Alpha House, University of Southampton Science Park, Southampton SO16 7NS, UK.

- 16. European Commission. Directive 2001/20/EC of 4 April 2001, of the European Parliament and of the Council on the Approximation of the Laws, Regulations and Administrative Provisions of the Member States Relating to Implementation of Good Clinical Practice in the Conduct of Clinical Trials on Medicinal Products for Human Use. Brussels: European Commission; 2001.
- 17. Great Britain. The Medicines for Human Use (Clinical Trials) Regulation 2004: SI 2004/1031. London: The Stationery Office; 2004.
- 18. Great Britain. *The Medicines for Human Use (Clinical Trials) Amendment Regulations 2006*. London: The Stationary Office; 2006.
- 19. Great Britain. Data Protection Act 2018. London: The Stationary Office; 2018.
- Hanney S, Buxton M, Green C, Coulson D, Raftery J. An assessment of the impact of NHS Health Technology Assessment Programme. *Health Technol Assess* 2007;**11**(53). https://doi.org/10.3310/ hta11530
- Comer SD, Sullivan MA, Hulse GK. Sustained-release naltrexone: novel treatment for opioid dependence. *Expert Opin Investig Drugs* 2007;**16**:1285–94. https://doi.org/10.1517/ 13543784.16.8.1285

Appendix 1 Medical history

TABLE 14 Medical histories of the NEAT patients

Patient	Medical history	Ongoing at start of trial	BMI (kg/m²)
1	Gastrointestinal (gastritis), psychiatric (depression)	Gastrointestinal: unknown; depression: no	35
2	Hepatic (hepatitis C), dermatological	Yes for both	22
3	Genitourinary (urgency nocturia), psychiatric (low mood in the context of childhood difficulties, drug dependence), other (termination of pregnancy – twice)	Genitourinary: yes; psychiatric: yes; terminations of pregnancy: no	25
4	Musculoskeletal (sciatica), psychiatric (depression)	Both ongoing	39
5	Respiratory (childhood asthma), psychiatric (depression)	No for both	24
6	Musculoskeletal (osteoporosis), psychiatric (psychosis – drug induced?), dermatological (chronic abscesses on buttocks), allergies (penicillin – gastrointestinal tract upset)	Osteoporosis: yes; chronic abscesses: yes; allergies: yes; psychosis: no	24

TABLE 15 Concomitant medications of the NEAT patients

Patient	Medications	Dose	Continuing at end of study
1	Mirtazapine	15 mg	No
	Lansoprazole	30 mg	No
	Flucloxacillin	500 mg	No
	Lidocaine	8 ml × 1% (5mg/5 ml)	No
	Chlorphenamine	4 mg	No
	Loratadine	10 mg	No
	Methadone	55 mg	Yes
2	Viekirax	Two tablets	Yes
3	Mirtazapine	30 mg	Missing
4	Fluoxetine	20 mg	Not at study end
	Naproxen	500 mg	No
	Nexplanon implant	68 mg	Not at study end
	Azithromycin	1 g	No
	Metronidazole	1 g/800 mg	No
	lbuprofen gel	10% w/w tds PRN	No
6	Olanzapine	20 mg	Missing
	Lymecycline	408 mg	Missing
	Allendronic acid	280 mg once weekly	Missing
	Colecalciferol 400 IU + calcium carbonate 1.5 g	Two tablets	Missing
	Sertraline	100 mg	Missing
	Omeprazole	20 mg	Missing
	Sertraline	50 mg	Missing
	Sildenafil	100 mg PRN	Missing
	Testosterone undecanoate	1 g/4 ml per 3 months	Missing

IU, international units; w/w tds PRN, weight by weight three times a day.

Appendix 2 Urine screen results (based on urine screen log): heroin

TABLE 16 Patient 1 urine screen results (heroin)

	Sample number		
Week		2	3
1	Negative	Negative	Negative
2	Negative	Negative	Negative
3	Negative	Negative	Negative
4	Negative	Negative	Negative
5	Negative	Negative	Negative
6	Negative	Negative	Negative
7	Negative	DNA	DNA
8	DNA	Negative	Negative
9	Negative	Negative	DNA
10	DNA	DNA	Negative
11	Negative	DNA	DNA
12	Negative	Negative	Negative
Note Green shading: DNA.			

TABLE 17 Patient 2 urine screen results (heroin)

	Sample number		
Week		2	
1	Negative	DNA	Negative
2	Negative	Negative	Negative
3	Negative	Negative	Negative
4	Negative	Negative	Negative
5	Negative	DNA	Negative
6	Negative	Negative	Negative
7	Negative	Negative	Negative
8	Negative	Negative	Negative
9	Negative	Negative	Negative
10	Negative	Negative	Negative
11	Negative	Negative	Negative
12	Negative	Negative	Negative
Note			

Green shading: DNA.

	Sample	Sample			
Week		2			
1	Negative	Negative	Negative		
2	Negative	Negative	Negative		
3	Negative	Negative	DNA		
4	Negative	Negative	Negative		
5	Positive	Positive	DNA		
6	Negative	Negative	DNA		
7	DNA	Negative	DNA		
8	DNA	DNA	Positive		
9	DNA	Positive	DNA		
10	DNA	DNA	DNA		
11	DNA	Negative	DNA		
12	Positive	Positive	Positive		
Note Blue shading: positive Green shading: DNA	2.				

TABLE 18 Patient 3 urine screen results (heroin)

TABLE 19 Patient 4 urine screen results (heroin)

	Sample number	Sample number					
Week		2					
1	Negative	Negative	Negative				
2	Negative	Negative	Negative				
3	Negative	Negative	Negative				
4	Negative	Negative	DNA				
5	Negative	Negative	Negative				
6	Negative	Negative	Negative				
7	Negative	Positive	Negative				
8	Negative	Negative	Negative				
9	Negative	Negative	Negative				
10	Negative	Negative	Negative				
11	Negative	DNA	DNA				
12	Negative	Negative	DNA				
Note Blue shading: positive. Green shading: DNA							

	Sample		
Week		2	
1	Negative	Negative	Negative
2	Negative	Positive	Negative
3	DNA	Positive	Negative
4	Negative	Negative	DNA
5	Negative	DNA	Negative
6	DNA	Negative	DNA
7	Negative	DNA	DNA
8	Negative	DNA	DNA
9	DNA	Negative	DNA
10	DNA	DNA	DNA
11	Negative	Negative	Negative
12	Negative	Negative	Negative
Note Blue shading: positive Green shading: DNA.			

TABLE 20 Patient 5 urine screen results (heroin)

TABLE 21 Patient 6 urine screen results (heroin)

	Sample number					
Week		2	3			
1	Positive	Negative	Negative			
2	Negative	Negative	Negative			
3	Negative	Negative	Negative			
4	Negative	Negative	Negative			
5	Negative	Negative	Negative			
6	Negative	Negative	Negative			
7	Negative	Negative	Negative			
8	Negative	Negative	Negative			
9	Positive	DNA	Positive			
10	Negative	Negative	Positive			
11	Negative	Negative	Negative			
12	Negative	Positive	Positive			
Note Blue shading: positive. Green shading: DNA.						

Appendix 3 Urine screen results (based on urine screen log): other substances

Patient 1

Patient 1 had positive urine samples for other substances only in follow-up (after treatment period):

- At week 16, patient 1 was positive for benzodiazepine.
- At week 24, patient 1 was positive for heroin, cocaine and methadone.
- At week 36, patient 1 was positive for methadone.

Patient 2

No positive urine samples for other substances.

Patient 3

- Patient 3 had a positive urine sample for cocaine at the week-5 (sample 1) visit, week-8 (sample 3) visit and week-9 (sample 2) visit.
- They had a positive methadone urine sample at week 12, samples 2 and 3.
- At week 16, patient 3 was positive for heroin, cocaine, benzodiazepine and methadone.
- At week 24, patient 3 was positive for heroin, cocaine and benzodiazepine.

Patient 4

No positive urine samples for other substances.

Patient 5

Patient 5 had positive cocaine samples at the following visits:

- week 1, sample 3
- week 2, sample 1
- week 2, sample 2
- week 2, sample 3
- week 3, sample 2
- week 3, sample 3
- week 4, sample 1
- week 4, sample 2
- week 5, sample 1
- week 5, sample 3
- week 6, sample 2
- week 7, sample 1
- week 8, sample 1
- week 9, sample 2
- week 11, sample 1.

They were also positive for amphetamines at the week 5 (sample 3) visit.

Patient 5 was positive for cocaine at the week 16 visit; there were no data available for the week 24 and week 36 visits.

Patient 6

Patient 6 had positive samples for cocaine at the following visits:

- week 1, sample 1 •
- week 1, sample 2
- week 1, sample 3
- week 2, sample 2 •
- week 3, sample 1
- week 4, sample 1
- week 4, sample 2
- week 6, sample 1
- week 6, sample 2
- week 8, sample 2
- week 9, sample 1
- week 9, sample 3
- week 10, sample 1
- week 10, sample 2 week 10, sample 3
- week 11, sample 3
- week 12, sample 1
- week 12, sample 2
- week 12, sample 3.

Patient 6 also had a positive sample for cocaine at week 16; there were no data available for weeks 24 and 36.

Appendix 4 Self-report of other substance use for weeks 1–12 (based on 'substance use for last 7 days form')

TABLE 22 Self-reported other substance use

Week	Patient							
(days used)	1	2	3	4	5	6		
1	None	None	None	None	Cocaine day 6	Cocaine day 4		
2	None	None	None	None	Cocaine days 2 and 4; amphetamines day 7	Cocaine day 3		
3	None	None	None	None	Other opioids day 3; cocaine days 4 and 5	Cocaine day 3		
4	None	None	None	None	Missing	Cocaine day 3		
5	None	None	Amphetamines day 6	None	Cocaine days 4 and 5; amphetamines day 5	None		
6	None	None	Missing	None	Cocaine days 4 and 6; amphetamines day 3	Cocaine day 3		
7	None	None	Missing	None	Cocaine day 4; benzodiazepine day 5	None		
8	None	None	Other opioids days 4–7; cocaine days 4–7	None	Missing	Cocaine day 3		
9	None	None	Cocaine day 7	None	Cocaine day 6	Cocaine day 6		
10	None	None	Missing	None	Cocaine days 5 and 7	Cocaine days 3 and 7		
11	None	None	Missing	None	None	None		
12	None	None	Other opioids days 5 and 6	None	None	Cocaine days 3 and 7		

Notes

Week 16: patient 1 used cocaine on day 1, used benzodiazepine on day 7; patient 3 used cocaine on days 2, 3 and 4; patient 5 used other opioids on days 2 and 3 and used cocaine on day 3; patient 6 used cocaine on day 3. Week 24: patient 1 used cocaine on days 1, 2 and 6; patient 3 used other opioids on days 3, 4 and 5.

Appendix 5 Oral dosing record

Week	Patient					
dose (mg)		2		4	5	6
1	350	350	350	350	350	350
2	350	350	350	350	350	350
3	350	350	350	350	200 (missed 3 doses)	350
4	350	350	350	350	250 (missed 2 doses)	350
5	350 supervised	350 takeaway	250 (missed 2 doses) supervised	350 takeaway	350 takeaway	350 takeaway
6	350 supervised	350 takeaway	150 (missed 4 doses) takeaway	350 takeaway	250 (missed 2 doses) takeaway	350 takeaway
7	350 takeaway	350 takeaway	0 (missed all) takeaway	350 takeaway	350 takeaway	350 takeaway
8	350 takeaway	350 takeaway	0 (missed all) DNA	350 takeaway	350 takeaway	350 takeaway
9	250 (missed 2 doses) takeaway	350 takeaway	0 (missed all) DNA	350 takeaway	350 takeaway	350 takeaway
10	0 (missed all) takeaway	350 takeaway	0 (missed all) DNA	350 takeaway	0 (missed all) takeaway	350 takeaway
11	0 (missed all) DNA	350 takeaway	0 (missed all) DNA	350 takeaway	350 takeaway	350 takeaway
12	0 (missed all) DNA	350 takeaway	0 (missed all) DNA	350 takeaway	350 takeaway	350 takeaway

TABLE 23 Oral dosage record (complete compliance dose is 350 mg)

Appendix 6 Adverse events

TABLE 24 Adverse events

Patient	AE	Ongoing	Intensity	Related to oral study drug?	Related to implant?	Is this a SAE?
1 (double placebo)	Lower back pain	No	Mild	Remote	Remote	No
	Redness and swelling at implant site	No	Mild	None	Definite	No
	Pain at implant site	No	Mild	None	Definite	No
	Pus at implant site	No	Mild	None	Definite	No
	Pruritus	No	Mild	Possible	Possible	No
	Raised potassium	No	Mild	Remote	Remote	No
	Raised urea	Yes	Mild	Remote	Remote	No
	Acute deterioration in renal function	No	Moderate	Possible	Possible	No
	Heroin overdose	No	Severe	None	None	Yes
2 (active implant, oral placebo)	Intermittent burning at site of implant	No	Mild	None	Possible	No
	Nausea/loss of appetite	Yes	Mild	Possible	Possible	No
	Implant remains unchanged	Yes	Moderate	None	Probable	No
	Diarrhoea	Yes	Moderate	Remote	Remote	No
	Retching	Yes	Mild	Remote	Remote	No
	Intermittent burning/ pain around implant site	No	Mild	None	Possible	No
4 (placebo implant, active oral)	Pregnancy	No	NA	None	None	Yes
5 (active implant,	Cold	No	Mild	None	None	No
oral placebo)	Swelling at implant site	Yes	Mild	None	Possible	No
	Alapecia	Yes	Mild	None	None	No
NA, not applicable.						

EME HS&DR HTA PGfAR PHR

Part of the NIHR Journals Library www.journalslibrary.nihr.ac.uk

This report presents independent research funded by the National Institute for Health Research (NIHR). The views expressed are those of the author(s) and not necessarily those of the NHS, the NIHR or the Department of Health and Social Care

Published by the NIHR Journals Library